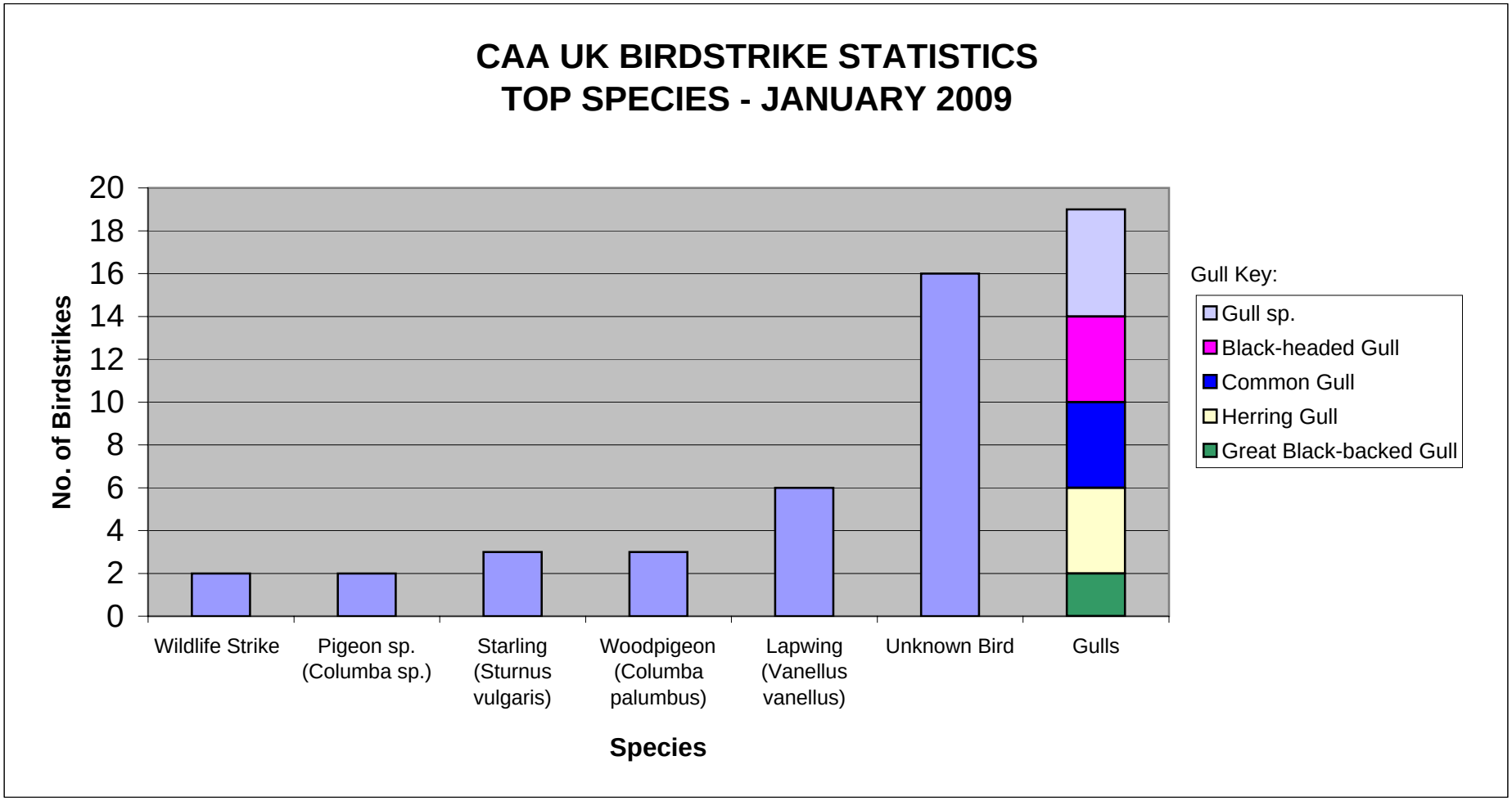

These statistics are compiled from birdstrike data reported to the CAA and do not necessarily represent the total number of birdstrike events in the UK during the given period.
The CAA disclaims all responsibility for any interpretation which might be made by others in receipt of this data.

© Civil Aviation Authority 2009
All rights reserved. Copies of this publication may be reproduced for personal use, or for use within a company or organisation, but may not otherwise be reproduced for publication.
To use or reference CAA publications for any other purpose, for example within training material for students, please contact the CAA at the address below for formal agreement.
Aerodrome Standards
Safety Regulation Group
Civil Aviation Authority
Aviation House
Gatwick Airport South
West Sussex
RH6 0YR
enquiries: birdstrikes@caa.co.uk

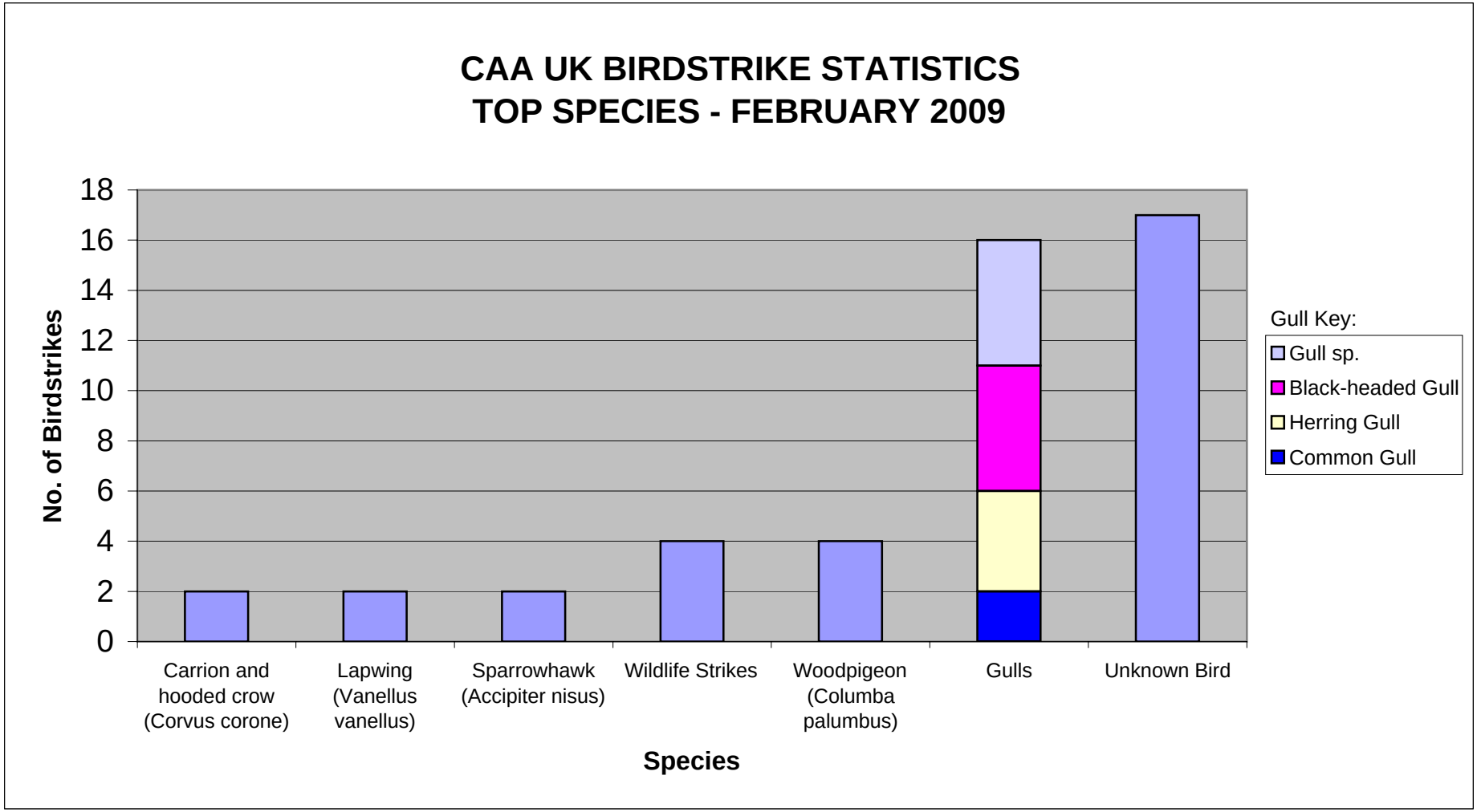

These statistics are compiled from birdstrike data reported to the CAA and do not necessarily represent the total number of birdstrike events in the UK during the given period.
The CAA disclaims all responsibility for any interpretation which might be made by others in receipt of this data.

© Civil Aviation Authority 2009
All rights reserved. Copies of this publication may be reproduced for personal use, or for use within a company or organisation, but may not otherwise be reproduced for publication.
To use or reference CAA publications for any other purpose, for example within training material for students, please contact the CAA at the address below for formal agreement.
Aerodrome Standards
Safety Regulation Group
Civil Aviation Authority
Aviation House
Gatwick Airport South
West Sussex
RH6 0YR
enquiries: birdstrikes@caa.co.uk

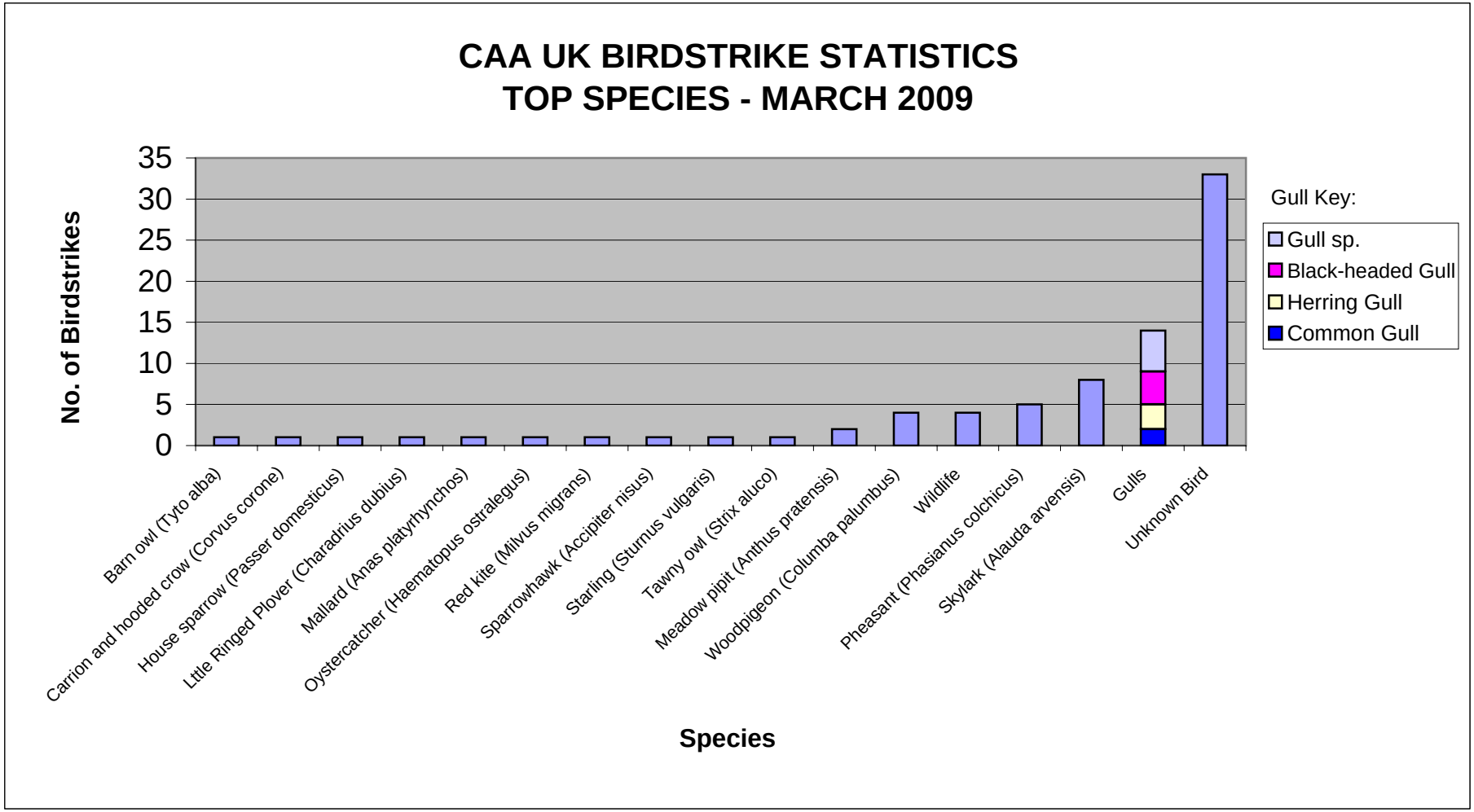

These statistics are compiled from birdstrike data reported to the CAA and do not necessarily represent the total number of birdstrike events in the UK during the given period. The CAA disclaims all responsibility for any interpretation which might be made by others in receipt of this data.

© Civil Aviation Authority 2009
All rights reserved. Copies of this publication may be reproduced for personal use, or for use within a company or organisation, but may not otherwise be reproduced for publication. To use or reference CAA publications for any other purpose, for example within training material for students, please contact the CAA at the address below for formal agreement.

Aerodrome Standards
Safety Regulation Group
Civil Aviation Authority
Aviation House
Gatwick Airport South
West Sussex
RH6 0YR
enquiries: birdstrikes@caa.co.uk

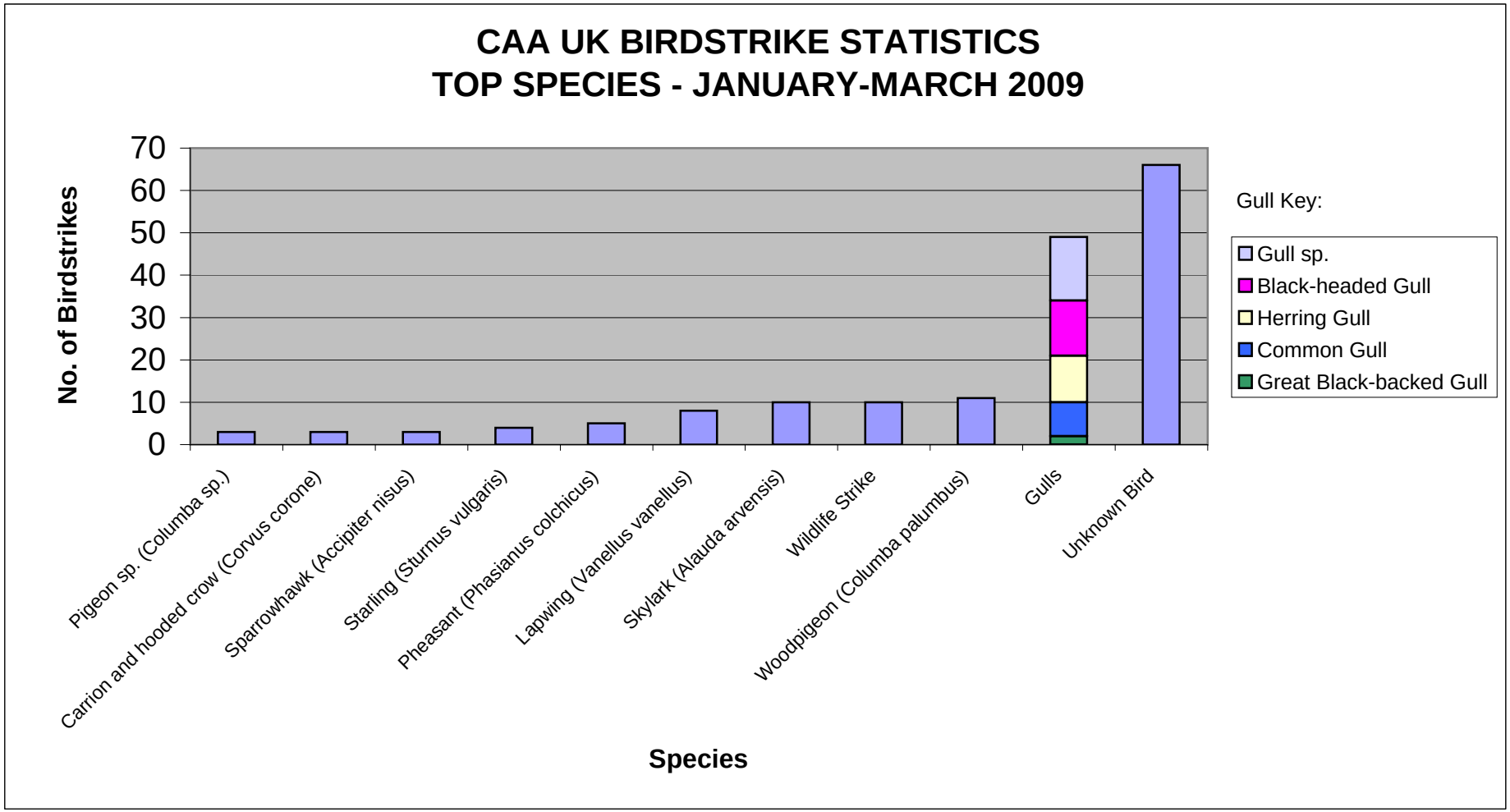

These statistics are compiled from birdstrike data reported to the CAA and do not necessarily represent the total number of birdstrike events in the UK during the given period.
The CAA disclaims all responsibility for any interpretation which might be made by others in receipt of this data.

© Civil Aviation Authority 2009
All rights reserved. Copies of this publication may be reproduced for personal use, or for use within a company or organisation, but may not otherwise be reproduced for publication.
To use or reference CAA publications for any other purpose, for example within training material for students, please contact the CAA at the address below for formal agreement.

Aerodrome Standards
Safety Regulation Group
Civil Aviation Authority
Aviation House
Gatwick Airport South
West Sussex
RH6 0YR
enquiries: birdstrikes@caa.co.uk

CAA UK BIRDSTRIKE STATISTICS
TOP SPECIES - APRIL 2009

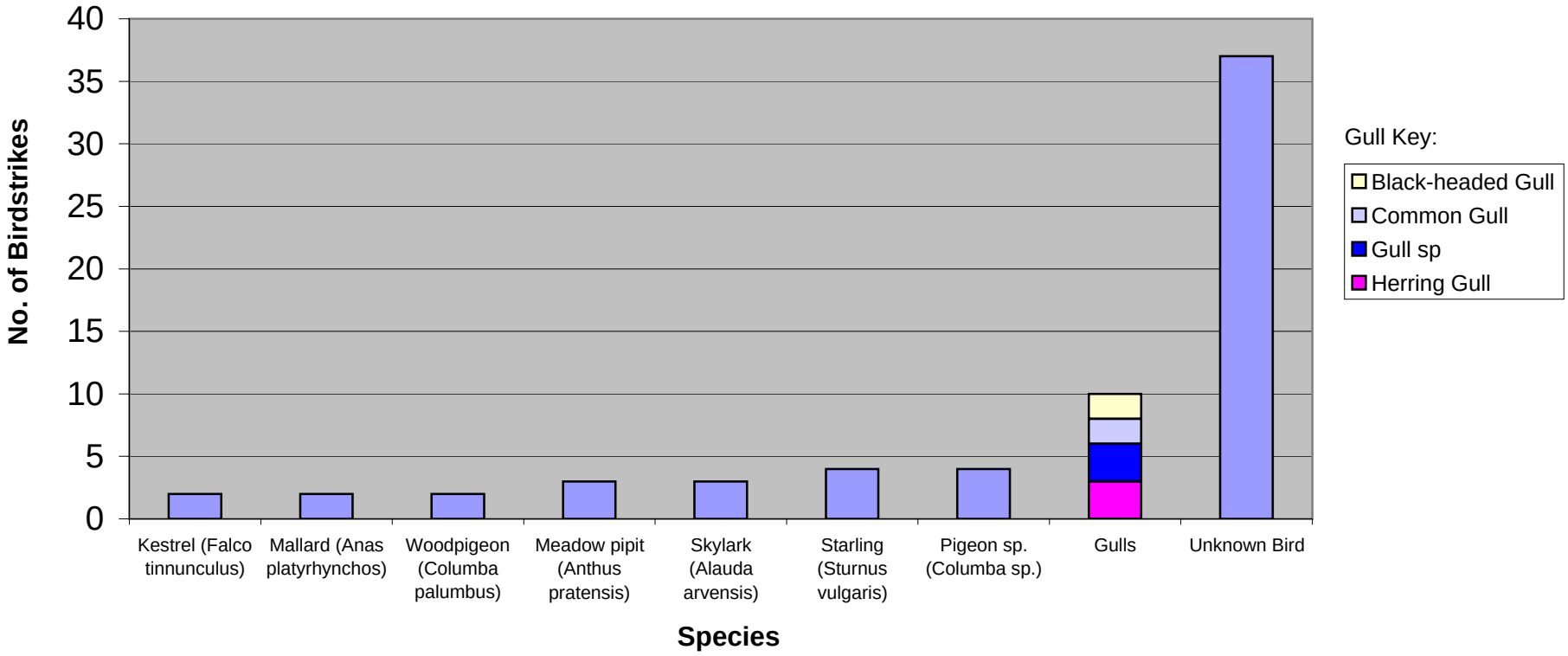

These statistics are compiled from birdstrike data reported to the CAA and do not necessarily represent the total number of birdstrike events in the UK during the given period.
The CAA disclaims all responsibility for any interpretation which might be made by others in receipt of this data.

© Civil Aviation Authority 2009
All rights reserved. Copies of this publication may be reproduced for personal use, or for use within a company or organisation, but may not otherwise be reproduced for publication.
To use or reference CAA publications for any other purpose, for example within training material for students, please contact the CAA at the address below for formal agreement.

Aerodrome Standards
Safety Regulation Group
Civil Aviation Authority
Aviation House
Gatwick Airport South
West Sussex
RH6 0YR
enquiries: birdstrikes@caa.co.uk

CAA UK BIRDSTRIKE STATISTICS
TOP SPECIES - MAY 2009

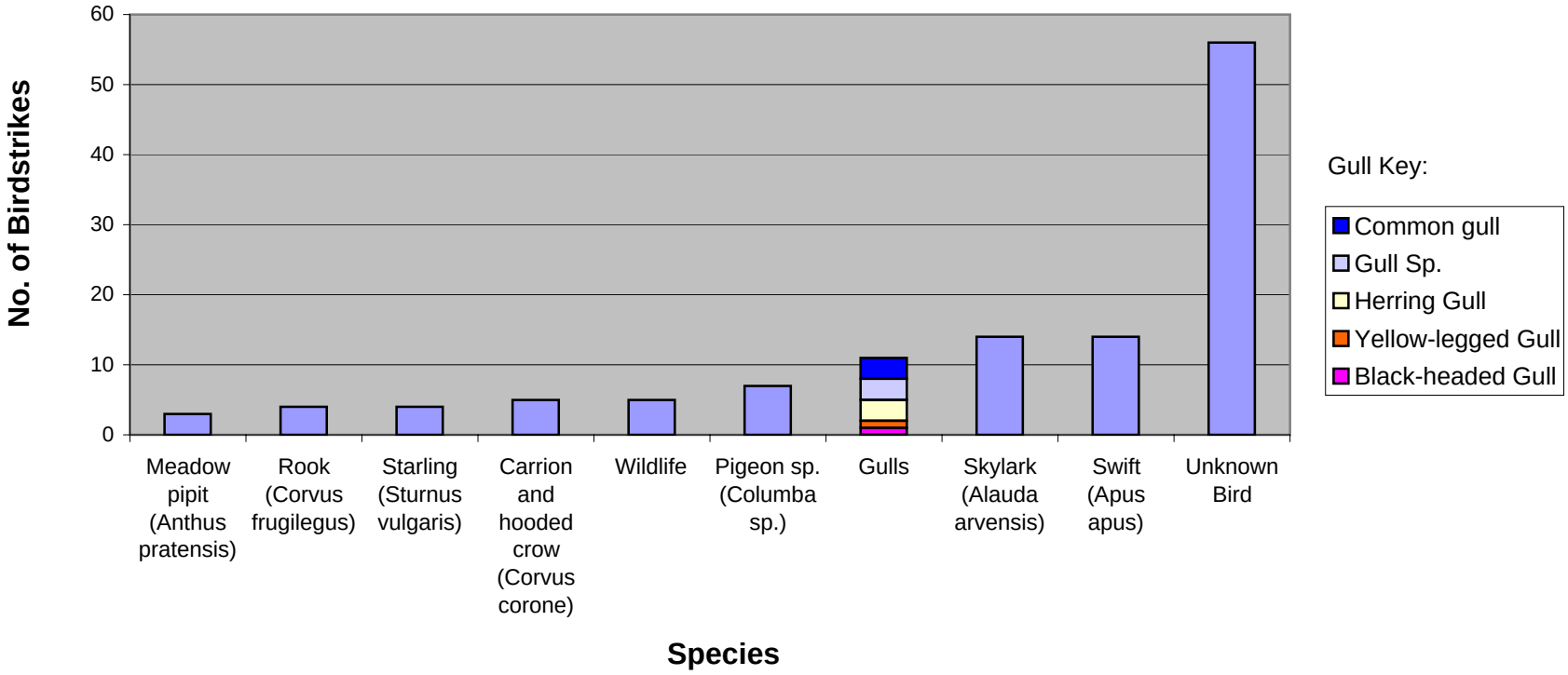

These statistics are compiled from birdstrike data reported to the CAA and do not necessarily represent the total number of birdstrike events in the UK during the given period.
The CAA disclaims all responsibility for any interpretation which might be made by others in receipt of this data.

© Civil Aviation Authority 2009
All rights reserved. Copies of this publication may be reproduced for personal use, or for use within a company or organisation, but may not otherwise be reproduced for publication.
To use or reference CAA publications for any other purpose, for example within training material for students, please contact the CAA at the address below for formal agreement.

Aerodrome Standards
Safety Regulation Group
Civil Aviation Authority
Aviation House
Gatwick Airport South
West Sussex
RH6 0YR
enquiries: birdstrikes@caa.co.uk

CAA UK BIRDSTRIKE STATISTICS
TOP SPECIES - JUNE 2009

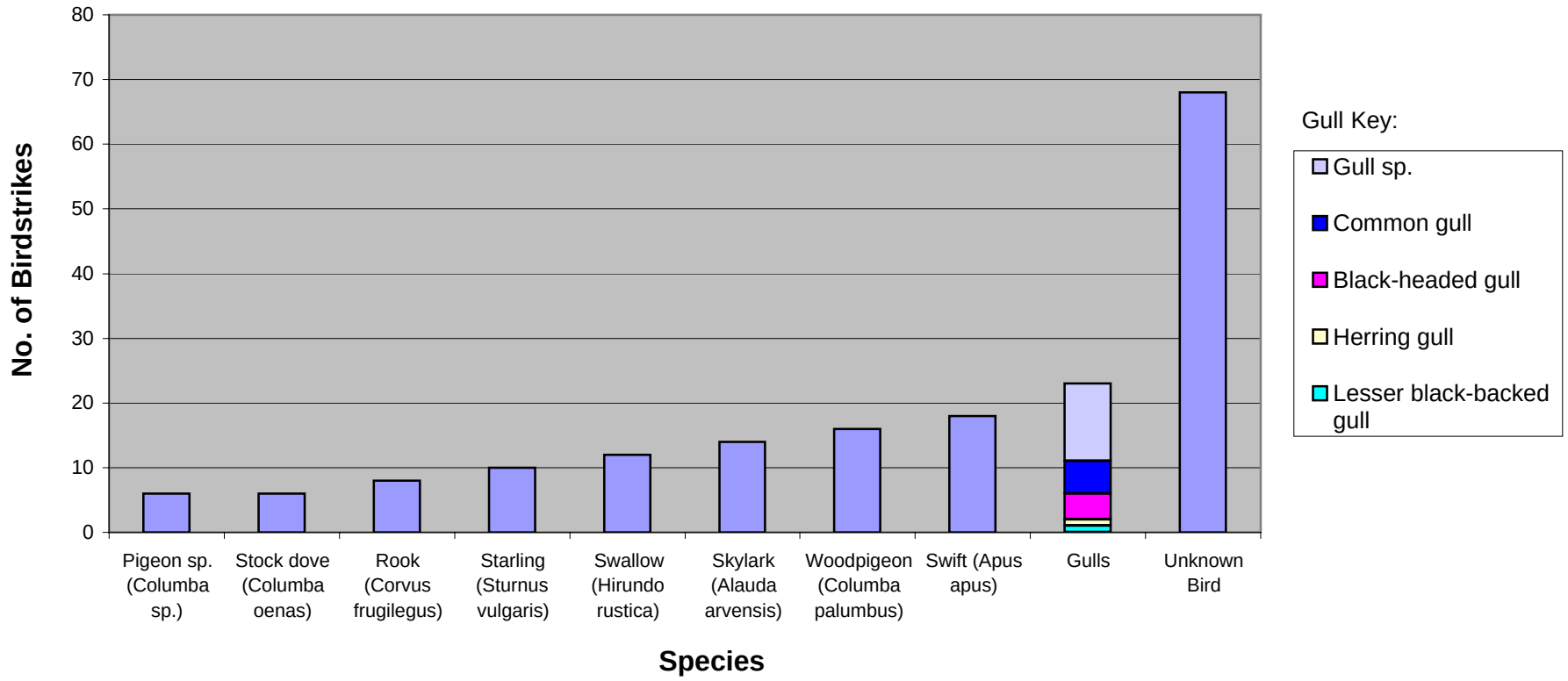

These statistics are compiled from birdstrike data reported to the CAA and do not necessarily represent the total number of birdstrike events in the UK during the given period.
The CAA disclaims all responsibility for any interpretation which might be made by others in receipt of this data.

© Civil Aviation Authority 2009
All rights reserved. Copies of this publication may be reproduced for personal use, or for use within a company or organisation, but may not otherwise be reproduced for publication.
To use or reference CAA publications for any other purpose, for example within training material for students, please contact the CAA at the address below for formal agreement.

Aerodrome Standards
Safety Regulation Group
Civil Aviation Authority
Aviation House
Gatwick Airport South
West Sussex
RH6 0YR
enquiries: birdstrikes@caa.co.uk

CAA UK BIRDSTRIKE STATISTICS
TOP SPECIES - APRIL-JUNE 2009

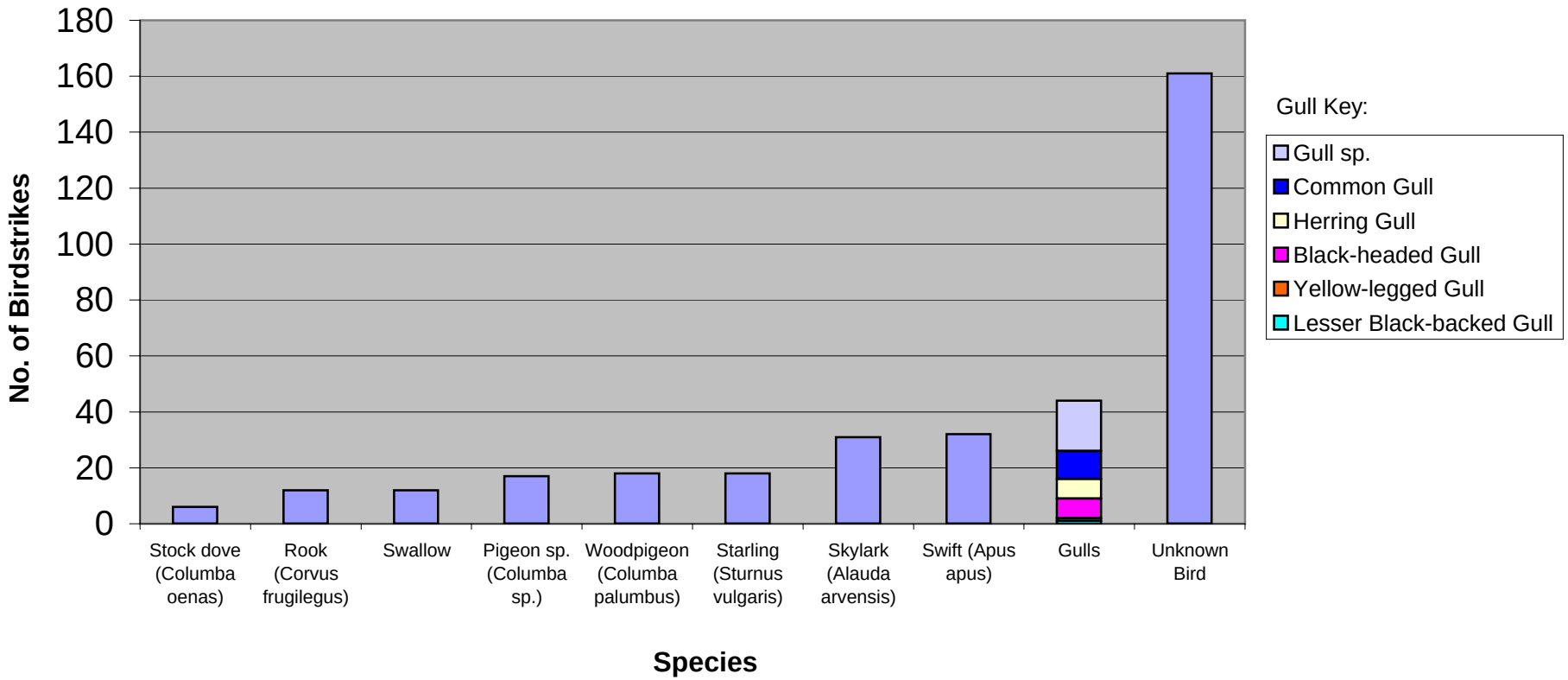

These statistics are compiled from birdstrike data reported to the CAA and do not necessarily represent the total number of birdstrike events in the UK during the given period.
The CAA disclaims all responsibility for any interpretation which might be made by others in receipt of this data.

© Civil Aviation Authority 2009
All rights reserved. Copies of this publication may be reproduced for personal use, or for use within a company or organisation, but may not otherwise be reproduced for publication.
To use or reference CAA publications for any other purpose, for example within training material for students, please contact the CAA at the address below for formal agreement.
Aerodrome Standards
Safety Regulation Group
Civil Aviation Authority
Aviation House
Gatwick Airport South
West Sussex
RH6 0YR
enquiries: birdstrikes@caa.co.uk

CAA UK BIRDSTRIKE STATISTICS
TOP SPECIES - JULY 2009

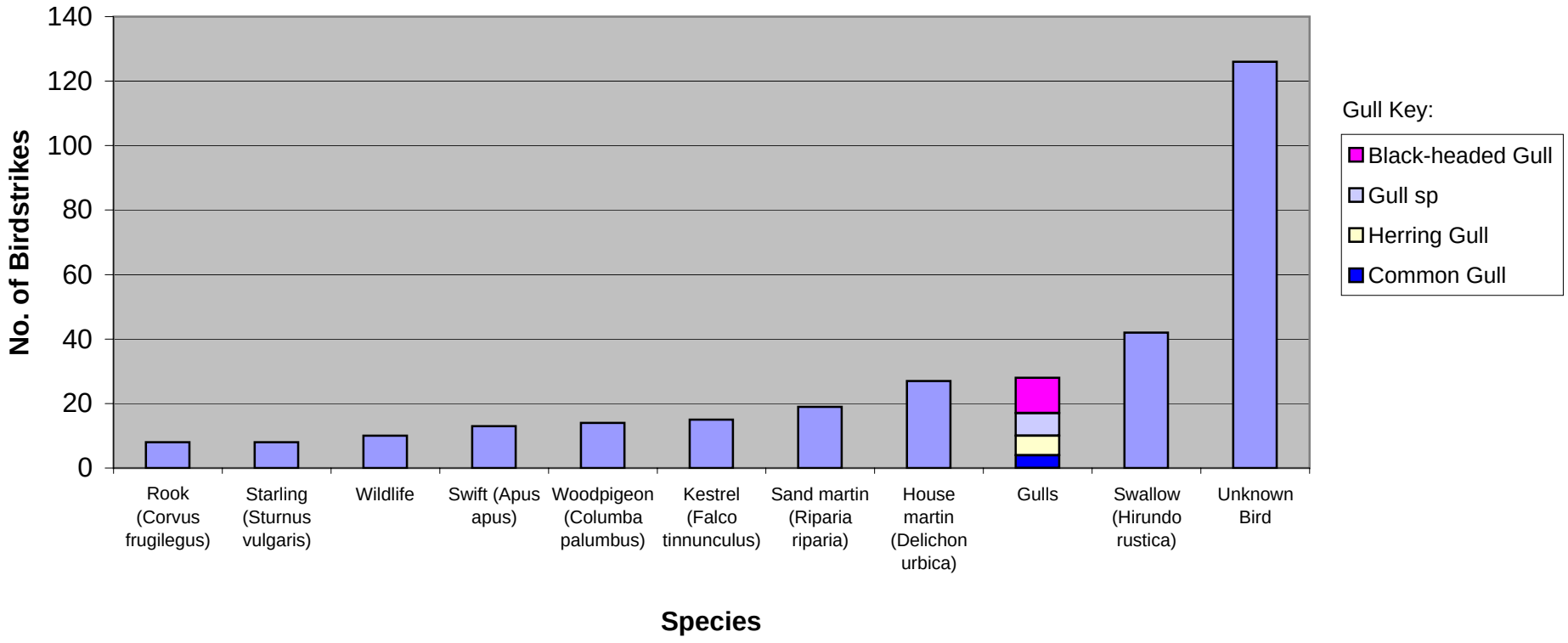

These statistics are compiled from birdstrike data reported to the CAA and do not necessarily represent the total number of birdstrike events in the UK during the given period.
The CAA disclaims all responsibility for any interpretation which might be made by others in receipt of this data.

© Civil Aviation Authority 2009
All rights reserved. Copies of this publication may be reproduced for personal use, or for use within a company or organisation, but may not otherwise be reproduced for publication.
To use or reference CAA publications for any other purpose, for example within training material for students, please contact the CAA at the address below for formal agreement.

Aerodrome Standards
Safety Regulation Group
Civil Aviation Authority
Aviation House
Gatwick Airport South
West Sussex
RH6 0YR
enquiries: birdstrikes@caa.co.uk

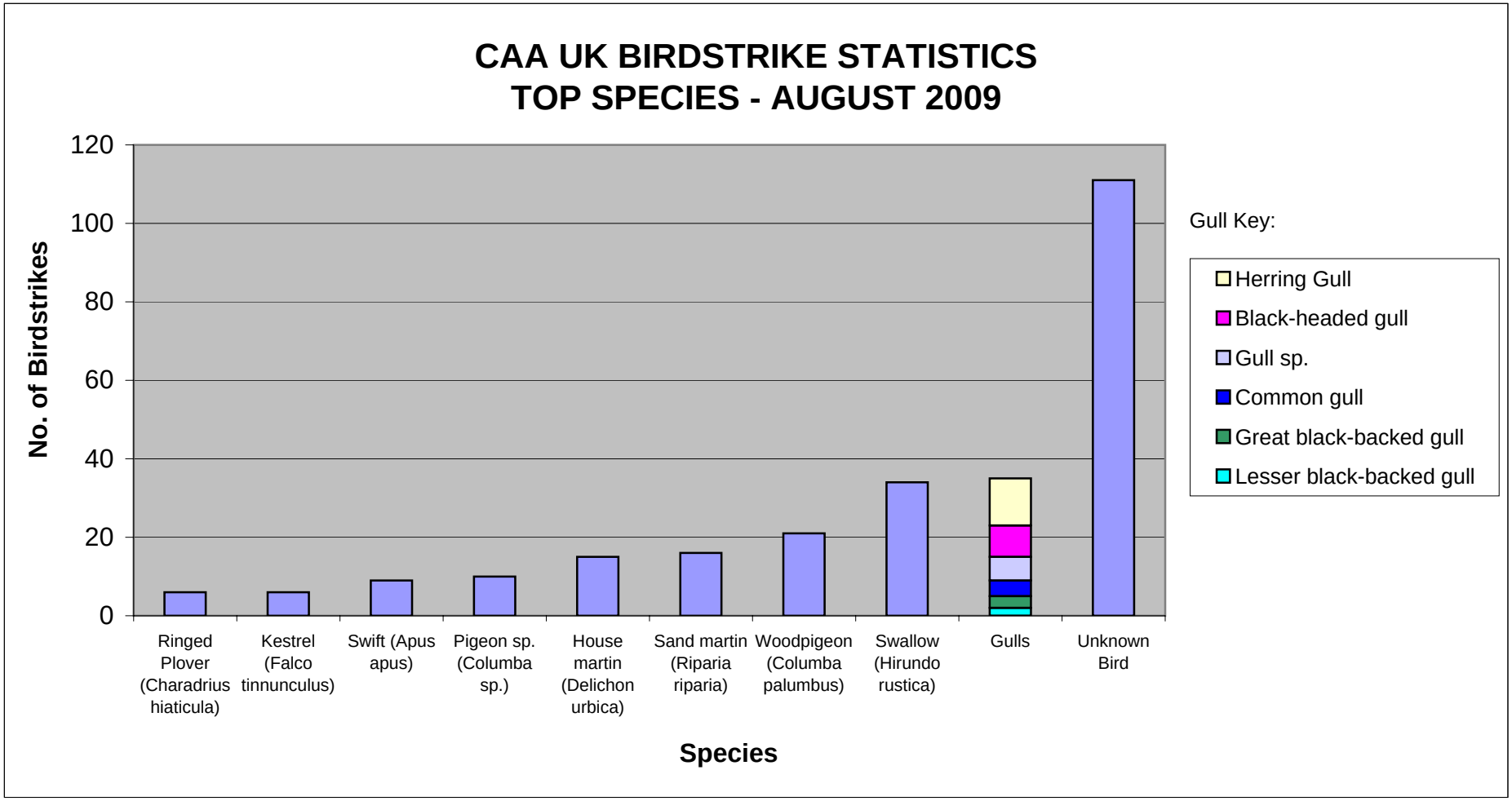

These statistics are compiled from birdstrike data reported to the CAA and do not necessarily represent the total number of birdstrike events in the UK during the given period.
The CAA disclaims all responsibility for any interpretation which might be made by others in receipt of this data.

© Civil Aviation Authority 2009
All rights reserved. Copies of this publication may be reproduced for personal use, or for use within a company or organisation, but may not otherwise be reproduced for publication.
To use or reference CAA publications for any other purpose, for example within training material for students, please contact the CAA at the address below for formal agreement.

Aerodrome Standards
Safety Regulation Group
Civil Aviation Authority
Aviation House
Gatwick Airport South
West Sussex
RH6 0YR
enquiries: birdstrikes@caa.co.uk

CAA UK BIRDSTRIKE STATISTICS
TOP SPECIES - SEPTEMBER 2009

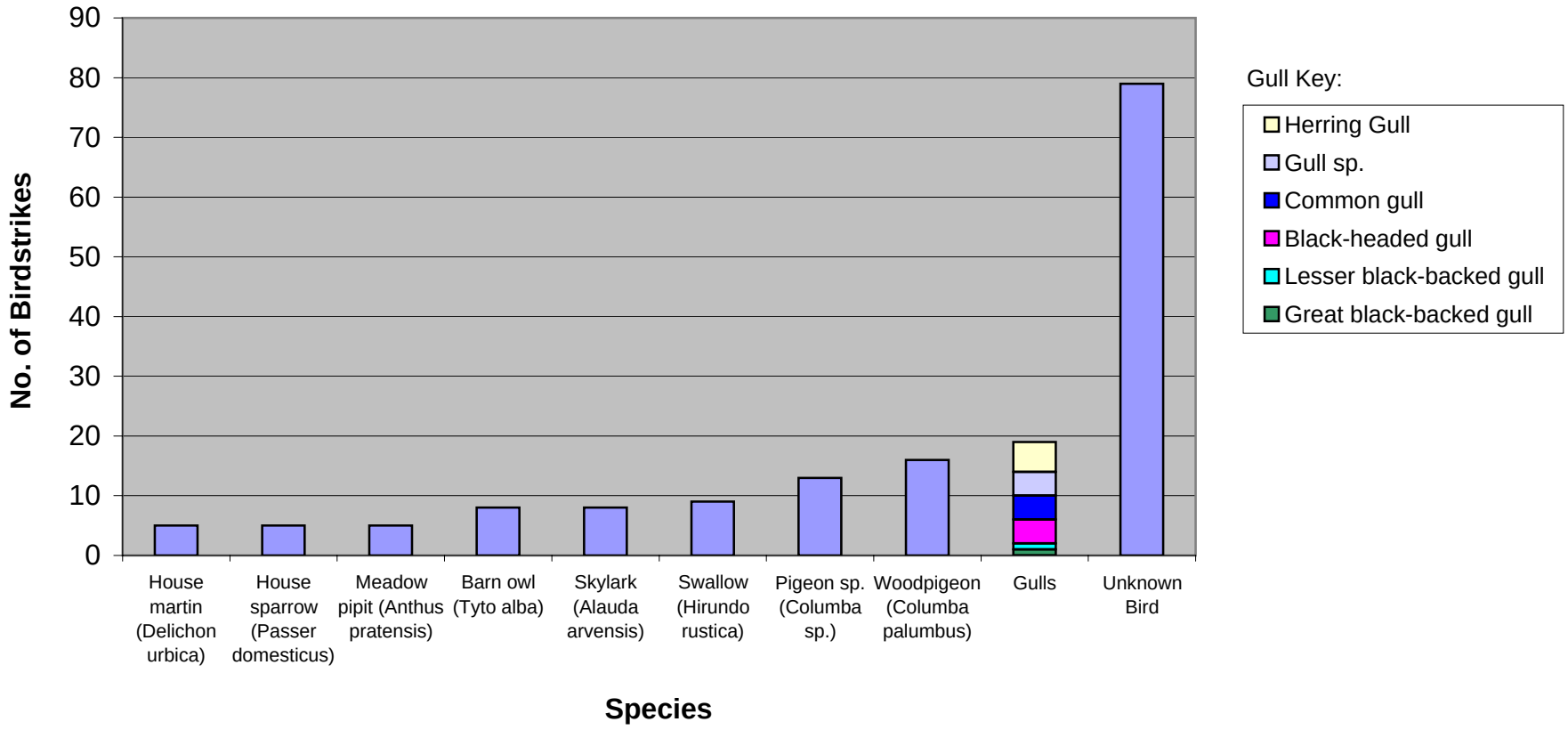

These statistics are compiled from birdstrike data reported to the CAA and do not necessarily represent the total number of birdstrike events in the UK during the given period.
The CAA disclaims all responsibility for any interpretation which might be made by others in receipt of this data.

© Civil Aviation Authority 2009
All rights reserved. Copies of this publication may be reproduced for personal use, or for use within a company or organisation, but may not otherwise be reproduced for publication.
To use or reference CAA publications for any other purpose, for example within training material for students, please contact the CAA at the address below for formal agreement.

Aerodrome Standards
Safety Regulation Group
Civil Aviation Authority
Aviation House
Gatwick Airport South
West Sussex
RH6 0YR
enquiries: birdstrikes@caa.co.uk

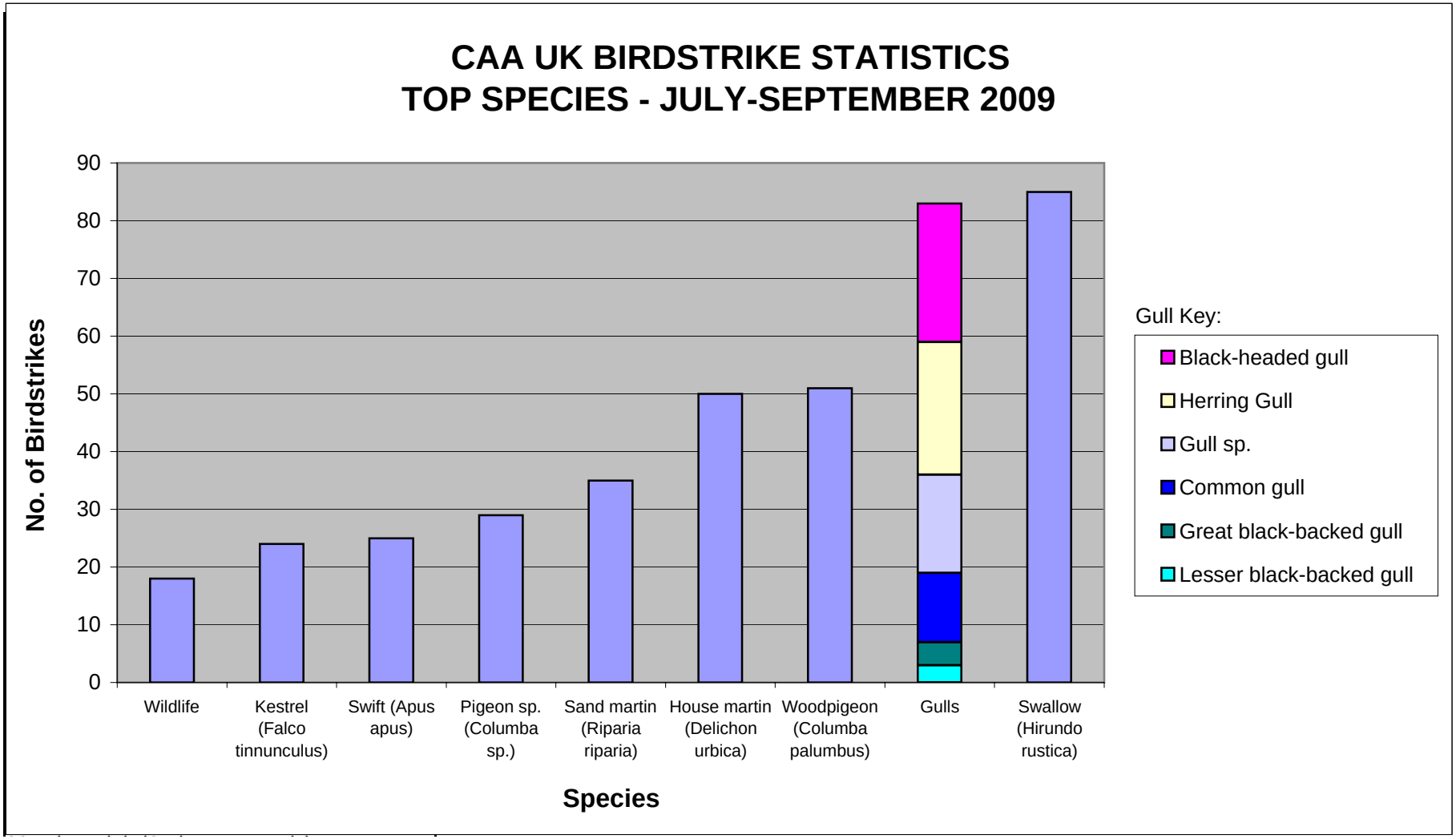

These statistics are compiled from birdstrike data reported to the CAA and do not necessarily represent the total number of birdstrike events in the UK during the given period.
The CAA disclaims all responsibility for any interpretation which might be made by others in receipt of this data.

© Civil Aviation Authority 2009
All rights reserved. Copies of this publication may be reproduced for personal use, or for use within a company or organisation, but may not otherwise be reproduced for publication.
To use or reference CAA publications for any other purpose, for example within training material for students, please contact the CAA at the address below for formal agreement.
Aerodrome Standards
Safety Regulation Group
Civil Aviation Authority
Aviation House
Gatwick Airport South
West Sussex
RH6 0YR
enquiries: birdstrikes@caa.co.uk

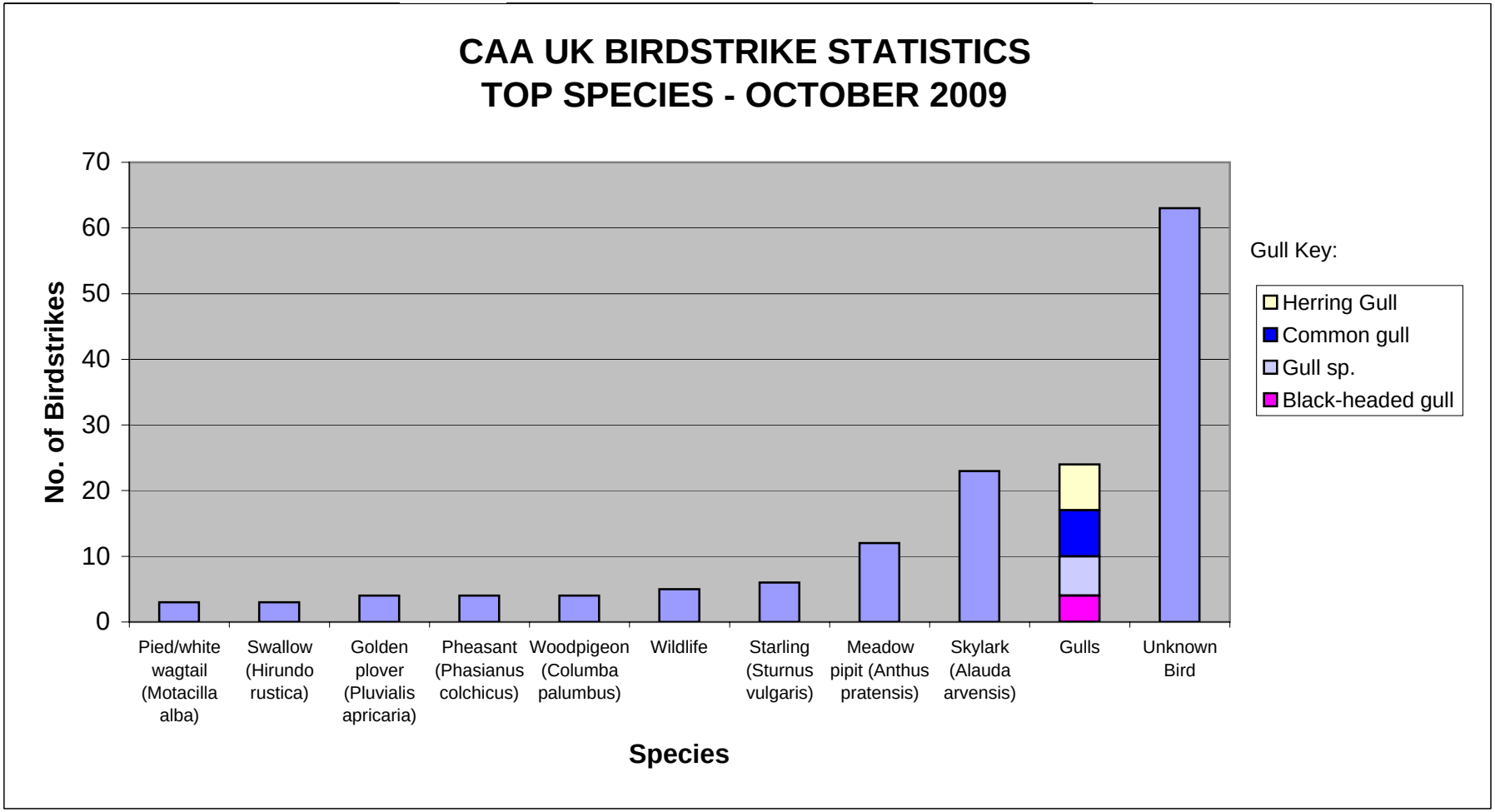

These statistics are compiled from birdstrike data reported to the CAA and do not necessarily represent the total number of birdstrike events in the UK during the given period.
The CAA disclaims all responsibility for any interpretation which might be made by others in receipt of this data.

© Civil Aviation Authority 2009
All rights reserved. Copies of this publication may be reproduced for personal use, or for use within a company or organisation, but may not otherwise be reproduced for publication.
To use or reference CAA publications for any other purpose, for example within training material for students, please contact the CAA at the address below for formal agreement.

Aerodrome Standards
Safety Regulation Group
Civil Aviation Authority
Aviation House
Gatwick Airport South
West Sussex
RH6 0YR
enquiries: birdstrikes@caa.co.uk

CAA UK BIRDSTRIKE STATISTICS
TOP SPECIES - NOVEMBER 2009

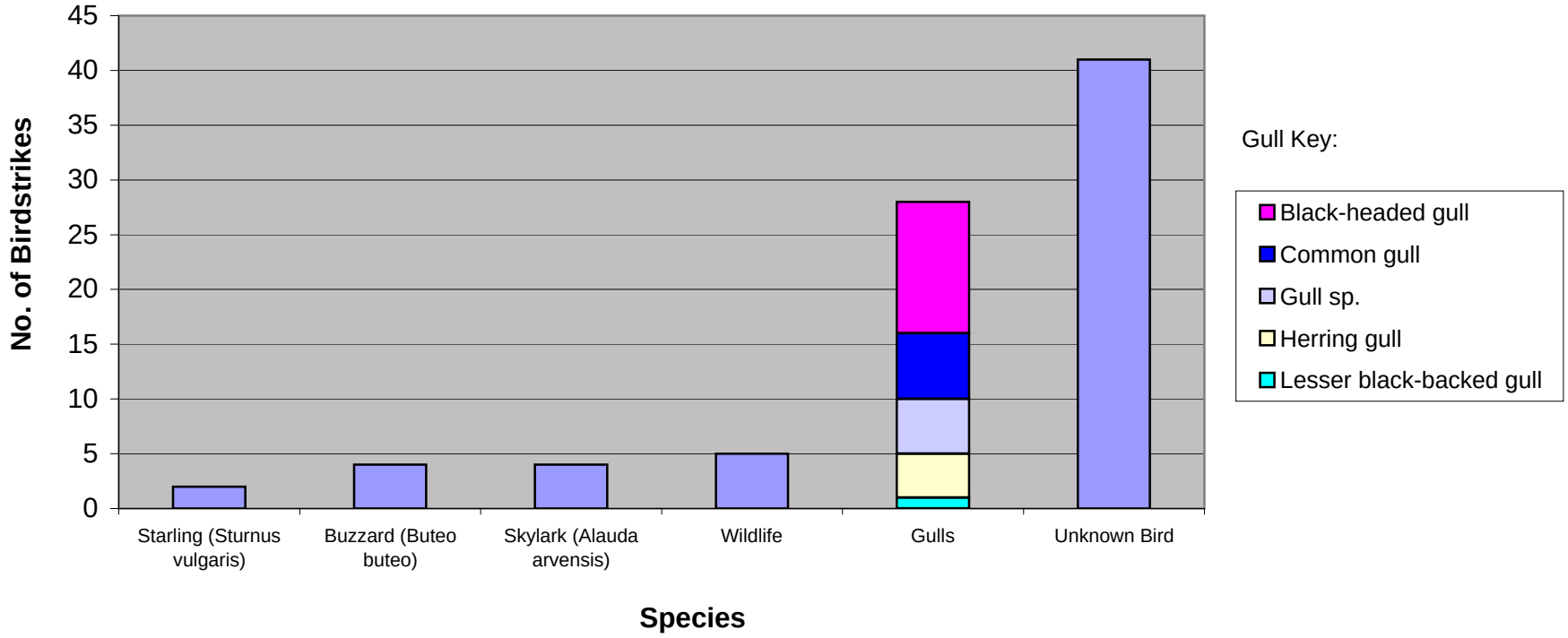

These statistics are compiled from birdstrike data reported to the CAA and do not necessarily represent the total number of birdstrike events in the UK during the given period.
The CAA disclaims all responsibility for any interpretation which might be made by others in receipt of this data.

© Civil Aviation Authority 2009
All rights reserved. Copies of this publication may be reproduced for personal use, or for use within a company or organisation, but may not otherwise be reproduced for publication.
To use or reference CAA publications for any other purpose, for example within training material for students, please contact the CAA at the address below for formal agreement.

Aerodrome Standards
Safety Regulation Group
Civil Aviation Authority
Aviation House
Gatwick Airport South
West Sussex
RH6 0YR
enquiries: birdstrikes@caa.co.uk

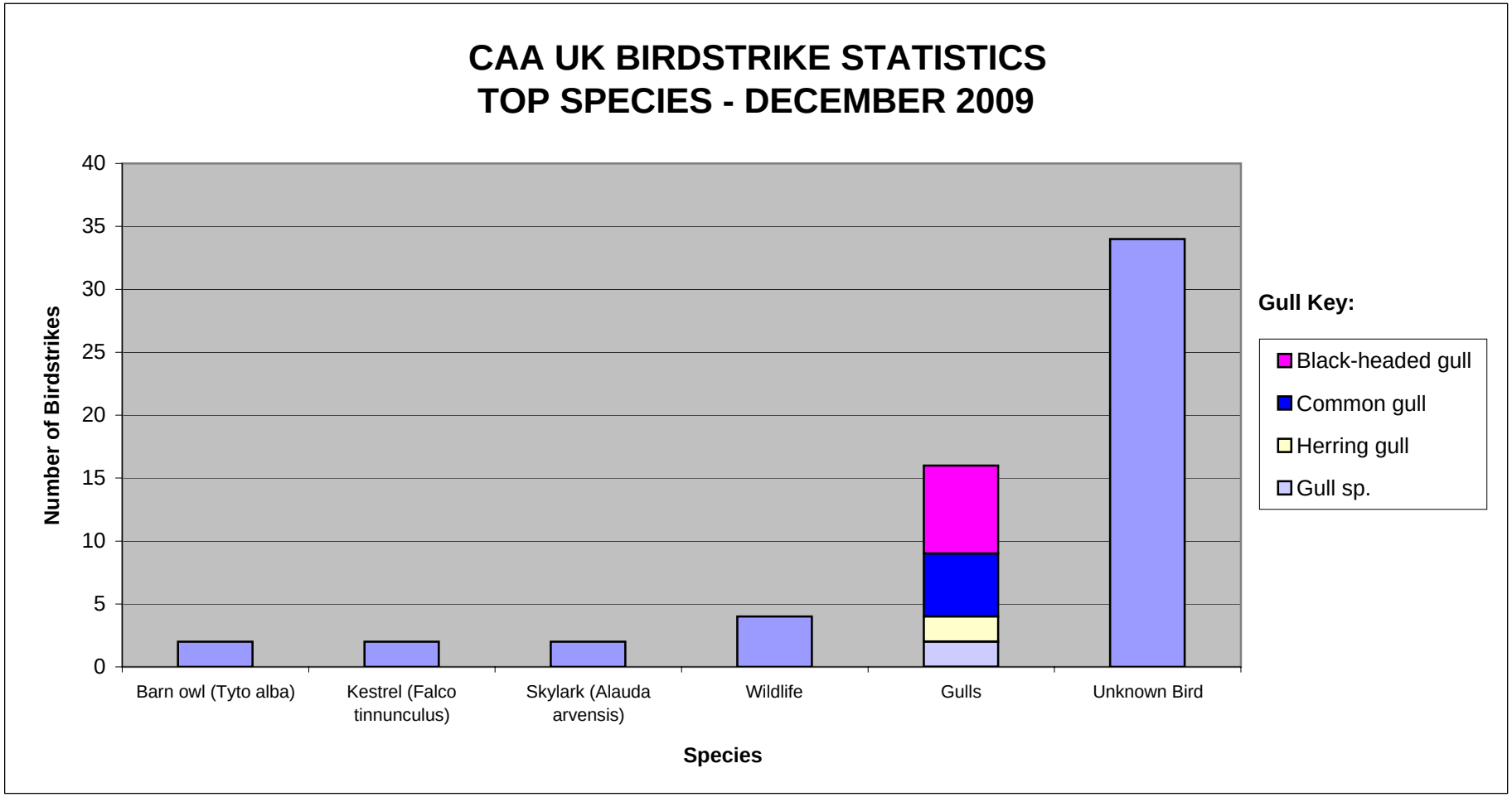

These statistics are compiled from birdstrike data reported to the CAA and do not necessarily represent the total number of birdstrike events in the UK during the given period.
The CAA disclaims all responsibility for any interpretation which might be made by others in receipt of this data.

© Civil Aviation Authority 2009
All rights reserved. Copies of this publication may be reproduced for personal use, or for use within a company or organisation, but may not otherwise be reproduced for publication.
To use or reference CAA publications for any other purpose, for example within training material for students, please contact the CAA at the address below for formal agreement.

Aerodrome Standards
Safety Regulation Group
Civil Aviation Authority
Aviation House
Gatwick Airport South
West Sussex
RH6 0YR
enquiries: birdstrikes@caa.co.uk

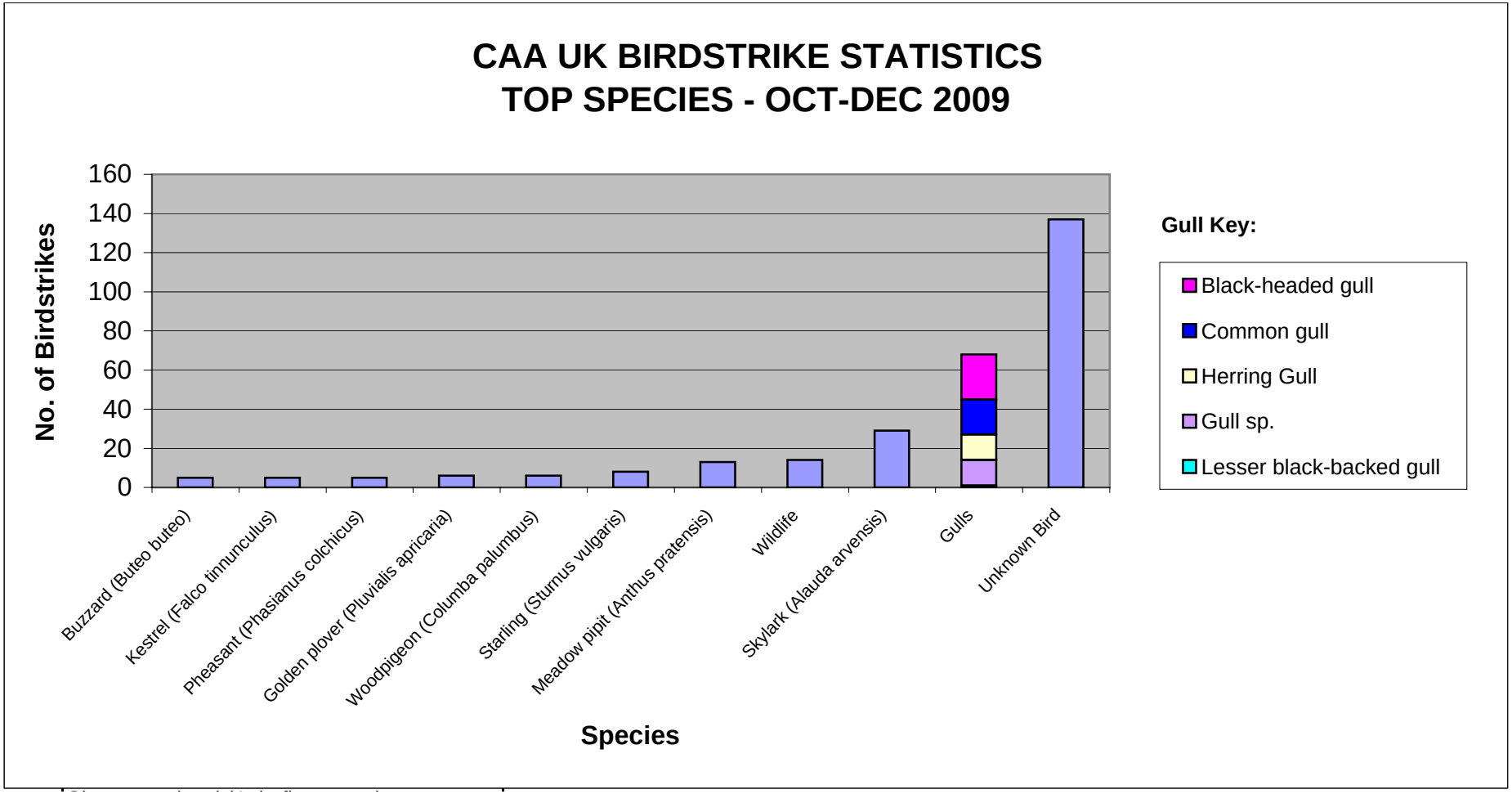

These statistics are compiled from birdstrike data reported to the CAA and do not necessarily represent the total number of birdstrike events in the UK during the given period.
The CAA disclaims all responsibility for any interpretation which might be made by others in receipt of this data.

© Civil Aviation Authority 2009
All rights reserved. Copies of this publication may be reproduced for personal use, or for use within a company or organisation, but may not otherwise be reproduced for publication.
To use or reference CAA publications for any other purpose, for example within training material for students, please contact the CAA at the address below for formal agreement.
Aerodrome Standards Department
Safety Regulation Group
Civil Aviation Authority
Aviation House
Gatwick Airport South
West Sussex
RH6 0YR
enquiries: birdstrikes@caa.co.uk