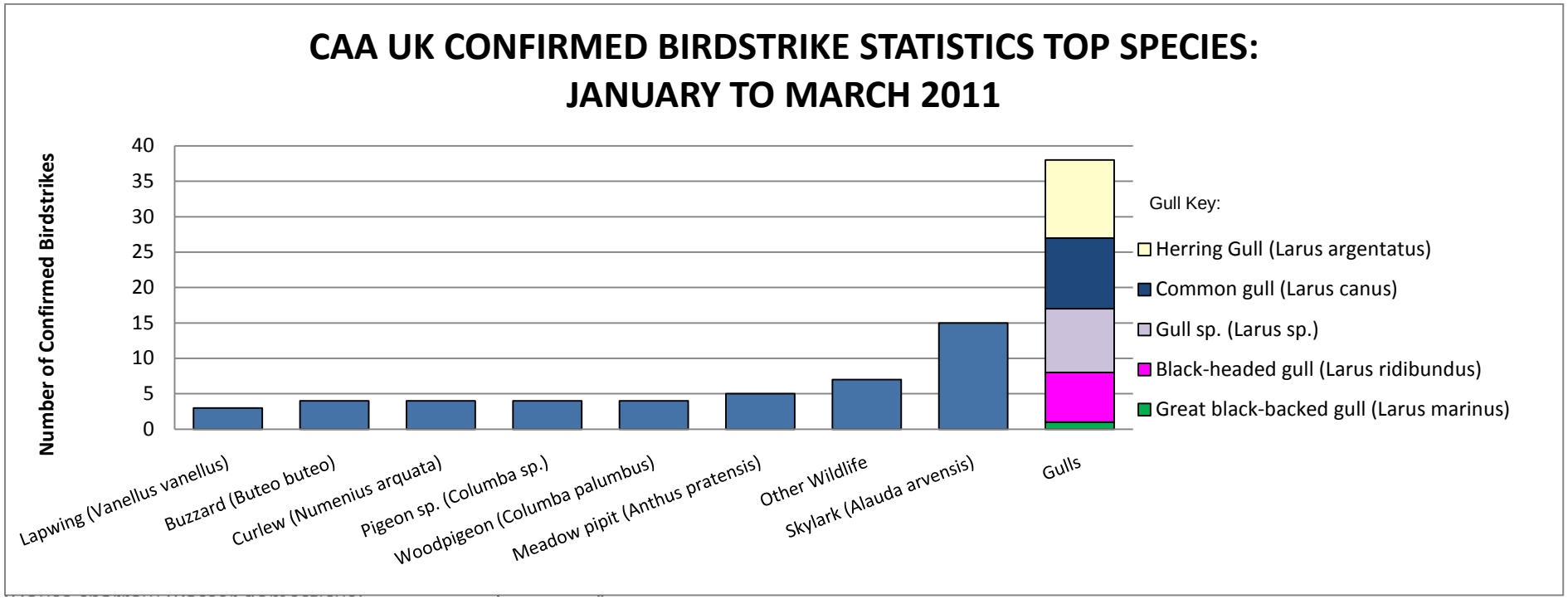

The statistics portrayed here do not necessarily represent the total number of birdstrikes for the period. The statistics are compiled from confirmed birdstrike reports sent to the CAA. The CAA disclaims all responsibility for any interpretation which might be made by others in receipt of this data.

© Civil Aviation Authority 2011
All rights reserved. Copies of this publication may be reproduced for personal use, or for use within a company or organisation, but may not otherwise be reproduced for publication.
To use or reference CAA publications for any other purpose, for example within training material for students, please contact the CAA at the address below for formal agreement.
Aerodrome Standards Department
Safety Regulation Group
Civil Aviation Authority
Aviation House
Gatwick Airport South
West Sussex
RH6 0YR
enquiries: birdstrikes@caa.co.uk

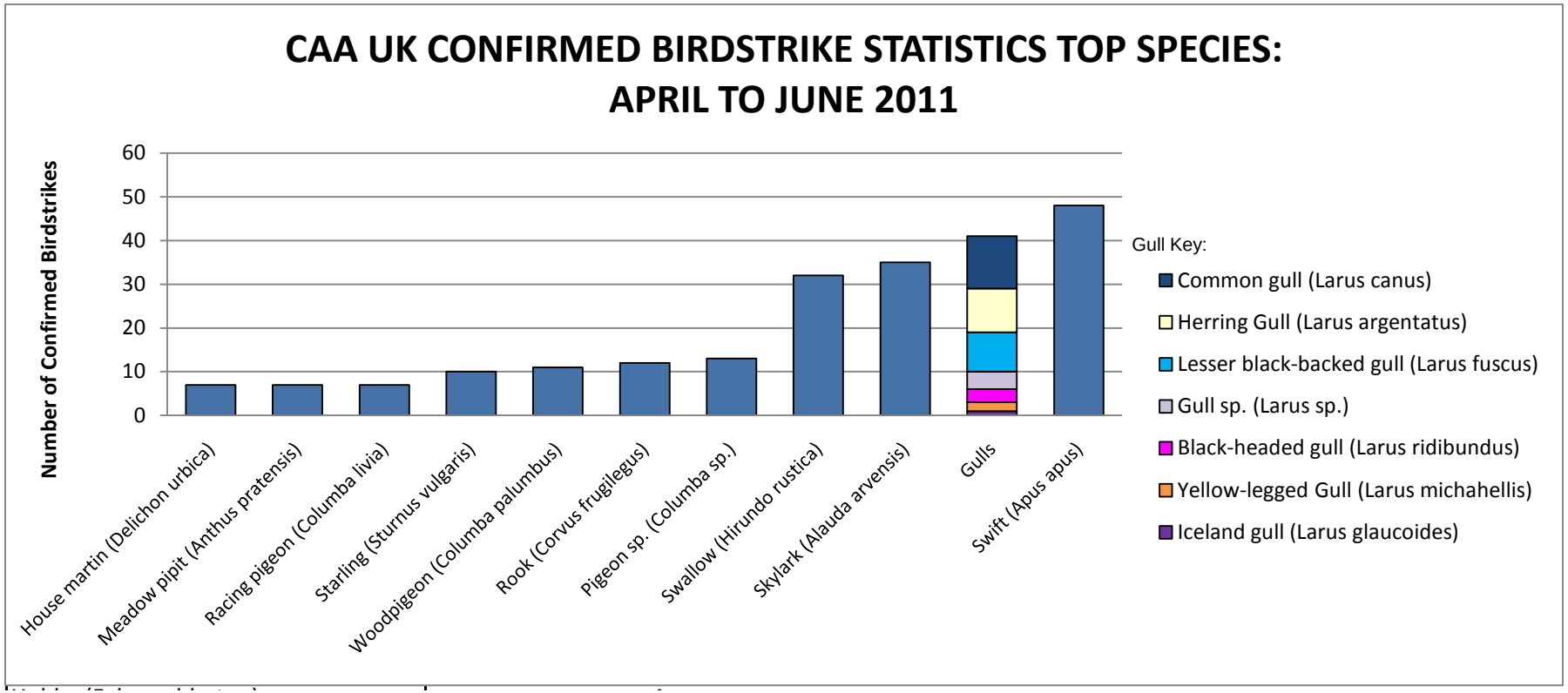

The statistics portrayed here do not necessarily represent the total number of birdstrikes for the period. The statistics are compiled from confirmed birdstrike reports sent to the CAA. The CAA disclaims all responsibility for any interpretation which might be made by others in receipt of this data.

© Civil Aviation Authority 2011
All rights reserved. Copies of this publication may be reproduced for personal use, or for use within a company or organisation, but may not otherwise be reproduced for publication. To use or reference CAA publications for any other purpose, for example within training material for students, please contact the CAA at the address below for formal agreement.

Aerodrome Standards Department
Safety Regulation Group
Civil Aviation Authority
Aviation House
Gatwick Airport South
West Sussex
RH6 0YR
enquiries: birdstrikes@caa.co.uk

CAA UK CONFIRMED BIRDSTRIKE STATISTICS TOP SPECIES: JULY - SEPTEMBER 2011

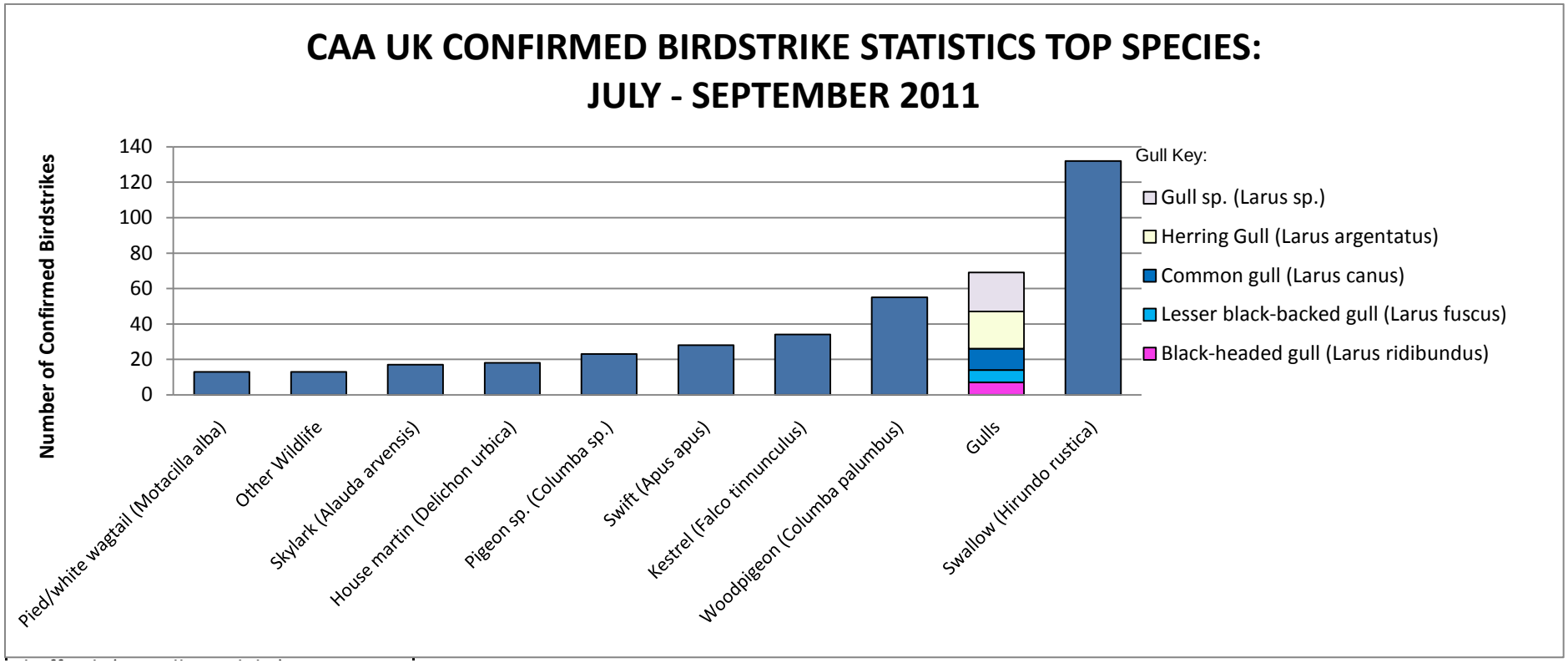

The statistics portrayed here do not necessarily represent the total number of birdstrikes for the period. The statistics are compiled from confirmed birdstrike reports sent to the CAA. The CAA disclaims all responsibility for any interpretation which might be made by others in receipt of this data.

© Civil Aviation Authority 2011
All rights reserved. Copies of this publication may be reproduced for personal use, or for use within a company or organisation, but may not otherwise be reproduced for publication.
To use or reference CAA publications for any other purpose, for example within training material for students, please contact the CAA at the address below for formal agreement.

Aerodrome Standards Department
Safety Regulation Group
Civil Aviation Authority
Aviation House
Gatwick Airport South
West Sussex
RH6 0YR
enquiries: birdstrikes@caa.co.uk

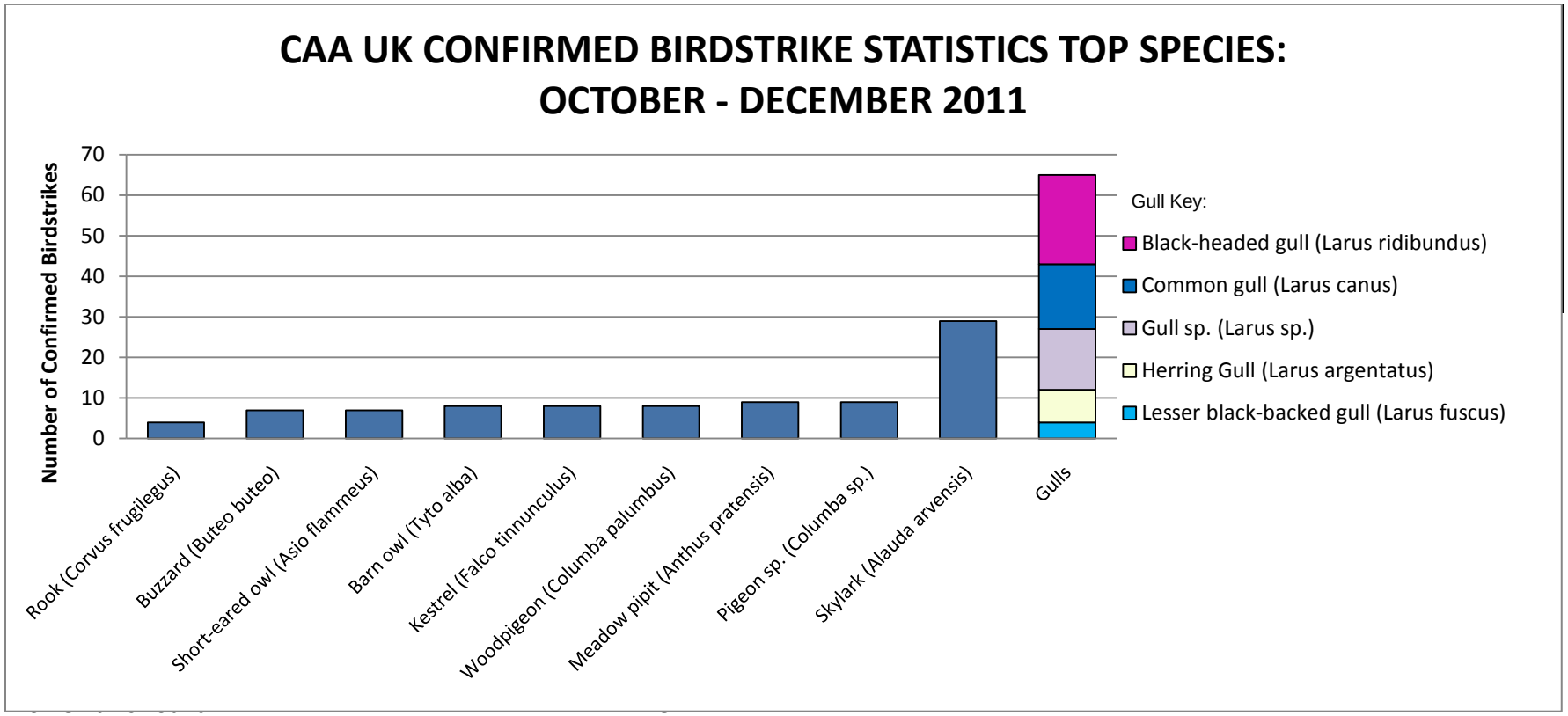

The statistics portrayed here do not necessarily represent the total number of birdstrikes for the period. The statistics are compiled from confirmed birdstrike reports sent to the CAA. The CAA disclaims all responsibility for any interpretation which might be made by others in receipt of this data.

© Civil Aviation Authority 2011
All rights reserved. Copies of this publication may be reproduced for personal use, or for use within a company or organisation, but may not otherwise be reproduced for publication.
To use or reference CAA publications for any other purpose, for example within training material for students, please contact the CAA at the address below for formal agreement.
Aerodrome Standards Department
Safety Regulation Group
Civil Aviation Authority
Aviation House
Gatwick Airport South
West Sussex
RH6 0YR
enquiries: birdstrikes@caa.co.uk