CAA UK BIRDSTRIKE STATISTICS
TOP SPECIES - JANUARY 2010

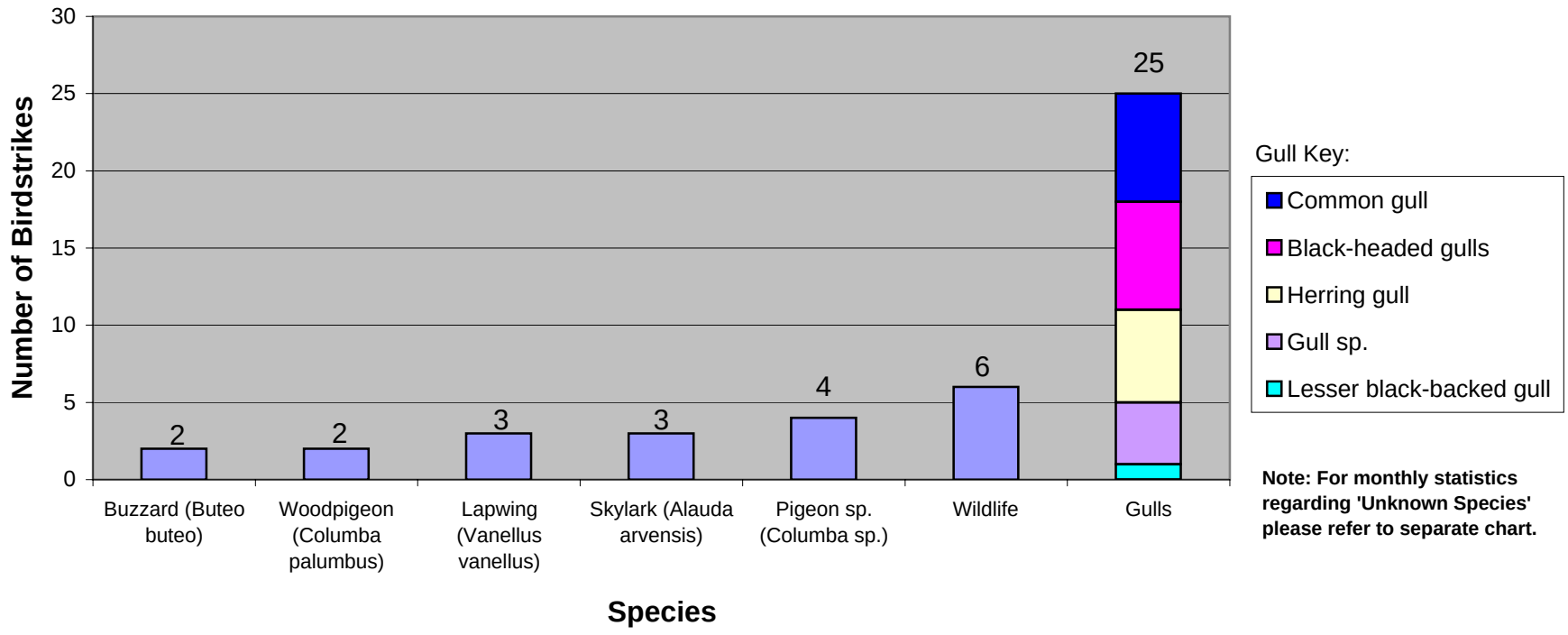

Note: For monthly statistics regarding 'Unknown Species' please refer to separate chart.

These statistics are compiled from birdstrike data reported to the CAA and do not necessarily represent the total number of birdstrike events in the UK during the given period.
The CAA disclaims all responsibility for any interpretation which might be made by others in receipt of this data.

© Civil Aviation Authority 2009
All rights reserved. Copies of this publication may be reproduced for personal use, or for use within a company or organisation, but may not otherwise be reproduced for publication.
To use or reference CAA publications for any other purpose, for example within training material for students, please contact the CAA at the address below for formal agreement.

Aerodrome Standards Department
Safety Regulation Group
Civil Aviation Authority
Aviation House
Gatwick Airport South
West Sussex
RH6 0YR
enquiries: birdstrikes@caa.co.uk

CAA UK BIRDSTRIKE STATISTICS
TOP SPECIES - FEBRUARY 2010

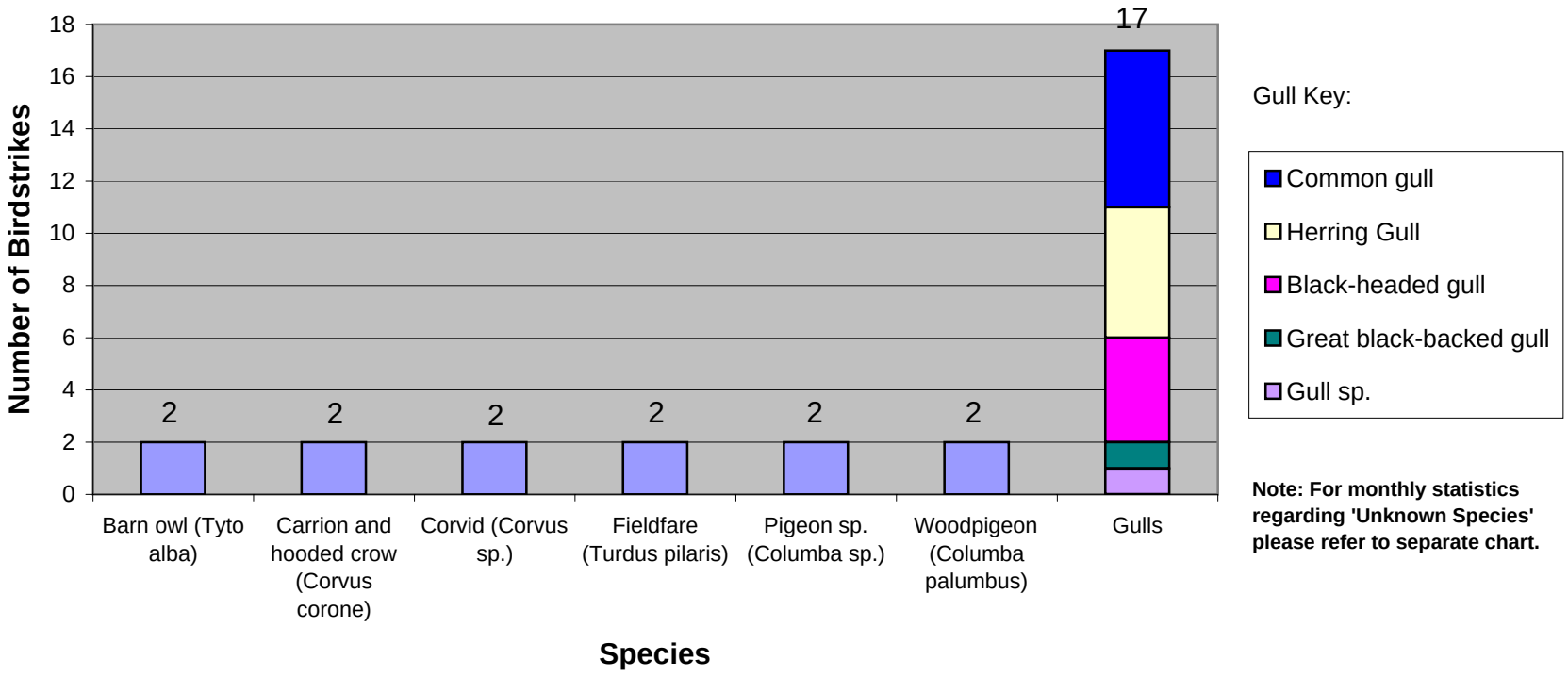

Note: For monthly statistics regarding 'Unknown Species' please refer to separate chart.

These statistics are compiled from birdstrike data reported to the CAA and do not necessarily represent the total number of birdstrike events in the UK during the given period.
The CAA disclaims all responsibility for any interpretation which might be made by others in receipt of this data.

© Civil Aviation Authority 2009
All rights reserved. Copies of this publication may be reproduced for personal use, or for use within a company or organisation, but may not otherwise be reproduced for publication.
To use or reference CAA publications for any other purpose, for example within training material for students, please contact the CAA at the address below for formal agreement.

Aerodrome Standards Department
Safety Regulation Group
Civil Aviation Authority
Aviation House
Gatwick Airport South
West Sussex
RH6 0YR
enquiries: birdstrikes@caa.co.uk

CAA UK BIRDSTRIKE STATISTICS
TOP SPECIES - MARCH 2010

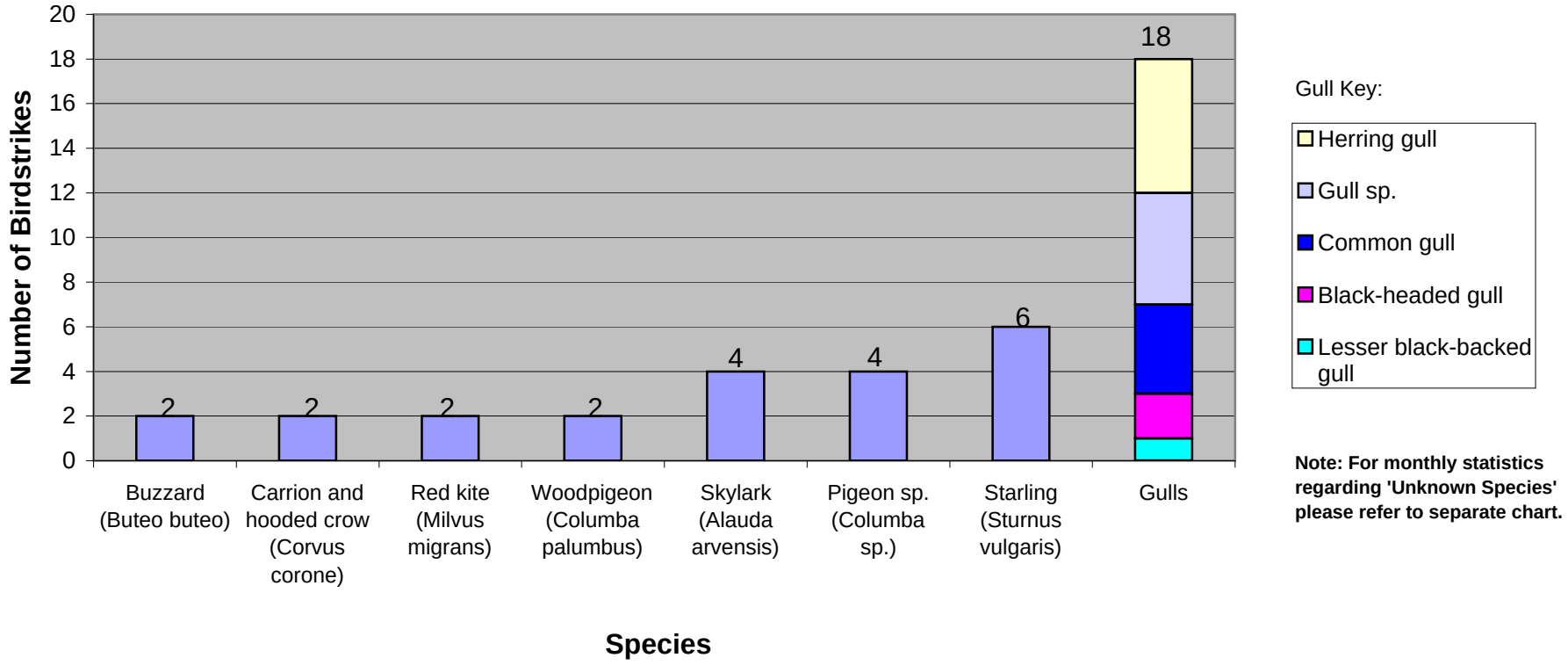

Note: For monthly statistics regarding 'Unknown Species' please refer to separate chart.

These statistics are compiled from birdstrike data reported to the CAA and do not necessarily represent the total number of birdstrike events in the UK during the given period.
The CAA disclaims all responsibility for any interpretation which might be made by others in receipt of this data.

© Civil Aviation Authority 2009
All rights reserved. Copies of this publication may be reproduced for personal use, or for use within a company or organisation, but may not otherwise be reproduced for publication.
To use or reference CAA publications for any other purpose, for example within training material for students, please contact the CAA at the address below for formal agreement.

Aerodrome Standards Department
Safety Regulation Group
Civil Aviation Authority
Aviation House
Gatwick Airport South
West Sussex
RH6 0YR
enquiries: birdstrikes@caa.co.uk

CAA UK BIRDSTRIKE STATISTICS
TOP SPECIES - APRIL 2010

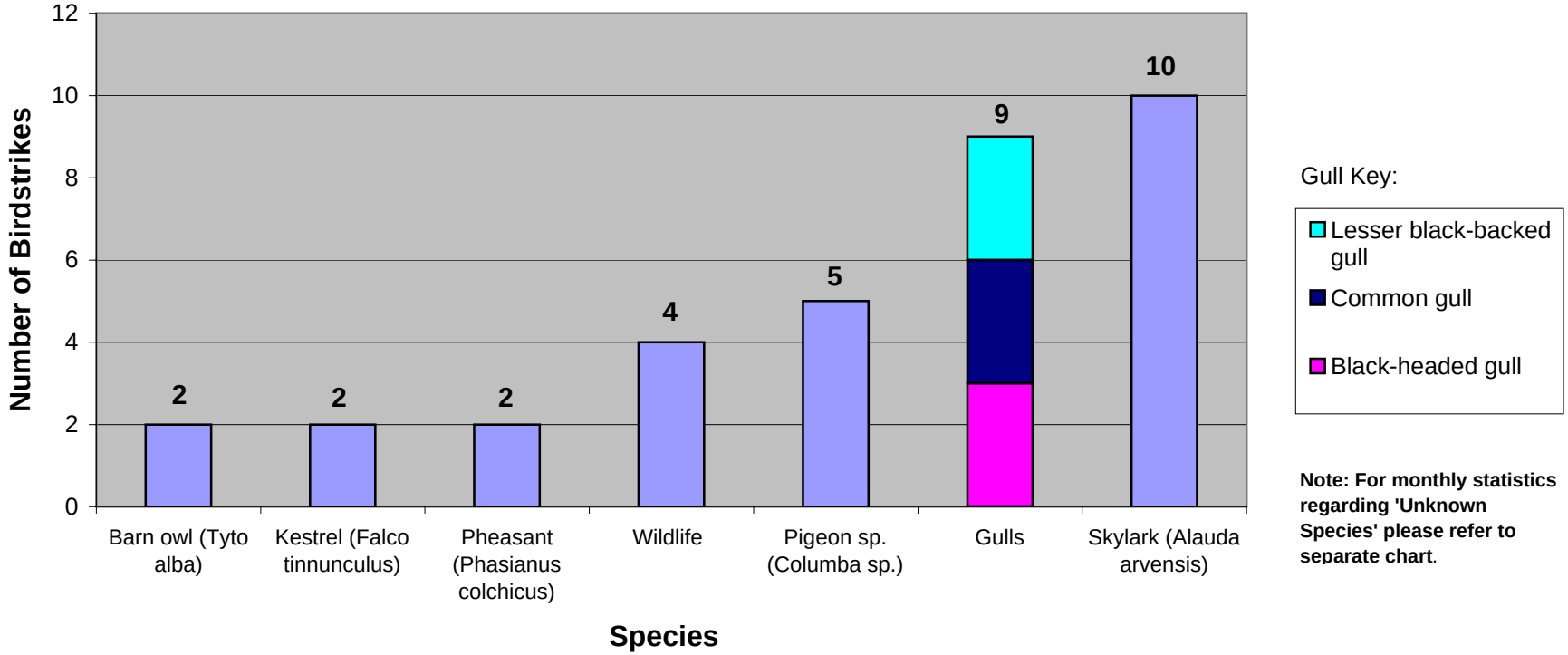

Note: For monthly statistics regarding 'Unknown Species' please refer to separate chart.

These statistics are compiled from birdstrike data reported to the CAA and do not necessarily represent the total number of birdstrike events in the UK during the given period.
The CAA disclaims all responsibility for any interpretation which might be made by others in receipt of this data.

© Civil Aviation Authority 2009
All rights reserved. Copies of this publication may be reproduced for personal use, or for use within a company or organisation, but may not otherwise be reproduced for publication.
To use or reference CAA publications for any other purpose, for example within training material for students, please contact the CAA at the address below for formal agreement.

Aerodrome Standards Department
Safety Regulation Group
Civil Aviation Authority
Aviation House
Gatwick Airport South
West Sussex
RH6 0YR
enquiries: birdstrikes@caa.co.uk

CAA UK BIRDSTRIKE STATISTICS
TOP SPECIES - MAY 2010

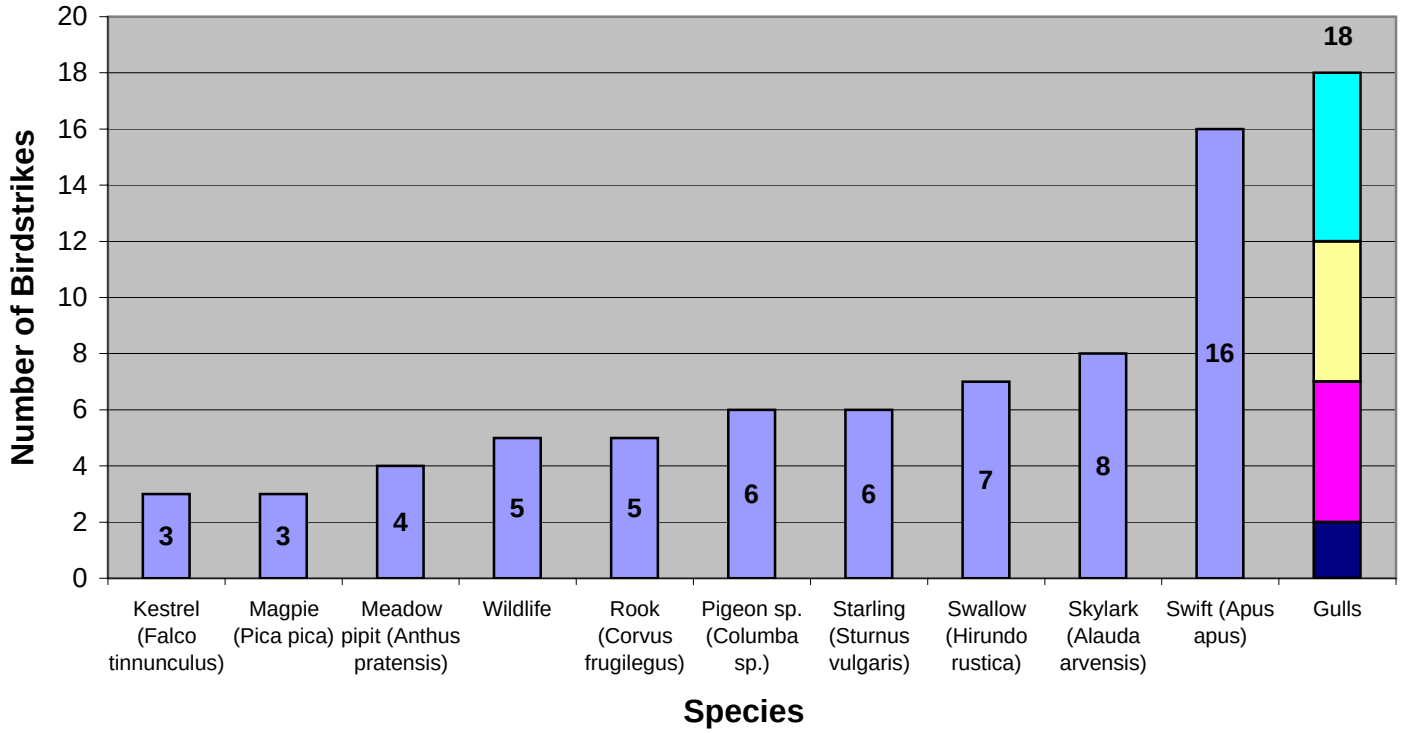

Gull Key:

- Lesser black-backed gull (Larus fuscus)
- Herring Gull (Larus argentatus)
- Gull sp. (Larus sp.)
- Common gull (Larus canus)

Note: For monthly statistics regarding 'Unknown Species' please refer to separate chart.

These statistics are compiled from birdstrike data reported to the CAA and do not necessarily represent the total number of birdstrike events in the UK during the given period.
The CAA disclaims all responsibility for any interpretation which might be made by others in receipt of this data.

© Civil Aviation Authority 2009
All rights reserved. Copies of this publication may be reproduced for personal use, or for use within a company or organisation, but may not otherwise be reproduced for publication.
To use or reference CAA publications for any other purpose, for example within training material for students, please contact the CAA at the address below for formal agreement.

Aerodrome Standards Department
Safety Regulation Group
Civil Aviation Authority
Aviation House
Gatwick Airport South
West Sussex
RH6 0YR
enquiries: birdstrikes@caa.co.uk

CAA UK BIRDSTRIKE STATISTICS
TOP SPECIES - JUNE 2010

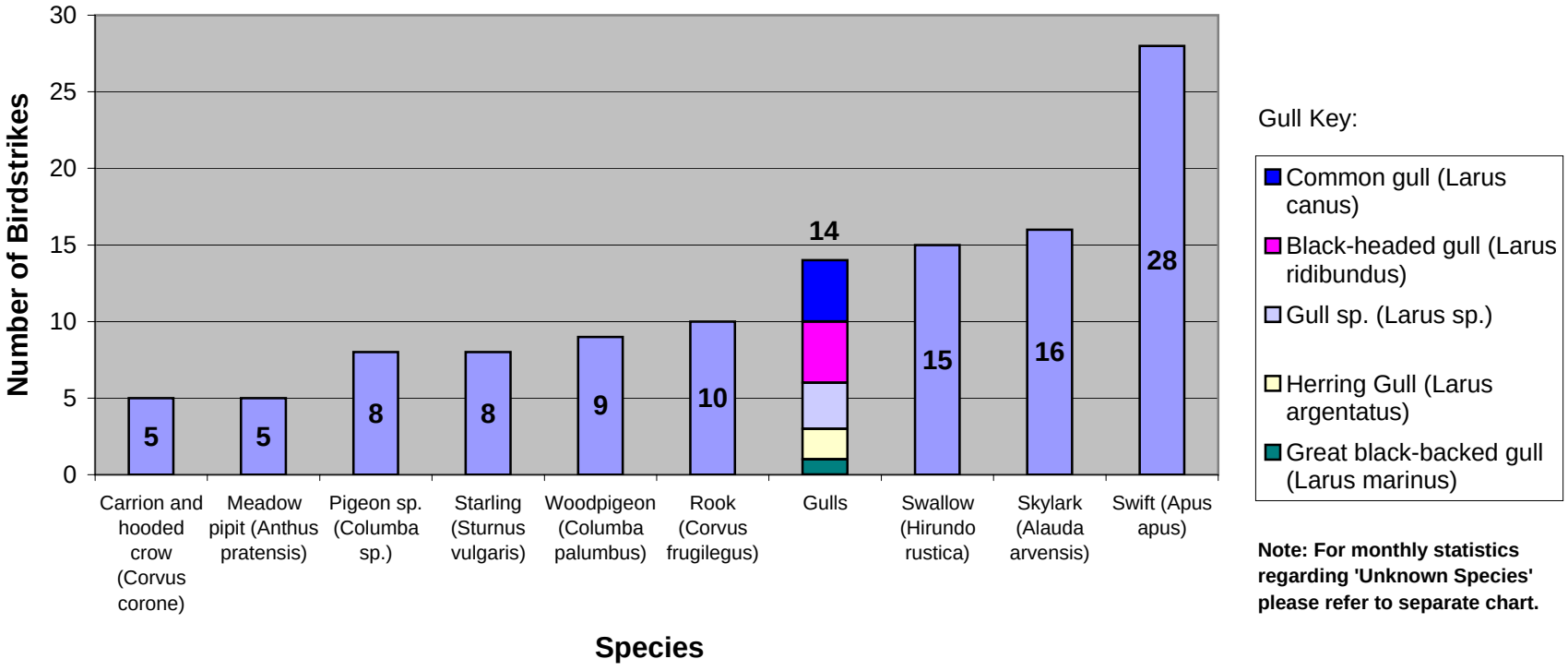

Note: For monthly statistics regarding 'Unknown Species' please refer to separate chart.

These statistics are compiled from birdstrike data reported to the CAA and do not necessarily represent the total number of birdstrike events in the UK during the given period.
The CAA disclaims all responsibility for any interpretation which might be made by others in receipt of this data.

© Civil Aviation Authority 2009
All rights reserved. Copies of this publication may be reproduced for personal use, or for use within a company or organisation, but may not otherwise be reproduced for publication.
To use or reference CAA publications for any other purpose, for example within training material for students, please contact the CAA at the address below for formal agreement.

Aerodrome Standards Department
Safety Regulation Group
Civil Aviation Authority
Aviation House
Gatwick Airport South
West Sussex
RH6 0YR
enquiries: birdstrikes@caa.co.uk

CAA UK BIRDSTRIKE STATISTICS
TOP SPECIES - JULY 2010

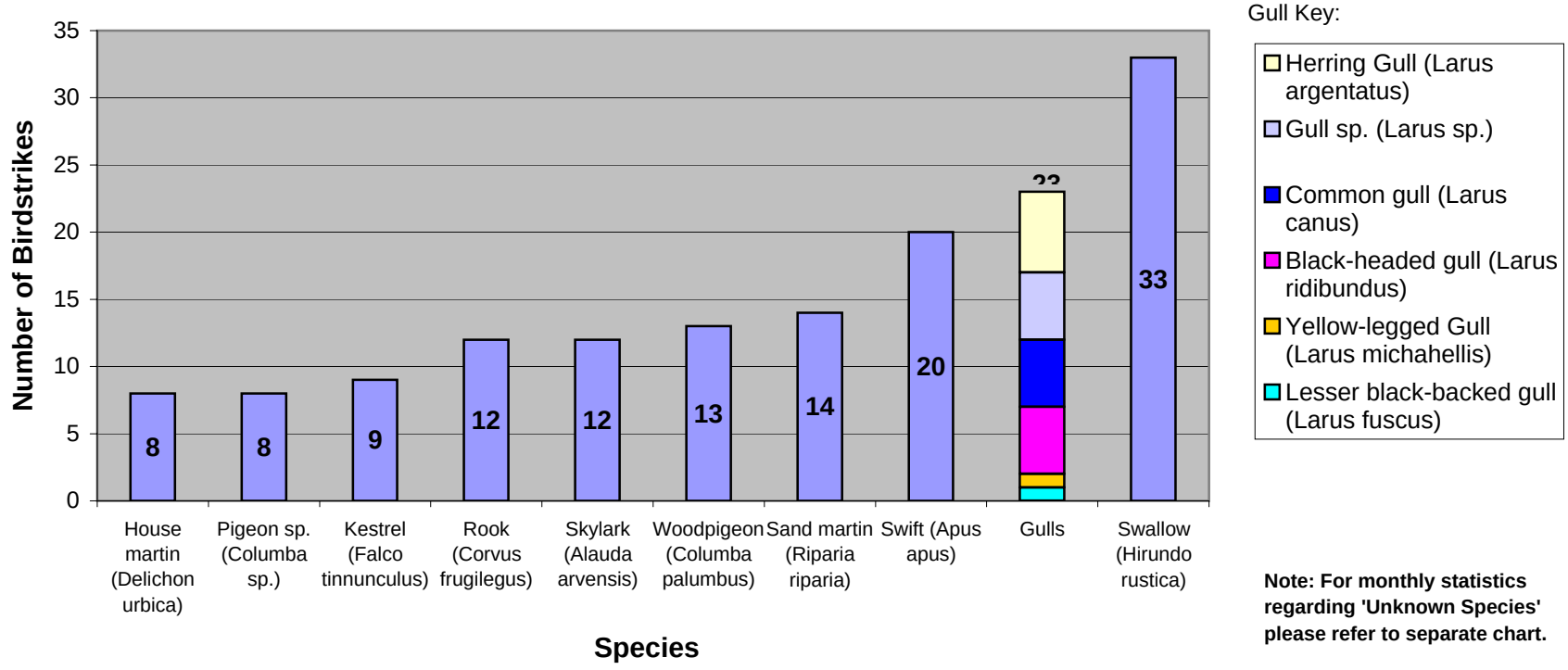

Note: For monthly statistics regarding 'Unknown Species' please refer to separate chart.

These statistics are compiled from birdstrike data reported to the CAA and do not necessarily represent the total number of birdstrike events in the UK during the given period.
The CAA disclaims all responsibility for any interpretation which might be made by others in receipt of this data.

© Civil Aviation Authority 2009
All rights reserved. Copies of this publication may be reproduced for personal use, or for use within a company or organisation, but may not otherwise be reproduced for publication.
To use or reference CAA publications for any other purpose, for example within training material for students, please contact the CAA at the address below for formal agreement.

Aerodrome Standards Department
Safety Regulation Group
Civil Aviation Authority
Aviation House
Gatwick Airport South
West Sussex
RH6 0YR
enquiries: birdstrikes@caa.co.uk

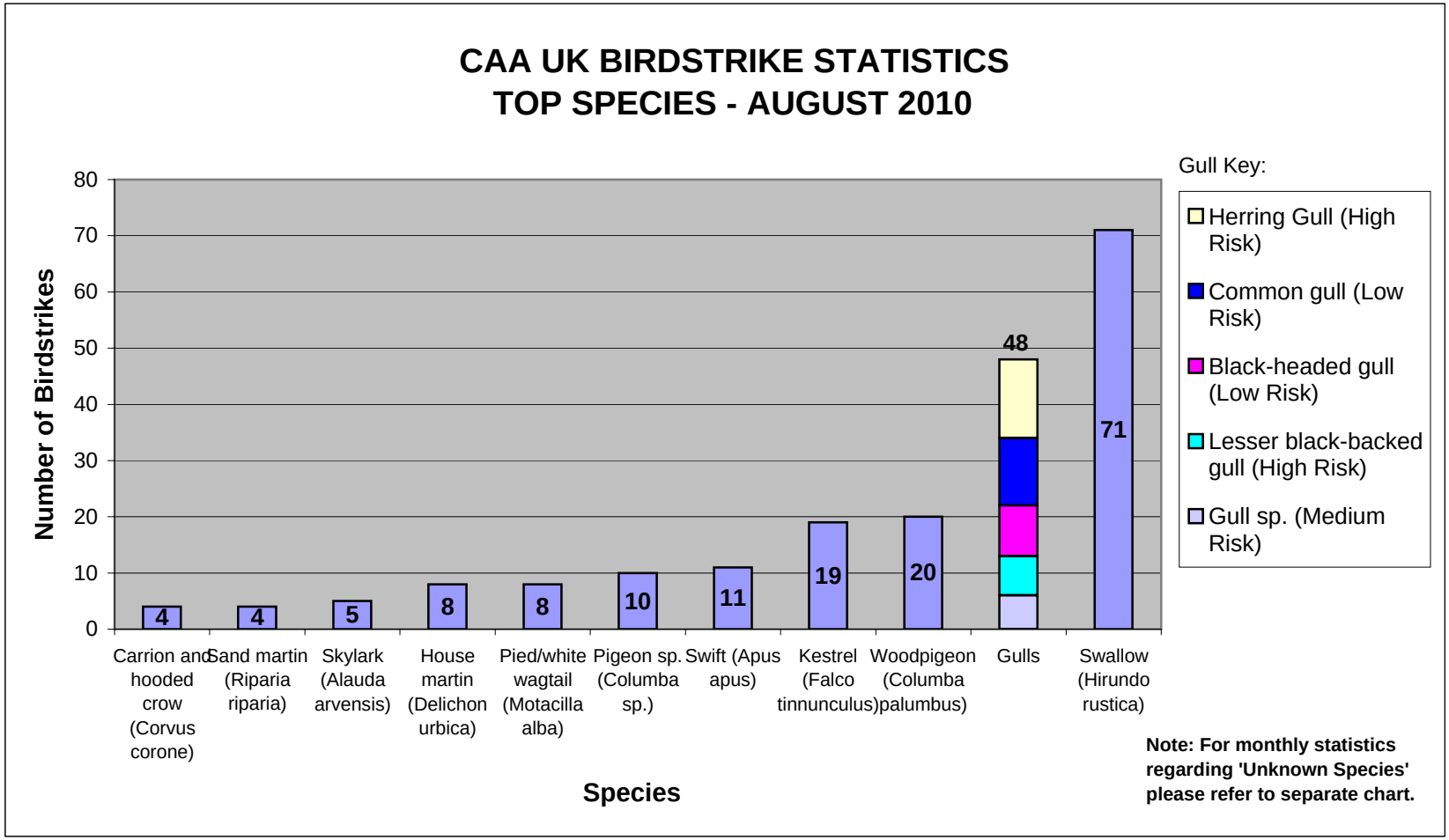

These statistics are compiled from birdstrike data reported to the CAA and do not necessarily represent the total number of birdstrike events in the UK during the given period.
The CAA disclaims all responsibility for any interpretation which might be made by others in receipt of this data.

© Civil Aviation Authority 2009
All rights reserved. Copies of this publication may be reproduced for personal use, or for use within a company or organisation, but may not otherwise be reproduced for publication.
To use or reference CAA publications for any other purpose, for example within training material for students, please contact the CAA at the address below for formal agreement.

Aerodrome Standards Department
Safety Regulation Group
Civil Aviation Authority
Aviation House
Gatwick Airport South

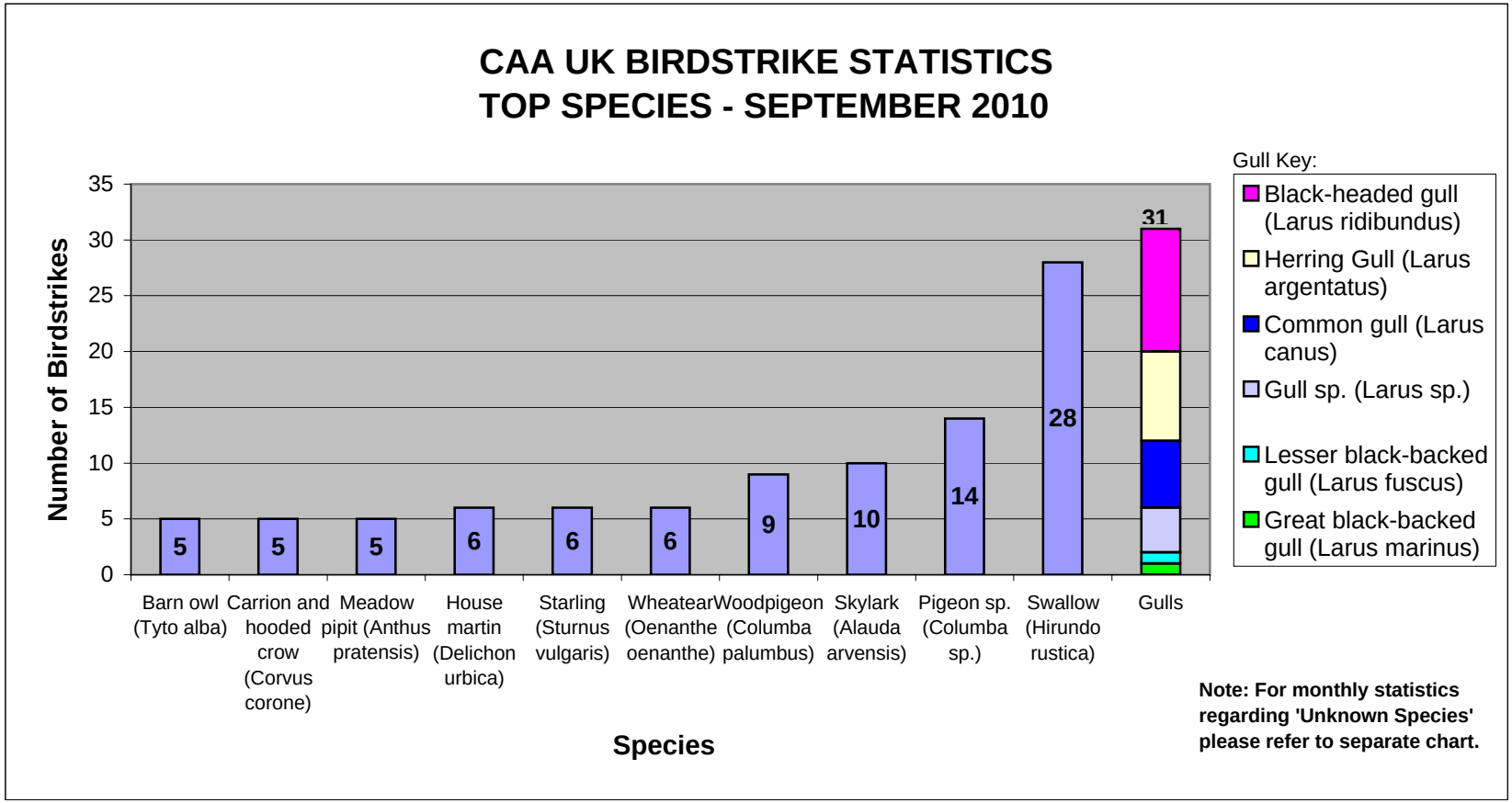

These statistics are compiled from birdstrike data reported to the CAA and do not necessarily represent the total number of birdstrike events in the UK during the given period.
The CAA disclaims all responsibility for any interpretation which might be made by others in receipt of this data.

© Civil Aviation Authority 2009
All rights reserved. Copies of this publication may be reproduced for personal use, or for use within a company or organisation, but may not otherwise be reproduced for publication.
To use or reference CAA publications for any other purpose, for example within training material for students, please contact the CAA at the address below for formal agreement.

Aerodrome Standards Department
Safety Regulation Group
Civil Aviation Authority
Aviation House
Gatwick Airport South

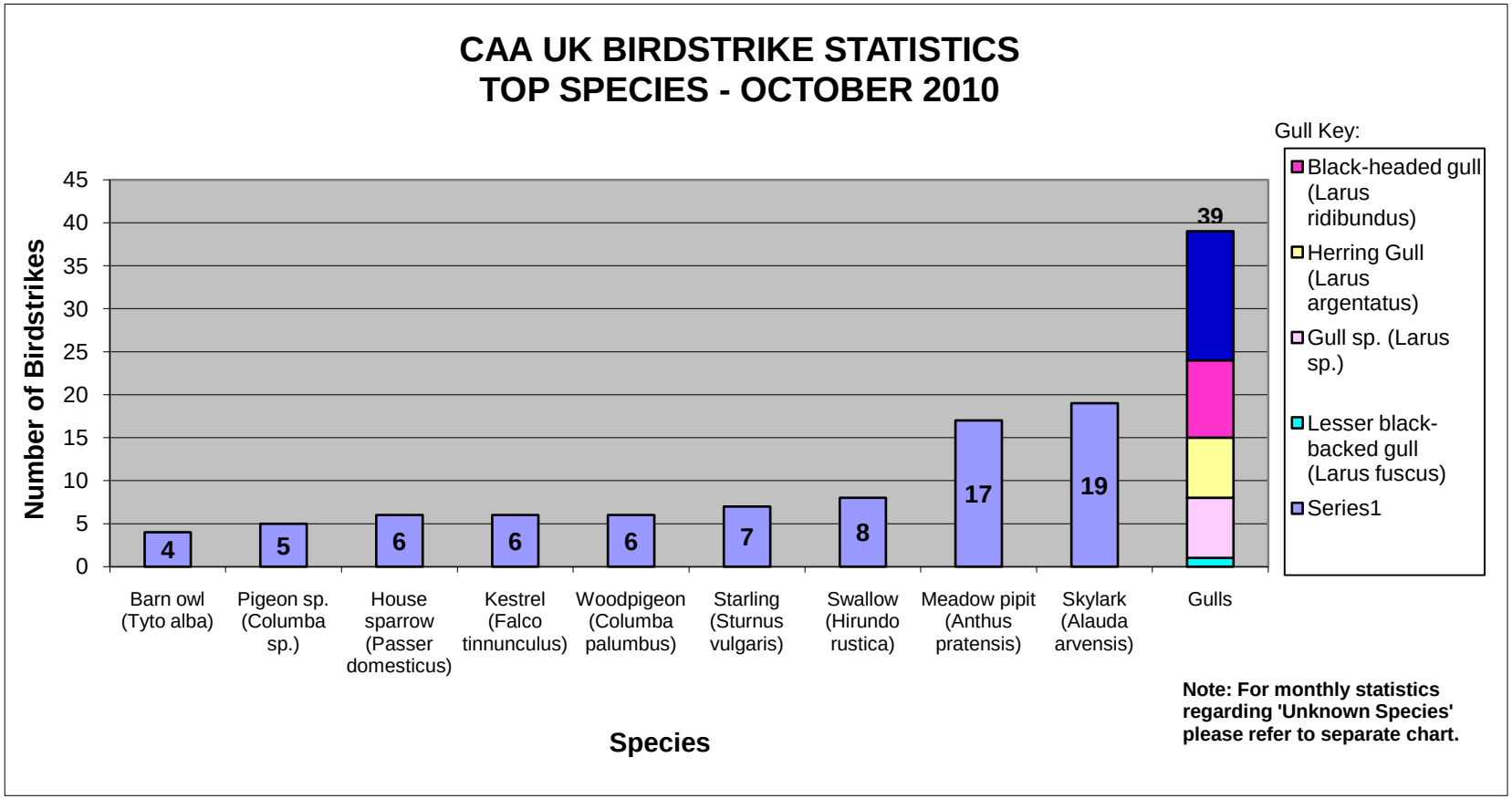

These statistics are compiled from birdstrike data reported to the CAA and do not necessarily represent the total number of birdstrike events in the UK during the given period. The CAA disclaims all responsibility for any interpretation which might be made by others in receipt of this data.

© Civil Aviation Authority 2009
All rights reserved. Copies of this publication may be reproduced for personal use, or for use within a company or organisation, but may not otherwise be reproduced for publication.
To use or reference CAA publications for any other purpose, for example within training material for students, please contact the CAA at the address below for formal agreement.

Aerodrome Standards Department
Safety Regulation Group
Civil Aviation Authority
Aviation House
Gatwick Airport South
West Sussex
RH6 0YR

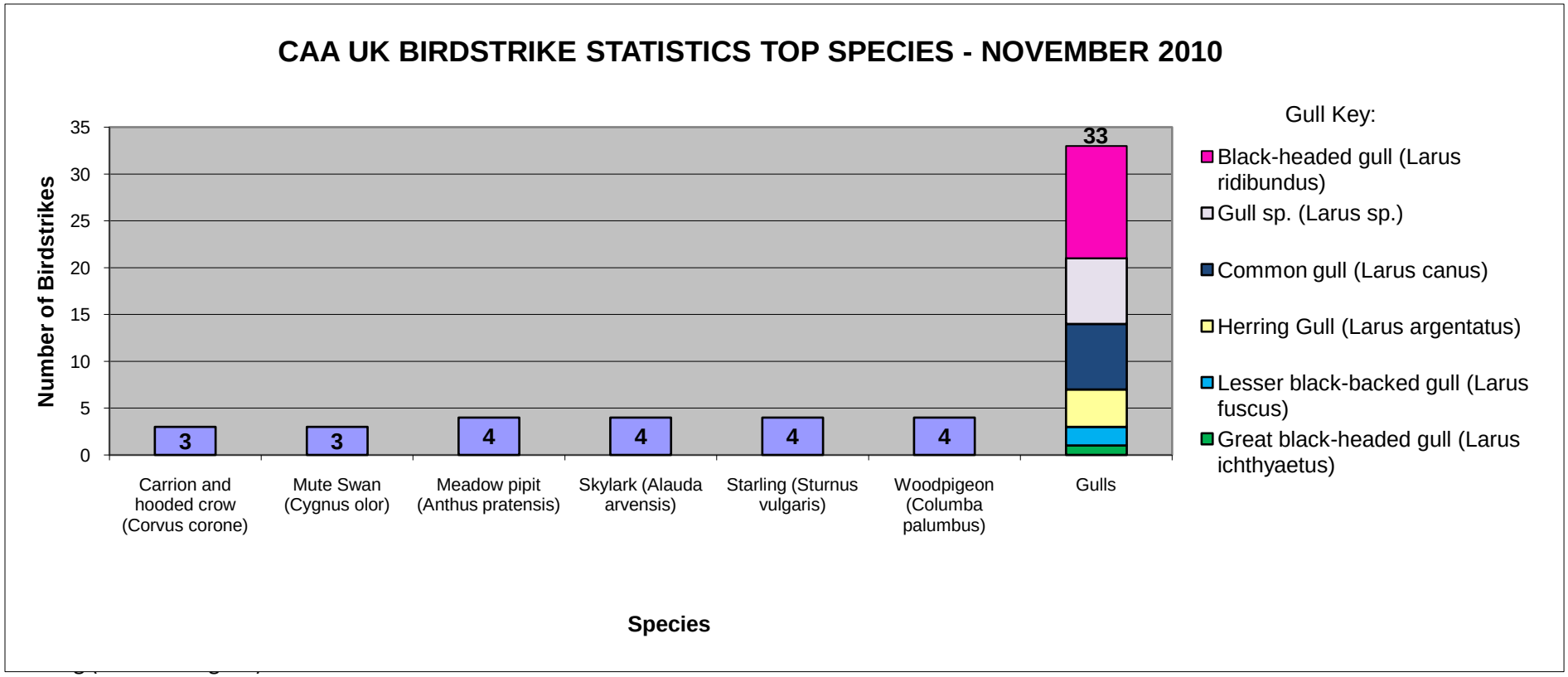

The statistics portrayed here do not necessarily represent the total number of birdstrikes for the period. The statistics are compiled from all reports sent to the CAA, containing confirmed, unconfirmed and near-miss birdstrike occurrences. The CAA disclaims all responsibility for any interpretation which might be made by others in receipt of this data.

© Civil Aviation Authority 2009
All rights reserved. Copies of this publication may be reproduced for personal use, or for use within a company or organisation, but may not otherwise be reproduced for publication.
To use or reference CAA publications for any other purpose, for example within training material for students, please contact the CAA at the address below for formal agreement.

Aerodrome Standards Department
Safety Regulation Group
Civil Aviation Authority
Aviation House
Gatwick Airport South
West Sussex
RH6 0YR
enquiries: birdstrikes@caa.co.uk

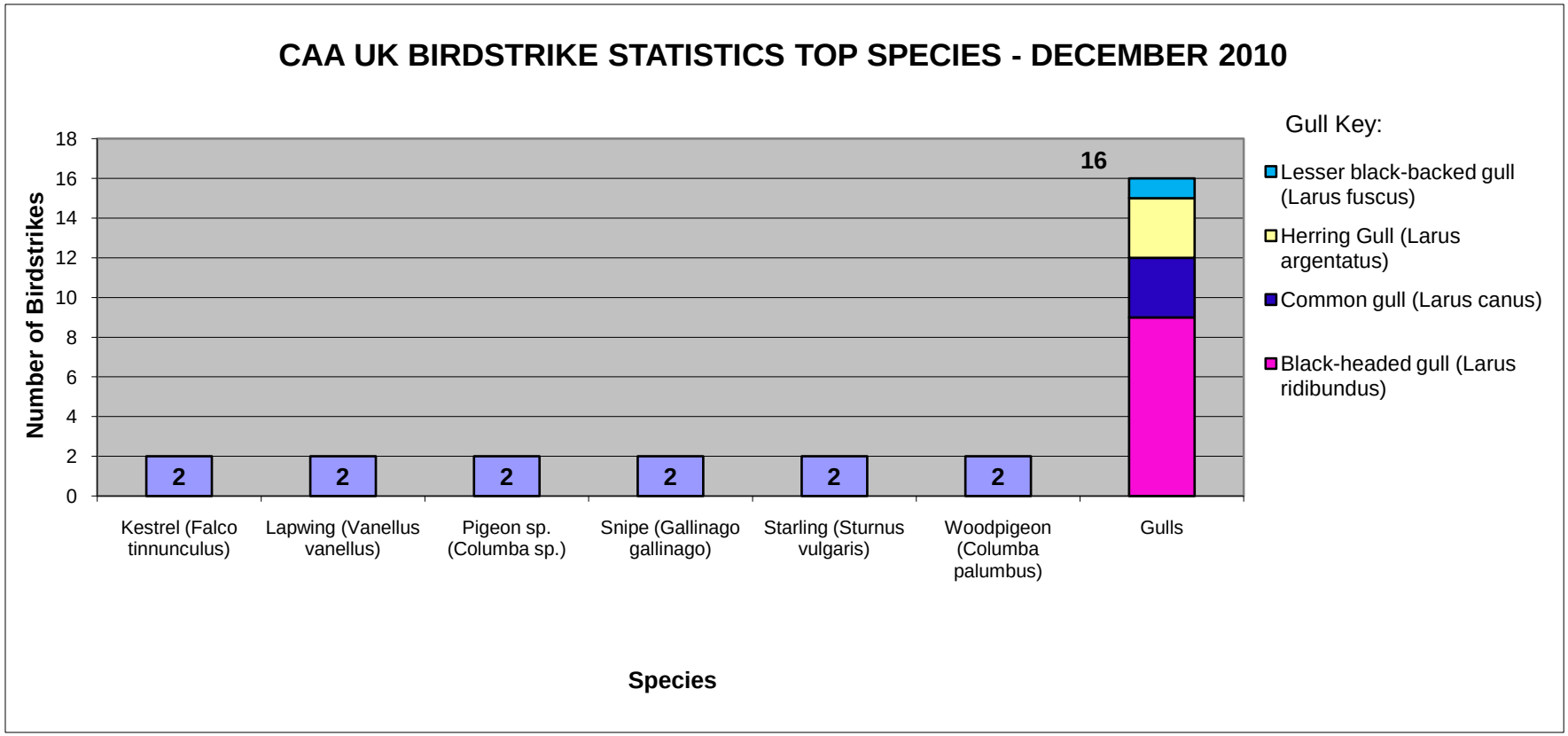

The statistics portrayed here do not necessarily represent the total number of birdstrikes for the period. The statistics are compiled from all reports sent to the CAA, containing confirmed, unconfirmed and near-miss birdstrike occurrences. The CAA disclaims all responsibility for any interpretation which might be made by others in receipt of this data.

© Civil Aviation Authority 2009
All rights reserved. Copies of this publication may be reproduced for personal use, or for use within a company or organisation, but may not otherwise be reproduced for publication.
To use or reference CAA publications for any other purpose, for example within training material for students, please contact the CAA at the address below for formal agreement.

Aerodrome Standards Department
Safety Regulation Group
Civil Aviation Authority
Aviation House
Gatwick Airport South
West Sussex
RH6 0YR
enquiries: birdstrikes@caa.co.uk