Civil Aviation Authority United Kingdom



TYPE-CERTIFICATE DATA SHEET

UK.TC.R.00040

for

AS 350 / EC 130

Type Certificate Holder

Airbus Helicopters

Aéroport International Marseille – Provence

13725 Marignane CEDEX

France

Model(s): AS 350 B, AS 350 D, AS 350 B1, AS 350 B2, AS 350 BA, AS 350 BB, AS 350 B3

EC 130 B4, EC 130 T2

Issue: 3

Date of issue: 06 April 2023

TCDS No.: UK.TC.R.00040 Issue: 3
Date: 06 April 2023 Page 1 of 74

TABLE OF CONTENTS

Section	n 1 AS 350B	5
I.	General	5
II.	Certification Basis	5
III.	Technical Characteristic and Operating Limitations	6
IV.	Operating and Service Instructions	10
V.	Notes	10
Section	n 2 AS 350D	11
I.	General	11
II.	Certification Basis	11
III.	Technical Characteristic and Operating Limitations	12
IV.	Operating and Service Instructions	16
V.	Notes	16
Section	n 3 AS 350 B1	17
I.	General	17
II.	Certification Basis	17
III.	Technical Characteristic and Operating Limitations	18
IV.	Operating and Service Instructions	22
V.	Notes	23
Section	n 4 AS 350 B2	24
I.	General	24
II.	Certification Basis	24
III.	Technical Characteristic and Operating Limitations	25
IV.	Operating and Service Instructions	29
V.	Notes	30
Section	n 5 AS 350 BA	31
I.	General	31
II.	Certification Basis	31
III.	Technical Characteristic and Operating Limitations	32
IV.	Operating and Service Instructions	36
V.	Notes	37
Section	n 6 AS 350 BB	38
I.	General	38
II.	Certification Basis	38
III.	Technical Characteristic and Operating Limitations	39
IV.	Operating and Service Instructions	43
V.	Notes	44
Section	n 7 AS 350 B3	45
I.	General	45
II.	Certification Basis	45
III.	Technical Characteristic and Operating Limitations	47
	No.: UK.TC.R.00040	Issue: 3
Date: 06	6 April 2023	Page 2 of 74

IV.	Operating and Service Instructions	55
V.	Notes	56
Sectior	n 8 EC 130 B4	58
I.	General	58
II.	Certification Basis	58
III.	Technical Characteristic and Operating Limitations	59
IV.	Operating and Service Instructions	63
V.	Notes	64
Sectior	n 9 EC 130 T2	65
l.	General	65
II.	Certification Basis	65
III.	Technical Characteristic and Operating Limitations	66
IV.	Operating and Service Instructions	71
V.	Notes	71
Sectior	n 10 OPERATIONAL SUITABILITY DATA (OSD)	72
Sectior	n 11 Administration	73
I.	Acronyms and Abbreviations	73
II.	Type Certificate Holder Record	74
Ш	Amendment Record	74

Issue: 3

Note: In this TCDS, references to EU regulations are to those regulations as retained and amended in UK domestic law under the European Union (Withdrawal) Act 2018 and are referenced as "UK Regulation (EU) year/number or UK Regulation (EU) No. number/year".

TCDS No.: UK.TC.R.00040 Issue: 3
Date: 06 April 2023 Page 4 of 74

Section 1 AS 350B

- I. General
- 1. Type / Variant or Model

Type AS 350 Variant or Model AS 350 B

2. Airworthiness Category

Small Rotorcraft

3. Manufacturer

Airbus Helicopters

Aéroport International Marseille Provence

13725 Marignane CEDEX, France

4. Type Certificate Application Date to DGAC FR

19 June 1974

5. State of Design Authority

EASA

(pre EASA: DGAC, France)

6. Type Certificate Date by DGAC FR

27 October 1977

7. Type Certificate Number

UK.TC.R.00040

(former DGAC FR: 157)

8. Type Certificate Data Sheet Number

UK.TC.R.00040

(former DGAC FR: 157)

9. EASA Type Certification Date

28 September 2003,

in accordance with CR (EU) 1702/2003, Article 2, 3., (a),(i), 2nd

bullet, 1st indented bullet

- II. Certification Basis
- 1. Reference Date for determining the applicable requirements

For Airworthiness and Environmental Protection:

19 June 1974 (see II.3.)

for OSD elements: 17 February 2014

2. Airworthiness Requirements

FAR Part 27, Amdts. 1 to 10 included

TCDS No.: UK.TC.R.00040 Issue: 3
Date: 06 April 2023 Page 5 of 74

3. Special Conditions

See Note V.4

Complementary and Special Conditions defined in DGAC FR letters 6518, dated 17 August 1976 and 6437, dated 28 July 1977

4. Exemptions

None

Deviations

None

Equivalent Safety Findings

None

7. Environmental Protection Requirements

7.1 Noise Requirements

See TCDSN UK.TC.R.00040

7.2 Emission Requirements

n/a

8. Operational Suitability Data (OSD)

see SECTION 10 below

8.1 Master Minimum Equipment List (MMEL)

JAR-MMEL Amdt.1, dated 1 August 2005

8.2 Flight Crew Data (FCD)

CS-FCD Initial Issue 31 January 2014

III. Technical Characteristic and Operating Limitations

Type Design Definition

350A000000

2. Description

Main rotor: three (3) blades Tail rotor: two (2) blades

Fuselage: metal-sheet monocoque

Landing gear: skid type

Powerplant: one turbo-shaft engine.

3. Equipment

The approved items of equipment are listed in Airbus Helicopters document No. 350A044320. The basic required equipment specified in the applicable airworthiness regulations (see certification bases) must be installed on the aircraft at certification time and at every time after certification.

TCDS No.: UK.TC.R.00040 Issue: 3 Date: 06 April 2023

4. Dimensions

4.1 Fuselage

Length: 10.93m

Width hull: 1.87m

Height: 3.14m

4.2 Main Rotor

Diameter:

10.69m, 3 blades

4.3 Tail Rotor

Diameter:

1.86m, 2 blades

5. Engine

5.1 Model

Safran Helicopter Engines (former: Turbomeca)

1 x Model Arriel 1B14

5.2 Type Certificate

TC/TCDS n°: EASA.E.073 (former DGAC FR n° M5)

5.3 Limitiations

5.3.1 Installed Engine Limitations and Transmission Torque Limits

	Limit TQ on shaft [Nm]	Gas generator NG ** [%]	Min. guaranteed PWR * [kW]	Temperature T4 [°C]
Max. transient (5 sec)		105		
Max. TOP (5 min)	920	100	478	810
MCP	829	98	440	775

Notes: - Maximum T4 on starting: 840°C

- * ISA, ground level

- ** 100% = 51 800 rpm

5.3.1 Transmission Torque Limits

Max. TQ: 83% (100% corresponds to 396 kW power output at 386 rpm MR speed)

6. Fluids (Fuel/ Oil/ Additives)

6.1 Fuel

Refer to approved RFM

6.2 Oil

Refer to approved RFM

6.3 Additives

Refer to approved RFM

TCDS No.: UK.TC.R.00040

Date: 06 April 2023

Issue: 3

7. Fluid Capacities

7.1 Fuel

Fuel tank capacity: 540 litres

Usable fuel: 538.7 litres, post AMS 07 0289 Unusable fuel: 1.3 litre, post AMS 07 0289

7.2 Oil

Engine: 5.2 litres

MGB: 6.5 litres (circuit included)

TGB: 0.33 litre

7.3 Coolant System Capacity

n/a

8. Air Speed Limitiations

VNE: 147 KIAS (272 km/h) from MSL up to 1000 ft (305 m).

- at higher altitudes, VNE reduced by 3.5 kt/1000 ft (20 km/h per

1000 m).

- at OAT between -30° C and -40° C, substract 10 kt (18.5 km/h)

from the above decreasing law

9. Rotor Speed Limitations

Power on:

Maximum 386 rpm

Minimum 380 rpm

Power off:

Maximum 424 rpm Minimum 320 rpm

(audio warning at 335 rpm)

The audio warning sounds when rotor speed drops

below:

- 335 rpm, pre-modification 07.1891

- 360 rpm, post-modification 07.1891

10. Maximum Operating Altitude and Temperature

10.1 Altitude

TKOF/LDG: refer to approved RFM

En route: 16 000 ft (4 875 m)

10.2 Temperature

Refer to approved RFM

11. Operating Limitations

VFR day

VFR night, when the additional equipment required by operational regulations is installed and serviceable. (For more information

refer to RFM).

TCDS No.: UK.TC.R.00040 Issue: 3
Date: 06 April 2023 Page 8 of 74

Non-icing conditions

12. Maximum Mass

1950kg

13. Centre of Gravity Range

Longitudinal C.G. limits Maximum forward limit:

3170 mm

Maximum rearward limit:

3550 mm up to 1300 kg

3430 mm for 1900 kg and up to 1950 kg.

Linear variation between the points

Lateral C.G Limits L.H. limit: 150 mm R.H. limit: 80 mm

14. Datum

Longitudinal: the datum plane (STA 0) is located at 3400 mm

forward of MRH centre line.

Lateral: aircraft symmetry plane

15. Levelling Means

Transmission deck

16. Minimum Flight Crew

1 pilot (right seat)

17. Maximum Passenger Seating Capacity

5

When fitted with the forward 2-place seat optional equipment, the maximum number of passengers is increased to six (pilot not included). This option is to be used in accordance with the corresponding RFMS

18. Passenger Emergency Exit

2 (two), one on each side of the passenger cabin

19. Maximum Baggage/Cargo Loads

Max. load in:

R.H. side hold: 100 kg L.H. side hold: 120 kg Rear hold: 80 kg

Forward cabin floor: 150 kg Rear cabin floor: 310 kg

20. Rotor Blade Control Movement

For rigging information refer to Maintenance Manual

TCDS No.: UK.TC.R.00040 Issue: 3
Date: 06 April 2023 Page 9 of 74

21. Auxiliary Power Unit (APU)

n/a

22. Life-limited Parts

The AS 350 Master Servicing Manual, Chapter 4 'Airworthiness Limitations', originally approved by DGAC FR and subsequently by EASA, contains limitations which are mandatory

IV. Operating and Service Instructions

1. Flight Manual

AS 350 B Flight Manual, initially approved by DGAC FR on 27 October 1977, or later approved revision (reference: in French language).

2. Maintenance Manual

- AS 350 Master Servicing Manual
- AS 350 Maintenance Manual

Compatibility between optional items of equipment is described:

- from an installation aspect in the:
- "Master Servicing Recommendations",
- from an operational aspect in:

"Supplements" chapter of the Flight Manual.

3. Structural Repair Manual

AS 350 Repair Manual

4. Weight and Balance Manual

Refer to approved RFM

5. Illustrated Parts Catalogue

AS 350 Illustrated Parts Catalogue

6. Service Letters and Service Bulletins

As published by Aérospatiale, Eurocopter France, Eurocopter or Airbus Helicopters

7. Required Equipment

Refer to EASA-approved Rotorcraft Flight Manual and related supplements for other approved mandatory and optional equipment and Master Minimum Equipment List

V. Notes

1. Manufacturer's eligible serial numbers:

For AS 350 B: s/n 1003, and subsequent

For AS 350 D converted into AS 350 B, see Note 3

- 2. AS 350 D aircraft may be converted into AS 350 B by application of Service Bulletin 01.00.12.
- 3. The commercial designation is: Ecureuil.
- 4. Non-proprietary data contained in selected Special Conditions that are part of the Certification Basis are published in the 'Explanatory Note No: TCDS EASA.R.008'.

TCDS No.: UK.TC.R.00040

Issue: 3

Page 10 of 74

Section 2 AS 350D

- I. General
- 1. Type / Variant or Model

Type AS 350 Variant or Model AS 350 D

2. Airworthiness Category

Small Rotorcraft

3. Manufacturer

Airbus Helicopters

Aéroport International Marseille Provence

13725 Marignane CEDEX, France

4. Type Certificate Application Date to DGAC FR

28 March 1978

5. State of Design Authority

EASA

(pre EASA: DGAC, France)

6. Type Certificate Date by DGAC FR

4 July 1978

7. Type Certificate Number

UK.TC.R.00040

(former DGAC FR: 157)

8. Type Certificate Data Sheet Number

UK.TC.R.00040

(former DGAC FR: 157)

9. EASA Type Certification Date

28 September 2003,

in accordance with CR (EU) 1702/2003, Article 2, 3., (a),(i), 2nd

bullet, 1st indented bullet

- II. Certification Basis
- 1. Reference Date for determining the applicable requirements

For Airworthiness and Environmental Protection:

19 June 1974 (see II.3.)

for OSD elements: 17 February 2014

2. Airworthiness Requirements

FAR Part 27, Amdts. 1 to 10 included

TCDS No.: UK.TC.R.00040 Issue: 3
Date: 06 April 2023 Page 11 of 74

3. Special Conditions

See Note V.4

Complementary and Special Conditions defined in DGAC FR letters 6518, dated 17 August 1976 and 6437, dated 28 July 1977

4. Exemptions

None

Deviations

None

Equivalent Safety Findings

None

7. Environmental Protection Requirements

7.1 Noise Requirements

See TCDSN UK.TC.R.00040

7.2 Emission Requirements

n/a

8. Operational Suitability Data (OSD)

see SECTION 10 below

8.1 Master Minimum Equipment List (MMEL)

JAR-MMEL Amdt.1, dated 1 August 2005

8.2 Flight Crew Data (FCD)

CS-FCD Initial Issue 31 January 2014

III. Technical Characteristic and Operating Limitations

Type Design Definition

350A000000

2. Description

Main rotor: three (3) blades Tail rotor: two (2) blades

Fuselage: metal-sheet monocoque

Landing gear: skid type

Powerplant: one turbo-shaft engine.

3. Equipment

The approved items of equipment are listed in Airbus Helicopters document No. 350A044320. The basic required equipment specified in the applicable airworthiness regulations (see certification basis) must be installed on the aircraft at certification

time and at any time after certification.

TCDS No.: UK.TC.R.00040 Date: 06 April 2023

Issue: 3

4. Dimensions

4.1 Fuselage

Length: 10.93m

Width hull: 1.87m

3.14m Height:

4.2 Main Rotor

Diameter: 10.69m, 3 blades

4.3 Tail Rotor

Diameter: 1.83m, 2 blades

5. Engine

5.1 Model

Honeywell International Inc. (former: Lycoming Engines)

1 x Model LTS 101-600A-2

5.2 Type Certificate

FAA TC/TCDS n°: E5NE

DGAC FR TC/TCDS n°: M.IM 5

EASA TC/TCDS n°: EASA.IM.E.228

5.3 Limitiations

5.3.1 Installed Engine Limitations and Transmission Torque Limits

	Limit TQ on shaft [Nm]	Gas generator NG ** [%]	Min. guaranteed PWR * [kW]	Temperature T4 [°C]
Max. transient (5 sec)		105.6		843***
Max. TOP (5 min)	733	103.7	459	782
MCP	704	102.2	440	763

The installed engine limitations at MCP are: NG = 48 930 rpm, and T4 = 755°C

Notes: - Maximum T4 on take-off: 899°C***

- * ISA, ground level

- ** 100% = 47 866 rpm

- *** Max. operating time with temperature above 818°C: 12 sec.rpm

5.3.1 **Transmission Torque Limits**

Max. TQ: 101% (100% corresponds to 396 kW power output at 386 rpm MR speed)

6. Fluids (Fuel/ Oil/ Additives)

6.1 Fuel

Refer to approved RFM

6.2 Oil

Refer to approved RFM

TCDS No.: UK.TC.R.00040 Date: 06 April 2023 AW-DAW-TP-004 Version 1 dated 12 March 2021

Issue: 3

Page 13 of 74

6.3 Additives

Refer to approved RFM

7. Fluid Capacities

7.1 Fuel

Fuel tank capacity: 540 litres

Usable fuel: 538.7 litres, post AMS 07 0289 Unusable fuel: 1.3 litre, post AMS 07 0289

7.2 Oil

Engine: 4.0 litres

MGB: 6.5 litres (circuit included)

TGB: 0.33 litre

7.3 Coolant System Capacity

n/a

8. Air Speed Limitiations

VNE: 147 KIAS (272 km/h) from MSL up to 1083 ft (330 m).

- at higher altitudes, VNE reduced by 3.5 kt/1000 ft (20 km/h per

1000 m).

- at OAT between -30° C and -40° C, substract 10 kt (18.5 km/h)

from the above decreasing law

9. Rotor Speed Limitations

Power on:

Maximum 386 rpm

Minimum

380 rpm

Power off:

Maximum 424 rpm Minimum 320 rpm

(audio warning at 335 rpm)

10. Maximum Operating Altitude and Temperature

10.1 Altitude

TKOF/LDG: refer to approved RFM

En route: 15 000 ft (4575 m)

10.2 Temperature

Refer to approved RFM

11. Operating Limitations

VFR day

VFR night, when the additional equipment required by operational regulations is installed and serviceable. (For more information

refer to RFM)

TCDS No.: UK.TC.R.00040 Date: 06 April 2023

AW-DAW-TP-004 Version 1 dated 12 March 2021

Page 14 of 74

Issue: 3

12. Maximum Mass

1950kg

13. Centre of Gravity Range

Longitudinal C.G. limits Maximum forward limit:

3170 mm

Maximum rearward limit:

3550 mm up to 1300 kg

3430 mm for 1900 kg and up to 1950 kg.

Linear variation between the points

Lateral C.G Limits L.H. limit: 150 mm R.H. limit: 80 mm

14. Datum

Longitudinal: the datum plane (STA 0) is located at 3400 mm

forward of MRH centre line.

Lateral: aircraft symmetry plane

15. Levelling Means

Transmission deck

16. Minimum Flight Crew

1 pilot (right seat)

17. Maximum Passenger Seating Capacity

5

When fitted with the forward 2-place seat optional equipment, the maximum number of passengers is increased to six (pilot not included). This option is to be used in accordance with the corresponding RFMS

18. Passenger Emergency Exit

2 (two), one on each side of the passenger cabin

19. Maximum Baggage/Cargo Loads

Max. load in:

R.H. side hold: 100 kg L.H. side hold: 120 kg Rear hold: 80 kg

Forward cabin floor: 150 kg Rear cabin floor: 310 kg

20. Rotor Blade Control Movement

For rigging information refer to Maintenance Manual

21. Auxiliary Power Unit (APU)

n/a

TCDS No.: UK.TC.R.00040 Date: 06 April 2023

AW-DAW-TP-004 Version 1 dated 12 March 2021

Copies of this document are not controlled and printed copies only valid on date of print 23/04/2021.

22. Life-limited Parts

The AS 350 Master Servicing Manual, Chapter 4 'Airworthiness Limitations', originally approved by DGAC FR and subsequently by EASA, contains limitations which are mandatory.

IV. Operating and Service Instructions

1. Flight Manual

AS 350 D Flight Manual, initially approved by DGAC FR on 4 July 1978, or later approved revision (reference: in French language).

2. Maintenance Manual

- AS 350 Master Servicing Manual
- AS 350 Maintenance Manual

Compatibility between optional items of equipment is described:

- from an installation aspect in the:
- "Master Servicing Recommendations",
- from an operational aspect in:
- "Supplements" chapter of the Flight Manual.

3. Structural Repair Manual

AS 350 Repair Manual

4. Weight and Balance Manual

Refer to approved RFM

5. Illustrated Parts Catalogue

AS 350 Illustrated Parts Catalogue

6. Service Letters and Service Bulletins

As published by Aérospatiale, Eurocopter France, Eurocopter or Airbus Helicopters

7. Required Equipment

Refer to EASA-approved Rotorcraft Flight Manual and related supplements for other approved mandatory and optional equipment and Master Minimum Equipment List

V. Notes

1. Manufacturer's eligible serial numbers:

For AS 350 D: s/n 1028, and subsequent

For AS 350 C converted into AS 350 D, see Note 3

- 2. AS 350 C aircraft may be converted into AS 350 D by application of Service Bulletin 01.01.
- 3. The commercial designation is: AStar.
- 4. Non-proprietary data contained in selected Special Conditions that are part of the Certification Basis are published in the 'Explanatory Note No: TCDS EASA.R.008'. The document is not exhaustive.

TCDS No.: UK.TC.R.00040 Issue: 3
Date: 06 April 2023 Page 16 of 74

Section 3 AS 350 B1

- General
- 1. Type / Variant or Model

AS 350 Type AS 350 B1 Variant or Model

2. Airworthiness Category

Small Rotorcraft

Manufacturer

Airbus Helicopters

Aéroport International Marseille Provence

13725 Marignane CEDEX, France

4. Type Certificate Application Date to DGAC FR

13 December 1984

5. State of Design Authority

EASA

(pre EASA: DGAC, France)

6. Type Certificate Date by DGAC FR

9 January 1986

7. Type Certificate Number

UK.TC.R.00040

(former DGAC FR: 157)

8. Type Certificate Data Sheet Number

UK.TC.R.00040

(former DGAC FR: 157)

9. EASA Type Certification Date

28 September 2003,

in accordance with CR (EU) 1702/2003, Article 2, 3., (a),(i), 2nd

Page 17 of 74

bullet, 1st indented bullet

- II. Certification Basis
- Reference Date for determining the applicable requirements

For Airworthiness and Environmental Protection:

19 June 1974 (see II.3.)

for OSD elements:

17 February 2014

2. Airworthiness Requirements

FAR Part 27, Amdts. 1 to 10 included

TCDS No.: UK.TC.R.00040 Issue: 3

Date: 06 April 2023 AW-DAW-TP-004 Version 1 dated 12 March 2021

Copies of this document are not controlled and printed copies only valid on date of print 23/04/2021.

3. Special Conditions

See Note V.4

Complementary and Special Conditions defined in DGAC FR letters 6518, dated 17 August 1976 and 6437, dated 28 July 1977 and 53639, dated 25 June 1985

4. Exemptions

None

5. Deviations

None

6. Equivalent Safety Findings

None

7. Environmental Protection Requirements

7.1 Noise Requirements

See TCDSN UK.TC.R.00040

7.2 Emission Requirements

n/a

8. Operational Suitability Data (OSD)

see SECTION 10 below

8.1 Master Minimum Equipment List (MMEL)

JAR-MMEL Amdt.1, dated 1 August 2005

8.2 Flight Crew Data (FCD)

CS-FCD Initial Issue 31 January 2014

III. Technical Characteristic and Operating Limitations

1. Type Design Definition

Document 350A044455

2. Description

Main rotor: three (3) blades
Tail rotor: two (2) blades

Fuselage: metal-sheet monocoque

Landing gear: skid type

Powerplant: one turbo-shaft engine

Designed as a derivative of model AS 350 B.

3. Equipment

The approved items of equipment are listed in Airbus Helicopters document No. 350A044320. The basic required equipment specified in the applicable airworthiness regulations (see certification bases) must be installed on the aircraft at certification time and at every time after certification.

TCDS No.: UK.TC.R.00040 Date: 06 April 2023 Issue: 3

4. Dimensions

4.1 Fuselage

Length: 10.93m

Width hull: 1.87m

Height: 3.14m

4.2 Main Rotor

Diameter: 10.69m, 3 blades

4.3 Tail Rotor

Diameter: 1.86m, 2 blades

5. Engine

5.1 Model

Safran Helicopter Engines (former: Turbomeca)

1 x Model Arriel 1D

5.2 Type Certificate

TC/TCDS n°: EASA.E.073 (former DGAC FR n° M5)

5.3 Limitiations

5.3.1 Installed Engine Limitations and Transmission Torque Limits

	Limit TQ on shaft [Nm]	Gas generator NG ** [%]	Min. guaranteed PWR * [kW]	Temperature T4 [°C]
Max. transient (5 sec)		105.5		
Max. TOP (5 min)	830	101.2 830 100.8		845
MCP		98	450	795

Notes: - * ISA, ground level

- ** 100% = 51800 rpm

5.3.1 Transmission Torque Limits

Max. TQ:

- IAS 40 kt - 74 km/h, or higher: 94% - IAS below 40 kt - 74 km/h: 100%

100% TQ corresponds to:

- 488 kW power output at 394 rpm MR speed

- 478 kW power output at 386 rpm MR speed)

6. Fluids (Fuel/ Oil/ Additives)

6.1 Fuel

Refer to approved RFM

6.2 Oil

Refer to approved RFM

TCDS No.: UK.TC.R.00040

Date: 06 April 2023

AW-DAW-TP-004 Version 1 dated 12 March 2021

Issue: 3

Page 19 of 74

6.3 Additives

Refer to approved RFM

7. Fluid Capacities

7.1 Fuel

Fuel tank capacity: 540 litres

Usable fuel: 538.7 litres, post AMS 07 0289 Unusable fuel: 1.25 litre, post AMS 07 0289

7.2 Oil

Engine: 6.2 litres

MGB: 6.5 litres (circuit included)

TGB: 0.33 litre

7.3 Coolant System Capacity

n/a

Air Speed Limitiations

V_{NE} power-on:

- 155 KIAS (287 km/h) for $H_P = 0$

- at altitude, speed decreases by 3 kt/1000 ft (18 km/h/1000 m)

- in cold weather, for -30°C > OAT, subtract 10 kt (19 km/h) from the above V_{NE}.

V_{NE} power-off:

- 125 KIAS (231 km/h) for H_P=0

- at altitude, speed decreases by 3 kt/1000 ft (18 km/h/1000 m)

- in cold weather, substract the following values from the above

V_{NE}:

- 10 kt (19 km/h), for -20 $^{\circ}$ C > OAT > -30 $^{\circ}$ C

- 20 kt (37 km/h), for -30 $^{\circ}$ C > OAT, without V_{NE} being less than 65

KIAS (120 km/h).

9. Rotor Speed Limitations

Power on:

Maximum 394 rpm

Minimum 385 rpm

Power off:

Maximum 430 rpm Minimum 320 rpm (audio warning at 365 rpm)

10. Maximum Operating Altitude and Temperature

10.1 Altitude

TKOF/LDG: 14000ft PA (4267m) En route: 20000ft PA (6096 m)

TCDS No.: UK.TC.R.00040 Date: 06 April 2023 AW-DAW-TP-004 Version 1 dated 12 March 2021

Issue: 3

Refer to approved RFM

11. Operating Limitations

VFR day

VFR night, when the additional equipment required by operational regulations is installed and serviceable. (For more information refer to RFM)

12. Maximum Mass

2200kg

13. Centre of Gravity Range

Longitudinal C.G. limits Maximum forward limit: 3170 mm up to 2000 kg

Linear variation from 3170 mm to 3200 mm between

2000 kg and 2200 kg 3200 mm at 2200 kg Maximum rearward limit: 3500 mm up to 1200 kg

Linear variation from 3500 mm to 3430 mm between

1200 kg and 2200 kg 3430 mm at 2200 kg Lateral C.G Limits L.H. limit: 180 mm R.H. limit: 140 mm

14. Datum

Longitudinal: the datum plane (STA 0) is located at 3400 mm

forward of MRH centre line.

Lateral: aircraft symmetry plane

15. Levelling Means

Transmission deck

16. Minimum Flight Crew

1 pilot (right seat)

17. Maximum Passenger Seating Capacity

5

When the aircraft is fitted with the forward two-place seat optional equipment, the maximum number of passengers is increased to six (pilot not included). This option is to be used in accordance with the corresponding RFMS.

18. Passenger Emergency Exit

2 (two), one on each side of the passenger cabin

TCDS No.: UK.TC.R.00040 Date: 06 April 2023 Issue: 3

Page 21 of 74

19. Maximum Baggage/Cargo Loads

Max. load in:

R.H. side hold: 100 kg L.H. side hold: 120 kg Rear hold: 80 kg

Forward cabin floor: 150 kg Rear cabin floor: 310 kg

20. Rotor Blade Control Movement

For rigging information refer to Maintenance Manual

21. Auxiliary Power Unit (APU)

n/a

22. Life-limited Parts

The AS 350 Master Servicing Manual, Chapter 4 'Airworthiness Limitations', originally approved by DGAC FR and subsequently by EASA, contains limitations which are mandatory.

IV. Operating and Service Instructions

1. Flight Manual

AS 350 B1 Flight Manual, initially approved by DGAC FR on 9 January 1986, or later approved revision (reference: in French language).

2. Maintenance Manual

- AS 350 Master Servicing Manual
- AS 350 Maintenance Manual

Compatibility between optional items of equipment is described:

- from an installation aspect in the:
 "Master Servicing Recommendations",
- from an operational aspect in:

"Supplements" chapter of the Flight Manual.

3. Structural Repair Manual

AS 350 Repair Manual

4. Weight and Balance Manual

Refer to approved RFM

5. Illustrated Parts Catalogue

AS 350 Illustrated Parts Catalogue

6. Service Letters and Service Bulletins

As published by Aérospatiale, Eurocopter France, Eurocopter or Airbus Helicopters

TCDS No.: UK.TC.R.00040 Issue: 3
Date: 06 April 2023 Page 22 of 74

7. Required Equipment

Refer to EASA-approved Rotorcraft Flight Manual and related supplements for other approved mandatory and optional equipment and Master Minimum Equipment List

V. Notes

1. Manufacturer's eligible serial numbers:

For AS 350 B1: s/n 1822, and subsequent

- 2. The commercial designation is: Ecureuil.
- 3. Non-proprietary data contained in selected Special Conditions that are part of the Certification Basis are published in the 'Explanatory Note No: TCDS EASA.R.008'. The document is not exhaustive.

TCDS No.: UK.TC.R.00040 Issue: 3
Date: 06 April 2023 Page 23 of 74

Section 4 AS 350 B2

- I. General
- 1. Type / Variant or Model

Type AS 350 Variant or Model AS 350 B2

2. Airworthiness Category

Small Rotorcraft

Manufacturer

Airbus Helicopters

Aéroport International Marseille Provence

13725 Marignane CEDEX, France

For helicopters manufactured under license see subparagraph V.1

Eligible serial numbers

4. Type Certificate Application Date to DGAC FR

6 October 1988

5. State of Design Authority

EASA

(pre EASA: DGAC, France)

6. Type Certificate Date by DGAC FR

26 April 1989

7. Type Certificate Number

UK.TC.R.00040

(former DGAC FR: 157)

8. Type Certificate Data Sheet Number

UK.TC.R.00040

(former DGAC FR: 157)

9. EASA Type Certification Date

28 September 2003,

in accordance with CR (EU) 1702/2003, Article 2, 3., (a),(i), 2nd

Page 24 of 74

bullet, 1st indented bullet

II. Certification Basis

1. Reference Date for determining the applicable requirements

For Airworthiness and Environmental Protection:

19 June 1974 (see II.3.)

for OSD elements: 17 February 2014

2. Airworthiness Requirements

FAR Part 27, Amdts. 1 to 10 included

TCDS No.: UK.TC.R.00040 Issue: 3

Date: 06 April 2023

AW-DAW-TP-004 Version 1 dated 12 March 2021

Copies of this document are not controlled and printed copies only valid on date of print 23/04/2021.

3. Special Conditions

See Note V.4

Complementary and special conditions defined in letters 6518, dated 17 August 1976, 6437, dated 28 July 1977, and 53639, dated 25 June 1985 (see letter 53151/SFACT/TC, dated 9 February 1989). For aircraft equipped with VEMD major modification, as above plus Special Conditions on protection against the effects of High Intensity Radiated Fields (F-01 HIRF) and Lightning (F-02).

4. Exemptions

None

5. Deviations

None

Equivalent Safety Findings

Equivalent Safety Findings for Powerplant Instrument Markings

(F-05)

7. Environmental Protection Requirements

7.1 Noise Requirements

See TCDSN UK.TC.R.00040

7.2 Emission Requirements

n/a

8. Operational Suitability Data (OSD)

see SECTION 10 below

8.1 Master Minimum Equipment List (MMEL)

JAR-MMEL Amdt.1, dated 1 August 2005

8.2 Flight Crew Data (FCD)

CS-FCD Initial Issue 31 January 2014

III. Technical Characteristic and Operating Limitations

1. Type Design Definition

Document 350A044541

Description

Main rotor: three (3) blades Tail rotor: two (2) blades

Fuselage: metal-sheet monocoque

Landing gear: skid type

Powerplant: one turbo-shaft engine

Designed as a derivative of model AS 350 B1.

3. Equipment

The approved items of equipment are listed in Airbus Helicopters document No. 350A044320. The basic required equipment

TCDS No.: UK.TC.R.00040 Issue: 3 Date: 06 April 2023 Page 25 of 74

specified in the applicable airworthiness regulations (see certification bases) must be installed on the aircraft at certification time and at every time after certification.

4. Dimensions

4.1 Fuselage

Length: 10.93m

Width hull: 1.87m

3.14m Height:

4.2 Main Rotor

Diameter: 10.69m, 3 blades

4.3 Tail Rotor

Diameter: 1.86m, 2 blades

5. Engine

5.1 Model

Safran Helicopter Engines (former: Turbomeca)

1 x Model Arriel 1D1

5.2 Type Certificate

TC/TCDS n°: EASA.E.073 (former DGAC FR n° M5)

5.3 Limitiations

Installed Engine Limitations and Transmission Torque Limits

	Limit TQ on shaft [Nm]	B2 without VEMD Gas generator NG ** (Δ Ng) [%]	B2 with VEMD Gas generator NG ** (Δ Ng) [%]	Min. guaranteed PWR * [kW]	Temperature T4 [°C]
Max. transient (5 sec)		107.5 % (+6)	103.1 % (+1)		
Max. TOP (5 min)	830	without P2 air bleed (0) with P2 air bleed (- 0.6)	Automatic P2 derating by VEMD	478***	845
МСР		98% (-3.5)	98% (-4)	449	795

Notes: - * ISA, ground level

- ** 100% = 51800 rpm

- *** The mechanical power has been limited to this value taking the fuel flow limit into account.

Transmission Torque Limits 5.3.1

- Max. continuous TQ: 94%

- TKOF TQ range from 0 to 40 kt: 94% to 100%

- Max. TKOF TQ: 100%

TCDS No.: UK.TC.R.00040

Issue: 3

Date: 06 April 2023

Page 26 of 74 AW-DAW-TP-004 Version 1 dated 12 March 2021

- Max. transient TQ (5s): 107%

100% TQ corresponds to: 478 kW at 386 rpm MR speed

6. Fluids (Fuel/ Oil/ Additives)

6.1 Fuel

Refer to approved RFM

6.2 Oil

Refer to approved RFM

6.3 Additives

Refer to approved RFM

7. Fluid Capacities

7.1 Fuel

Fuel tank capacity: 540 litres

Usable fuel: 538.7 litres, post AMS 07 0289 Unusable fuel: 1.3 litre, post AMS 07 0289

7.2 Oil

Engine: 5.2 litres

MGB: 6.5 litres (circuit included)

TGB: 0.33 litre

7.3 Coolant System Capacity

n/a

8. Air Speed Limitiations

V_{NE} power-on:

- 155 KIAS (287 km/h) for $H_P = 0$

- at altitude, speed decreases by 3 kt/1000 ft (18 km/h/1000 m)

- in cold weather, for -30°C > OAT, subtract 10 kt (19 km/h) from the above V_{NE} .

V_{NE} power-off:

- 125 KIAS (231 km/h) for H_P=0

- at altitude, speed decreases by 3 kt/1000 ft (18 km/h/1000 m)

- in cold weather, substract the following values from the above

V_{NE}:

- 10 kt (19 km/h), for -20 $^{\circ}$ C > OAT > -30 $^{\circ}$ C

- 20 kt (37 km/h), for -30°C > OAT, without V_{NE} being less than 65

KIAS (120 km/h).

9. Rotor Speed Limitations

Power on:

Maximum 394 rpm
Minimum 385 rpm

Power off:

TCDS No.: UK.TC.R.00040 Date: 06 April 2023 Issue: 3 Page 27 of 74

430 rpm Maximum

(audio warning above 410 rpm)

320 rpm Minimum (audio warning at 360 rpm)

10. Maximum Operating Altitude and Temperature

10.1 Altitude

TKOF/LDG: Refer to approved RFM

En route: 20000ft PA (6096 m)

10.2 Temperature

Refer to approved RFM

11. Operating Limitations

VFR day

VFR night, when the additional equipment required by operational regulations is installed and serviceable. (For more information refer to RFM). Flight in falling snow: refer to approved RFM (For more information refer to approved RFM)

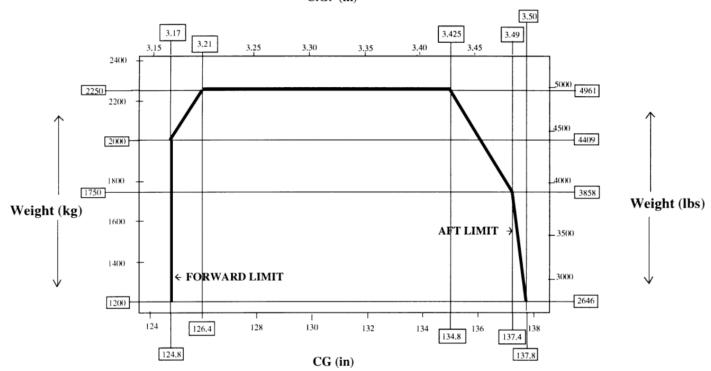
12. Maximum Mass

2250kg

13. Centre of Gravity Range

Longitudinal C.G. Limits

C.G. (m)



Lateral C.G. Limits

L.H. limit: 180 mm

R.H. limit: 140 mm

TCDS No.: UK.TC.R.00040 Date: 06 April 2023 AW-DAW-TP-004 Version 1 dated 12 March 2021 Issue: 3

Page 28 of 74

14. Datum

Longitudinal: the datum plane (STA 0) is located at 3400 mm

forward of MRH centre line.

Lateral: aircraft symmetry plane

15. Levelling Means

Transmission deck

16. Minimum Flight Crew

1 pilot (right seat)

17. Maximum Passenger Seating Capacity

5

When the aircraft is fitted with the forward two-place seat optional equipment, the maximum number of passengers is increased to six (pilot not included). This option is to be used in accordance with the corresponding RFMS.

18. Passenger Emergency Exit

2 (two), one on each side of the passenger cabin

19. Maximum Baggage/Cargo Loads

Max. load in:

R.H. side hold: 100 kg L.H. side hold: 120 kg

Rear hold: 80 kg

Forward cabin floor: 150 kg Rear cabin floor: 310 kg

20. Rotor Blade Control Movement

For rigging information refer to Maintenance Manual

21. Auxiliary Power Unit (APU)

n/a

22. Life-limited Parts

The AS 350 Master Servicing Manual, Chapter 4 'Airworthiness Limitations', originally approved by DGAC FR and subsequently by EASA, contains limitations which are mandatory.

IV. Operating and Service Instructions

1. Flight Manual

AS 350 B2 Flight Manual, approved by DGAC FR on 26 April 1989, or later approved revision (reference: in French language).

For VEMD major modification:

AS 350 B2 (VEMD) Flight Manual, approved under ref. EASA.R.C 01396 on 22 November 2006, or later approved revision

(reference: in English language)

AS 350 B2 (VEMD) Flight Manual, approved under ref. 10029919 on 3 May 2010, or later approved revision (reference: in French

language)

TCDS No.: UK.TC.R.00040 Issue: 3

Date: 06 April 2023 AW-DAW-TP-004 Version 1 dated 12 March 2021 Page 29 of 74

2. Maintenance Manual

- AS 350 Master Servicing Manual
- AS 350 Maintenance Manual

Compatibility between optional items of equipment is described:

- from an installation aspect in the:
- "Master Servicing Recommendations",
- from an operational aspect in:
- "Supplements" chapter of the Flight Manual.
- 3. Structural Repair Manual

AS 350 Repair Manual

4. Weight and Balance Manual

Refer to approved RFM

5. Illustrated Parts Catalogue

AS 350 B2 Illustrated Parts Catalogue

6. Service Letters and Service Bulletins

As published by Aérospatiale, Eurocopter France, Eurocopter or Airbus Helicopters

7. Required Equipment

Refer to EASA-approved Rotorcraft Flight Manual and related supplements for other approved mandatory and optional equipment and Master Minimum Equipment List

Page 30 of 74

V. Notes

1. Manufacturer's eligible serial numbers:

For AS 350 B2: s/n 2100, and subsequent.

For AS 350 B2 with VEMD major modification: s/n 4129, and subsequent.

- AS 350 B1 converted into AS 350 B2 by application by application of Service Bulletin n° 01.26 or 01.00.26
- AS 350 B aircraft converted into AS 350 B2 by application of Service Bulletin n° 01.00.51
- AS 350 BA aircraft converted into AS 350 B2 by application of Service Bulletin n° 01.00.50 or Service Bulletin n° 01.90.61

The aircraft, the s/n of which are listed in Airbus Helicopters document:

- L102-001 are manufactured under Helibras license;
- L 102-002 are manufactured under AE-MS license.
- 2. The commercial designation is: Ecureuil.
- Non-proprietary data contained in selected Special Conditions and Equivalent Safety Findings that are part of the Certification Basis are published in the 'Explanatory Note No: TCDS EASA.R.008'. The document is not exhaustive.

TCDS No.: UK.TC.R.00040 Issue: 3

Date: 06 April 2023 AW-DAW-TP-004 Version 1 dated 12 March 2021

Copies of this document are not controlled and printed copies only valid on date of print 23/04/2021.

Section 5 AS 350 BA

I. General

1. Type / Variant or Model

Type AS 350 Variant or Model AS 350 BA

2. Airworthiness Category

Small Rotorcraft

3. Manufacturer

Airbus Helicopters

Aéroport International Marseille Provence

13725 Marignane CEDEX, France

For helicopters manufactured under license see subparagraph V.1

Eligible serial numbers

4. Type Certificate Application Date to DGAC FR

17 May 1991

5. State of Design Authority

EASA

(pre EASA: DGAC, France)

6. Type Certificate Date by DGAC FR

26 November 1991

7. Type Certificate Number

UK.TC.R.00040

(former DGAC FR: 157)

8. Type Certificate Data Sheet Number

UK.TC.R.00040

(former DGAC FR: 157)

9. EASA Type Certification Date

28 September 2003,

in accordance with CR (EU) 1702/2003, Article 2, 3., (a),(i), 2nd

Page 31 of 74

bullet, 1st indented bullet

II. Certification Basis

1. Reference Date for determining the applicable requirements

For Airworthiness and Environmental Protection:

19 June 1974 (see II.3.)

for OSD elements: 17 February 2014

2. Airworthiness Requirements

FAR Part 27, Amdts. 1 to 10 included

TCDS No.: UK.TC.R.00040 Issue: 3

Date: 06 April 2023

3. Special Conditions

Complementary and special conditions defined in letters 6518, dated 17 August 1976, 6437, dated 28 July 1977, and 53639, dated 25 June 1985 (see letter 53881, dated 14 August 1991).

4. Exemptions

None

5. **Deviations**

None

6. Equivalent Safety Findings

None

7. Environmental Protection Requirements

7.1 Noise Requirements

See TCDSN UK.TC.R.00040

7.2 Emission Requirements

n/a

8. Operational Suitability Data

See Section 10 below

7.1 Master Minimum Equipment List (MMEL)

JAR-MMEL Amdt.1, dated 1 August 2005

7.2 Flight Crew Data (FCD)

CS-FCD Initial Issue 31 January 2014

III. Technical Characteristic and Operating Limitations

1. Type Design Definition

Documents 350A044685

2. Description

Main rotor: three (3) blades Tail rotor: two (2) blades

Fuselage: metal-sheet monocoque

Landing gear: skid type

Powerplant: one turbo-shaft engine

Designed as a derivative of models AS 350 B1 and AS 350 B2.

3. Equipment

The basic required equipment specified in the applicable airworthiness regulations (see certification bases) must be installed on the aircraft at certification time and at every time after certification.

Date: 06 April 2023

TCDS No.: UK.TC.R.00040

Page 32 of 74

Issue: 3

4. Dimensions

4.1 Fuselage

Length: 10.93m

Width hull: 1.87m

Height: 3.14m

4.2 Main Rotor

Diameter: 10.69m, 3 blades

4.3 Tail Rotor

Diameter: 1.86m, 2 blades

5. Engine

5.1 Model

Safran Helicopter Engines (former: Turbomeca)

1 x Model Arriel 1B

5.2 Type Certificate

TC/TCDS n°: EASA.E.073 (former DGAC FR n° M5)

5.3 Limitiations

5.3.1 Installed Engine Limitations and Transmission Torque Limits

	Limit TQ on shaft [Nm]	Gas generator NG ** [%]	Min. guaranteed PWR * [kW]	Temperature T4 [°C]
Max. transient (5 sec)	reserved	105		
Max. TOP (5 min)	rocomicad	100	478	810
МСР	reserved	98	440	775

Notes: - * ISA, ground level

- ** 100% = 51800 rpm

- Max . T4 starting: 840°C

5.3.2 Transmission Torque Limits

Max. TQ:

- IAS 40 kt - 74 km/h, or higher: 83%

- IAS below 40 kt - 74 km/h: 88%

100% TQ corresponds to 478 kW power output at 386 rpm MR speed

6. Fluids (Fuel/ Oil/ Additives)

6.1 Fuel

Refer to approved RFM

6.2 Oil

Refer to approved RFM

TCDS No.: UK.TC.R.00040 Date: 06 April 2023 Issue: 3

Page 33 of 74

Refer to approved RFM

7. Fluid Capacities

7.1 Fuel

Fuel tank capacity: 540 litres

Usable fuel: 538.7 litres, post AMS 07 0289 Unusable fuel: 1.3 litre, post AMS 07 0289

7.2 Oil

Engine: 5.2 litres

MGB: 6.5 litres (circuit included)

TGB: 0.33 litre

7.3 Coolant System Capacity

n/a

Air Speed Limitiations

V_{NE} power-on:

- 155 KIAS (287 km/h) for PA =0

- at altitude, speed decreases by 3 kt/1000 ft (18 km/h/1000 m)

- in cold weather, for -30°C > OAT, subtract 10 kt (19 km/h) from the above V_{NE}.

V_{NE} power-off:

- 125 KIAS (231 km/h) for PA=0

- at altitude, speed decreases by 3 kt/1000 ft (18 km/h/1000 m)

- in cold weather, substract the following values from the above

V_{NE}:

- 10 kt (19 km/h), for -20 $^{\circ}$ C > OAT > -30 $^{\circ}$ C

- 20 kt (37 km/h), for -30°C > OAT, without V_{NE} being less than 65

KIAS (120 km/h).

9. Rotor Speed Limitations

Power on:

Maximum 394 rpm

Minimum 385 rpm

Power off:

Maximum 430 rpm

(audio warning above 410 rpm)

320 rpm Minimum

(audio warning at 360 rpm)

10. Maximum Operating Altitude and Temperature

10.1 Altitude

TKOF/LDG: Refer to approved RFM

En route: 16000ft PA (4875 m)

TCDS No.: UK.TC.R.00040 Date: 06 April 2023 AW-DAW-TP-004 Version 1 dated 12 March 2021 Issue: 3

Page 34 of 74

10.2 Temperature

Refer to approved RFM

11. Operating Limitations

VFR day

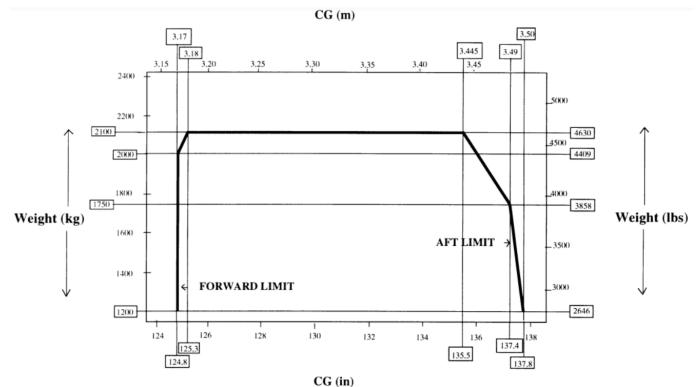
VFR night, when the additional equipment required by operational regulations is installed and serviceable. (For more information refer to RFM)

12. Maximum Mass

2100kg

13. Centre of Gravity Range

Longitudinal C.G. Limits



Lateral C.G. Limits

L.H. limit: 180 mm

R.H. limit: 140 mm

14. Datum

Longitudinal: the datum plane (STA 0) is located at 3400 mm

forward of MRH centre line.

Lateral: aircraft symmetry plane

15. Levelling Means

Transmission deck

16. Minimum Flight Crew

1 pilot (right seat)

17. Maximum Passenger Seating Capacity

5

TCDS No.: UK.TC.R.00040 Date: 06 April 2023 Issue: 3

AW-DAW-TP-004 Version 1 dated 12 March 2021

Page 35 of 74

When the aircraft is fitted with the forward two-place seat optional equipment, the maximum number of passengers is increased to six (pilot not included). This option is to be used in accordance with the corresponding RFMS.

18. Passenger Emergency Exit

2 (two), one on each side of the passenger cabin

19. Maximum Baggage/Cargo Loads

Max. load in:

R.H. side hold: 100 kg L.H. side hold: 120 kg Rear hold: 80 kg

Forward cabin floor: 150 kg Rear cabin floor: 310 kg

20. Rotor Blade Control Movement

For rigging information refer to Maintenance Manual

21. Auxiliary Power Unit (APU)

n/a

22. Life-limited Parts

The AS 350 Master Servicing Manual, Chapter 4 'Airworthiness Limitations', originally approved by DGAC FR and subsequently by EASA, contains limitations which are mandatory.

IV. Operating and Service Instructions

1. Flight Manual

AS 350 BA Flight Manual, approved by DGAC FR on 26 November 1991, or later approved revision (reference: in French language)

2. Maintenance Manual

- AS 350 Master Servicing Manual
- AS 350 Maintenance Manual

Compatibility between optional items of equipment is described:

Issue: 3

- from an installation aspect in the:
- "Master Servicing Recommendations",
- from an operational aspect in:

"Supplements" chapter of the Flight Manual.

3. Structural Repair Manual

AS 350 Repair Manual

4. Weight and Balance Manual

Refer to approved RFM

5. Illustrated Parts Catalogue

AS 350 Illustrated Parts Catalogue

TCDS No.: UK.TC.R.00040 Date: 06 April 2023 Page 36 of 74

6. Service Letters and Service Bulletins

As published by Aérospatiale, Eurocopter France, Eurocopter or Airbus Helicopters

7. Required Equipment

Refer to EASA-approved Rotorcraft Flight Manual and related supplements for other approved mandatory and optional equipment and Master Minimum Equipment List

V. Notes

1. Manufacturer's eligible serial numbers:

For AS 350 BA: s/n 2588, and subsequent.

- AS 350 B aircraft converted into AS 350 BA by application of Service Bulletin n° 01.00.35
- AS 350 D aircraft converted into AS 350 BA by application of Service Bulletin n° 01.00.40

The aircraft, the s/n of which are listed in Airbus Helicopters document:

- L102-001 are manufactured under Helibras license;
- L102-002 are manufactured under AE-MS license..
- The commercial designation is: Ecureuil.
- 3. Non-proprietary data contained in selected Special Conditions that are part of the Certification Basis are published in the 'Explanatory Note No: TCDS EASA.R.008'. The document is not exhaustive.

TCDS No.: UK.TC.R.00040 Issue: 3
Date: 06 April 2023 Page 37 of 74

Section 6 AS 350 BB

I. General

1. Type / Variant or Model

Type AS 350 Variant or Model AS 350 BB

2. Airworthiness Category

Small Rotorcraft

3. Manufacturer

Airbus Helicopters

Aéroport International Marseille Provence

13725 Marignane CEDEX, France

For helicopters manufactured under license see subparagraph V.1

Eligible serial numbers

4. Type Certificate Application Date to DGAC FR

23 July 1996

5. State of Design Authority

EASA

(pre EASA: DGAC, France)

6. Type Certificate Date by DGAC FR

15 November 1996

7. Type Certificate Number

UK.TC.R.00040

(former DGAC FR: 157)

8. Type Certificate Data Sheet Number

UK.TC.R.00040

(former DGAC FR: 157)

9. EASA Type Certification Date

28 September 2003,

in accordance with CR (EU) 1702/2003, Article 2, 3., (a),(i), 2nd

bullet, 1st indented bullet

II. Certification Basis

1. Reference Date for determining the applicable requirements

For Airworthiness and Environmental Protection:

19 June 1974 (see II.3.)

for OSD elements:

17 February 2014

2. Airworthiness Requirements

FAR Part 27, Amdts. 1 to 10 included

TCDS No.: UK.TC.R.00040 Issue: 3

Date: 06 April 2023 Page 38 of 74

3. Special Conditions

Complementary and special conditions defined in letters 6518, dated 17 August 1976, 6437, dated 28 July 1977, and 53639,

dated 25 June 1985.

Exemptions

None

5. **Deviations**

None

6. Equivalent Safety Findings

None

7. Environmental Protection Requirements

7.1 Noise Requirements

See TCDSN UK.TC.R.00040

7.2 Emission Requirements

n/a

Operational Suitability Data

See Section 10 below

8.1 Master Minimum Equipment List (MMEL)

JAR-MMEL Amdt.1, dated 1 August 2005

8.2 Flight Crew Data (FCD)

CS-FCD Initial Issue 31 January 2014

III. Technical Characteristic and Operating Limitations

1. Type Design Definition

350A044825

2. Description

Main rotor: three (3) blades Tail rotor: two (2) blades

Fuselage: metal-sheet monocoque

Landing gear: skid type

Powerplant: one turbo-shaft engine

3. Equipment

The approved items of equipment are listed in Airbus Helicopters document n° 350A044320. The basic required equipment specified in the applicable airworthiness regulations (see certification bases) must be installed on the aircraft at certification

time and at every time after certification.

TCDS No.: UK.TC.R.00040 Date: 06 April 2023

AW-DAW-TP-004 Version 1 dated 12 March 2021

Copies of this document are not controlled and printed copies only valid on date of print 23/04/2021.

4. Dimensions

4.1 Fuselage

Length: 10.93m

Width hull: 1.87m

Height: 3.14m

4.2 Main Rotor

Diameter: 10.69m, 3 blades

4.3 Tail Rotor

Diameter: 1.86m, 2 blades

5. Engine

5.1 Model

Safran Helicopter Engines (former: Turbomeca)

1 x Model Arriel 1D1 (with TU221)

5.2 Type Certificate

TC/TCDS n°: EASA.E.073 (former DGAC FR n° M5)

5.3 Limitiations

5.3.1 Installed Engine Limitations and Transmission Torque Limits

	Limit TQ on shaft [Nm]	Gas generator NG ** [%]	Min. guaranteed PWR * [kW]	Temperature T4 ***[°C]
Max. transient (5 sec)		105.7		
Max. TOP (5 min)	reserved	98.5	478	845
MCP		96.5	428	795

Notes: - * ISA, ground level

- ** Min. stabilised rating: 67% - 100% = 51800 rpm

- *** Max. transient during starting: 865°C

5.3.2 Transmission Torque Limits

- Max. continuous: 88% for IAS < 60 kt

83% for IAS ≥ 60 kt

- Max. transient: 107% for IAS < 40 kt

88% TQ corresponds to 420 kW power output at 386 rpm MR speed,

or, 429 kW at 394 rpm MR speed.

6. Fluids (Fuel/ Oil/ Additives)

6.1 Fuel

Refer to approved RFM

6.2 Oil

Refer to approved RFM

TCDS No.: UK.TC.R.00040
Date: 06 April 2023
AW-DAW-TP-004 Version 1 dated 12 March 2021

Refer to approved RFM

7. Fluid Capacities

7.1 Fuel

Fuel tank capacity: 540 litres

Usable fuel: 538.7 litres, post AMS 07 0289 Unusable fuel: 1.3 litre, post AMS 07 0289

7.2 Oil

Engine: 5.2 litres

MGB: 6.5 litres (circuit included)

TGB: 0.33 litre

7.3 Coolant System Capacity

n/a

Air Speed Limitiations

V_{NE} power-on:

- 155 KIAS (287 km/h) for PA =0

- at altitude, speed decreases by 3 kt/1000 ft (18 km/h/1000 m)

- in cold weather, for -30°C > OAT, subtract 10 kt (19 km/h) from the above V_{NE}.

V_{NE} power-off:

- 125 KIAS (231 km/h) for PA=0

- at altitude, speed decreases by 3 kt/1000 ft (18 km/h/1000 m)

- in cold weather, substract the following values from the above

V_{NE}:

- 10 kt (19 km/h), for -20 $^{\circ}$ C > OAT > -30 $^{\circ}$ C

- 20 kt (37 km/h), for -30°C > OAT, without V_{NE} being less than 65

KIAS (120 km/h).

9. Rotor Speed Limitations

Power on:

Maximum 394 rpm

Minimum 385 rpm

Power off:

Maximum 430 rpm

(audio warning above 410 rpm)

320 rpm Minimum (audio warning at 360 rpm)

10. Maximum Operating Altitude and Temperature

10.1 Altitude

TKOF/LDG: Refer to approved RFM

En route: 16000ft PA (4875 m)

TCDS No.: UK.TC.R.00040 Date: 06 April 2023 AW-DAW-TP-004 Version 1 dated 12 March 2021

Refer to approved RFM

11. Operating Limitations

VFR day

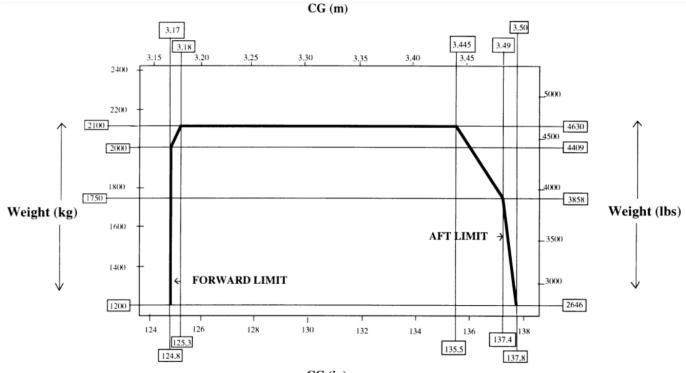
VFR night, when the additional equipment required by operational regulations is installed and serviceable. (For more information refer to RFM)

12. Maximum Mass

2100kg

13. Centre of Gravity Range

Longitudinal C.G. Limits



CG (in)

Lateral C.G. Limits

L.H. limit: 180 mm

R.H. limit: 140 mm

14. Datum

Longitudinal: the datum plane (STA 0) is located at 3400 mm

forward of MRH centre line.

Lateral: aircraft symmetry plane

15. Levelling Means

Transmission deck

16. Minimum Flight Crew

1 pilot (right seat)

17. Maximum Passenger Seating Capacity

5

TCDS No.: UK.TC.R.00040 Date: 06 April 2023

When the aircraft is fitted with the forward two-place seat optional equipment, the maximum number of passengers is increased to six (pilot not included). This option is to be used in accordance with the corresponding RFMS.

18. Passenger Emergency Exit

2 (two), one on each side of the passenger cabin

19. Maximum Baggage/Cargo Loads

Max. load in:

R.H. side hold: 100 kg L.H. side hold: 120 kg Rear hold: 80 kg

Forward cabin floor: 150 kg Rear cabin floor: 310 kg

20. Rotor Blade Control Movement

For rigging information refer to Maintenance Manual

21. Auxiliary Power Unit (APU)

n/a

22. Life-limited Parts

The AS 350 Master Servicing Manual, Chapter 4 'Airworthiness Limitations', originally approved by DGAC FR and subsequently by EASA, contains limitations which are mandatory.

IV. Operating and Service Instructions

1. Flight Manual

AS 350 BB Flight Manual, approved by DGAC FR on 15 November 1996, or later approved revision (reference: in French language)

2. Maintenance Manual

- AS 350 Master Servicing Manual
- AS 350 Maintenance Manual

Compatibility between optional items of equipment is described:

- from an installation aspect in the:
- "Master Servicing Recommendations",
- from an operational aspect in:
- "Supplements" chapter of the Flight Manual.

3. Structural Repair Manual

AS 350 Repair Manual

4. Weight and Balance Manual

Refer to approved RFM

5. Illustrated Parts Catalogue

AS 350 Illustrated Parts Catalogue

TCDS No.: UK.TC.R.00040 Date: 06 April 2023 Issue: 3 Page 43 of 74

6. Service Letters and Service Bulletins

As published by Aérospatiale, Eurocopter France, Eurocopter or Airbus Helicopters

Required Equipment

Refer to EASA-approved Rotorcraft Flight Manual and related supplements for other approved mandatory and optional equipment and Master Minimum Equipment List

V. Notes

Manufacturer's eligible serial numbers:

For AS 350 BB: s/n 2945, and subsequent.

- The commercial designation is: Ecureuil.
- Non-proprietary data contained in selected Special Conditions that are part of the Certification Basis are published in the 'Explanatory Note No: TCDS EASA.R.008'. The document is not exhaustive.

TCDS No.: UK.TC.R.00040 Issue: 3 Date: 06 April 2023 Page 44 of 74

Section 7 AS 350 B3

- I. General
- 1. Type / Variant or Model

Type AS 350 Variant or Model AS 350 B3

2. Airworthiness Category

Small Rotorcraft

Manufacturer

Airbus Helicopters

Aéroport International Marseille Provence

13725 Marignane CEDEX, France

For helicopters manufactured under license see subparagraph V.1

Eligible serial numbers

4. Type Certificate Application Date to DGAC FR

14 October 1996

5. State of Design Authority

EASA

(pre EASA: DGAC, France)

6. Type Certificate Date by DGAC FR

24 December 1997

7. Type Certificate Number

UK.TC.R.00040

(former DGAC FR: 157)

8. Type Certificate Data Sheet Number

UK.TC.R.00040

(former DGAC FR: 157)

9. EASA Type Certification Date

28 September 2003,

in accordance with CR (EU) 1702/2003, Article 2, 3., (a),(i), 2nd

Page 45 of 74

bullet, 1st indented bullet

- II. Certification Basis
- 1. Reference Date for determining the applicable requirements

For Airworthiness and Environmental Protection:

19 June 1974 (see II.3.)

for OSD elements:

17 February 2014

TCDS No.: UK.TC.R.00040 Issue: 3

Date: 06 April 2023 AW-DAW-TP-004 Version 1 dated 12 March 2021

Copies of this document are not controlled and printed copies only valid on date of print 23/04/2021.

2. Airworthiness Requirements

2.1

FAR Part 27, Amdts. 1 to 10 included

2.2 For a/c incorporating mod. OP-3369 (2 370 kg weight extension), and/or, mod. OP-4305 (Arriel 2D engine installation)

As above (2.1) with the following requirements of CS 27, first issue, dated 14 November 2003 to replace the same numbered paragraphs of FAR 27: 27.1; 27.21; 27.25; 27.27; 27.33; 27.45; 27.51; 27.65; 27.71; 27.73; 27.75; 27.79; 27.141; 27.143; 27.173; 27.175; 27.177; 27.241; 27.301; 27.303; 27.305; 27.307; 27.309; 27.321; 27.337; 27.339; 27.341; 27.351; 27.471; 27.473; 27.501; 27.505; 27.521; 27.547; 27.549; 27.563 (b); 27.571; 27.602; 27.661; 27.663; 27.695; 27.723; 27.725; 27.727; 27.737; 27.751; 27.753; 27.801 (b),(d); 27.927 (c); 27.1041; 27.1043; 27.1045; 27.1301; 27.1501; 27.1519; 27.1529; 27.1581; 27.1583; 27.1585; 27.1587; 27.1589.

2.3 For a/c incorporating mod. OP-4605 (installation of a fuel system improving crashworthiness)

As above (2.2) with requirement CS 27.561 (c) Amdt. 3, dated 11 December 2012 replacing same numbered paragraph of FAR 27 for the following elements of the fuel tank lower structure, affected by this modification: cradles, longitudinal beams, X-stops and rods (C-03).

2.4 For a/c incorporating mod. 07.20034 (installation of a fuel system crash resistance compatible with swing installation)

As above (2.3) amended by the following additional or alternative airworthiness requirements CS-27 Amdt. 3, dated 11 December 2012: 27.863, 27.901 (b)(5), 27.952, 27.963 (e)(f)(g)(h), 27.967, 27.973, 27.975 (b) for the fuel system and airframe structure/fuel system interfaces.

3. Special Conditions

3.1

Complementary and special conditions defined n DGAC FR letter 971726, dated 3 April 1997.

- -Rechargeable Lithium batteryinstallations (F-24),
- -Lightweight Data Recorder installation(F-25).
- 3.2 For a/c incorporating mod. OP-3369 (2 370 kg weight extension)

As above (3.1)

3.3 For a/c incorporating mod. OP-4305 (Arriel 2D engine installation) and/or mod. OP-4605 (installation of a fuel system improving crashworthiness) and/or mod. 07.20034 (installation of a fuel system crash resistance compatible with swing installation)

as above (3.2) and:

- Part 21.A.21 (d) taking precedence over "Complementary Condition" CC 27.903 (a) in Appendix 1 to DGAC letter 971726,
- Power plant control (E-02 (X1)) replacing Special Condition B.1. in Appendix 2 to DGAC letter 971726,
- Structure protection against lightning (D-01 (X1)) replacing Special Condition D.1. in Appendix 2 to DGAC letter 971726,

TCDS No.: UK.TC.R.00040 Issue: 3
Date: 06 April 2023 Page 46 of 74

- Protection from effects of HIRF (F-01 (X1)) replacing Special Condition E1 in Appendix 3 to DGAC letter 971726,
- Immunity from effects of lightning (F-02 (X1)) replacing Special Condition E2 per Appendix 3 to DGAC letter 971726,
- Rotor drive system endurance test for HIP (E-01 (X1)

4. Exemptions

None

5. Deviations

None

6. Equivalent Safety Findings

Powerplant Instrument Markings (G-01 (X1)) for a/c incorporating MOD OP-4305 (Arriel 2D engine installation)

7. Environmental Protection Requirements

7.1 Noise Requirements

See TCDSN UK.TC.R.00040

7.2 Emission Requirements

n/a

8. Operational Suitability Data

See Section 10 below

8.1 Master Minimum Equipment List (MMEL)

JAR-MMEL Amdt.1, dated 1 August 2005

8.2 Flight Crew Data (FCD)

CS-FCD Initial Issue 31 January 2014

III. Technical Characteristic and Operating Limitations

1. Type Design Definition

Document 350A044805

Document 350A045426 for aircraft incorporating modification OP-

3369 (2 370 kg weight extension).

Document 350A047343 for aircraft incorporating modification OP-

4305 (Arriel 2D engine installation)

2. Description

Main rotor: three (3) blades

Tail rotor: two (2) blades

Fuselage: metal-sheet monocoque

Landing gear: skid type

Powerplant: one turbo-shaft engine

Designed as a derivative of model AS 350 B2.

TCDS No.: UK.TC.R.00040

Date: 18 November 2022

AW-DAW-TP-004 Version 1 dated 12 March 2021

3. Equipment

The approved items of equipment are listed in Airbus Helicopters document No. 350A044320. The basic required equipment specified in the applicable airworthiness regulations (see certification bases) must be installed on the aircraft at certification time and at every time after certification.

4. Dimensions

4.1 Fuselage

Length: 10.93m

Width hull: 1.87m

Height: 3.14m

4.2 Main Rotor

Diameter: 10.69m, 3 blades

4.3 Tail Rotor

Diameter: 1.86m, 2 blades

5. Engine

5.1 Model

Safran Helicopter Engines (former: Turbomeca)

1 x Model Arriel 2B, or,

1 x Model Arriel 2B1, or,

1 x Model Arriel 2D

5.2 Type Certificate

Same TC/TCDS for the 3 engines models, n°: EASA.E.001 (former DGAC FR n° M19)

5.3 Limitiations

5.3.1 Installed Engine Limitations and Transmission Torque Limits

On AS 350 B3 Arriel 2B (before modifications AMS 072803 and 072808):

	Limit TQ on shaft [Nm]	Gas generator NG ** (Δ Ng) [%]	Min. guaranteed PWR * [kW]	Temperature T4 ***[°C]
Max. transient (5 sec)		102.3 % (+1)		
Max. TOP (5 min)	853	101.1 (0)	535	915
МСР	716	94.8 (-4) V _i > 70 kt 97.1 (-4) V _i < 70 kt	450	849

On AS 350 B3 Arriel 2B (after modifications AMS 072803 and 072808), and on AS 350 B3 Arriel 2B1:

	Limit TQ on	Gas generator	Min. guaranteed	Temperature
	shaft [Nm]	NG ** (Δ Ng) [%]	PWR * [kW]	T4 ***[°C]
Max. transient (5 sec)		102.3 (+1)		

TCDS No.: UK.TC.R.00040 Date: 18 November 2022 Issue: 2

Page 48 of 74

Max. TOP (5 min)	853	101.1 (0)	535	915
MCP	791	97.1 (-4)	497	849

Notes: - * ISA, ground level at 386 rpm MR speed

- ** 100% = 52 110 rpm – with neither electrical nor P2 bleed, ISA ground level

On AS 350 B3 Arriel 2D ****:

	Limit TQ on shaft [Nm]	Gas generator NG *** (Δ Ng) [%]	Min. guaranteed PWR * [kW]	Temperature T4 ***[°C]
Max. transient (20 sec)		101.9 (+1)		
Max. TOP (5 min)				
Max. TOP/HIP (30 min) *****	853	100.9 (0)	535	949
МСР	791	98.0 (-4)	497	905

Notes: - * ISA, ground level at 386 rpm MR speed.

- ** 100% = 52 110 rpm.
- *** As the actual Ng limitations depend on ambient conditions, the operational limitations are the Δ Ng values. Ng values correspond to the maximum Ng reached in the whole flight domain.
- **** The engine is not physically derated but its performance is limited when installed in the AS 350 B3. Specific limitations have been implemented in the VEMD, allowing the pilot to control the installed Arriel 2D at the same power limitations as when an Arriel 2B1 is installed, for each aircraft rating (MCP, MTOP and MTP).
- ***** Use of HIP (Hover Increased Power, TOP 30 min) is only allowed when enhanced thermal protection is fitted on the AS 350 B3 tail boom (modification OP-4309).

5.3.2 Transmission Torque Limits

On AS 350 B3 Arriel 2B (before modifications AMS 072803 and 072808):

100%

For V < 40 kt (74 km/h):

- Max. transient TQ (10 sec): 104%

- Max. continuous TQ:For V ≥ 40 kt (74 km/h):

- Max. continuous TQ: 84%

On AS 350 B3 Arriel 2B (after modifications AMS 072803 and 072808):

For V < 40 kt (74 km/h):

- Max. transient TQ (10 sec): 104%- Max. continuous TQ: 100%

For $V \ge 40 \text{ kt } (74 \text{ km/h})$:

- Max. continuous TQ: 92.7%

On AS 350 B3 Arriel 2B1:

- Max. continuous TQ: 92.7%

- TKOF TQ range from 0 to 40 kt: 92.7% to 100%

TCDS No.: UK.TC.R.00040

Date: 18 November 2022

AW-DAW-TP-004 Version 1 dated 12 March 2021

- Max. TKOF TQ: 100%- Max. transient TQ (5 sec): 104%

On AS 350 B3 Arriel 2D:

- Max. continuous TQ: 92.7%

- TKOF TQ range from 0 to 40 kt: 92.7% to 100%

- Max. TKOF TQ: 100%- Max. transient TQ (5 sec): 104%

Note: 100% TQ corresponds to: 535 kW at 386 rpm MR speed.

6. Fluids

Refer to approved RFM

7. Fluid Capacities

7.1 Fuel

Fuel tank capacity: 540 litres

Usable fuel: 538.7 litres, post AMS 07 0289

538 litres post AMS OP 4605, or 07.20034

Unusable fuel: 1.3 litres, post AMS 07 0289

2 litres post AMS OP 4605, or 07.20034

7.2 Oil

Engine: 5.2 litres

MGB: 6.5 litres (circuit included)

TGB: 0.33 litre

7.3 Coolant System Capacity

n/a

8. Air Speed Limitiations

8.1 For AS 350 B3 Arriel 2B (before modifications AMS 072803 and 072808), and for AS 350 B3 Arriel 2B1:

VNE power-on:

- 155 KIAS (287 km/h) for PA=0
- at altitude, speed decreases by 3 kt/1 000 ft (18 km/h/1 000 m)
- in cold weather, for -30°C > OAT, subtract 10 kt (19 km/h) from the above VNE.

VNE power-off:

- 125 KIAS (231 km/h) for PA =0
- at altitude, speed decreases by 3 kt/1 000 ft (18 km/h/1 000 m), without VNE being less than 65 KIAS (120 km/h)
- in cold weather, substract 20 kt (37 km/h) from the above VNE for OAT < -20°C, without VNE being less than 65 KIAS (120 km/h).
- 8.2 For AS 350 B3 Arriel 2B (after modifications AMS 072803 and 072808):

VNE power-on:

- 155 KIAS (287 km/h) for PA=0

TCDS No.: UK.TC.R.00040 Issue: 2
Date: 18 November 2022 Page 50 of 74

- at altitude, speed decreases by 3 kt/1 000 ft (18 km/h/1 000 m)
- in cold weather, for -30°C > OAT, subtract 10 kt (19 km/h) from the above VNE.
- In the cross-hatched area in the C of G graph, VNE is limited to 133 KIAS (246 km/h) or the VNE defined above (the lowest value).

VNE power-off:

- 125 KIAS (231 km/h) for PA =0 at altitude, speed decreases by 3 kt/1 000 ft (18 km/h/1 000 m), without VNE being less than 65KIAS (120 km/h)
- in cold weather, substract 20 kt (37 km/h) from the above VNE for OAT < -20°C, without VNE being less than 65 KIAS (120 km/h)

8.3 For AS 350 B3 Arriel 2D:

VNE power-on:

- 155 KIAS (287 km/h) for PA=0
- at altitude, speed decreases by 3 kt/1 000 ft (18 km/h/1 000)
- in cold weather, for -30°C > OAT, subtract 10 kt (19 km/h) from the above VNE.
- In the cross-hatched area in the C of G graph, VNE is limited to 133 KIAS (246 km/h) or the VNE defined above (the lowest value).

VNE power-off:

- 125 KIAS (231 km/h) for PA =0
- at altitude, speed decreases by 3 kt/1 000 ft (18 km/h/1 000 m), without VNE being less than 65 KIAS (120 km/h)
- in cold weather, substract 20 kt (37 km/h) from the above VNE for OAT < -20°C, without VNE being less than 65 KIAS (120 km/h).

Rotor Speed Limitations

9.1 For AS 350 B3 Arriel 2B

Power on:

Maximum 394 rpm Minimum 385 rpm

9.2 For AS 350 B3 Arriel 2B1

Power on:

Maximum 405 rpm Minimum 375 rpm

9.3 For AS 350 B3 Arriel 2D

Power on:

Maximum 405 rpm Minimum 375 rpm

9.4 For all AS 350 B3

Power off:

Maximum 430 rpm (audio warning above 410 rpm) 320 rpm (audio warning below 360 rpm) Minimum

TCDS No.: UK.TC.R.00040 Date: 18 November 2022 AW-DAW-TP-004 Version 1 dated 12 March 2021

10. Maximum Operating Altitude and Temperature

10.1 Altitude

TKOF/LDG: Refer to approved RFM

En route: 23000 ft PA (7010 m), see Note 3)

10.2 Temperature

Refer to approved RFM

11. Operating Limitations

VFR day

VFR night, when the additional equipment required by operational regulations is installed and serviceable. (For more information refer to RFM)

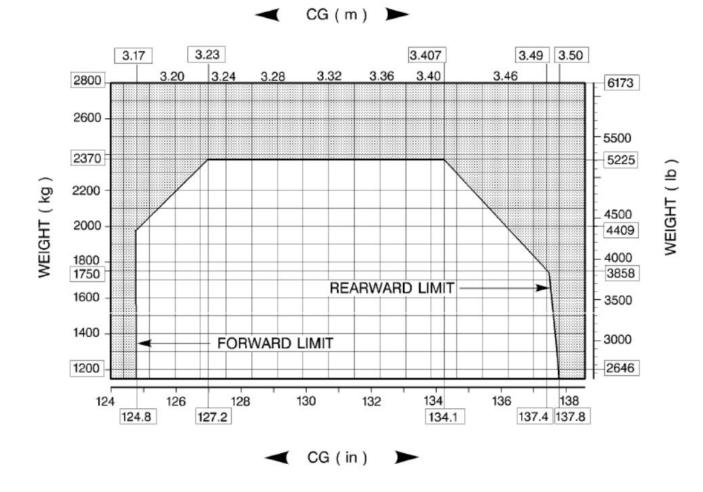
12. Maximum Mass

2250 kg

2370 kg, for aircraft incorporating modification OP 3369

13. Centre of Gravity Range

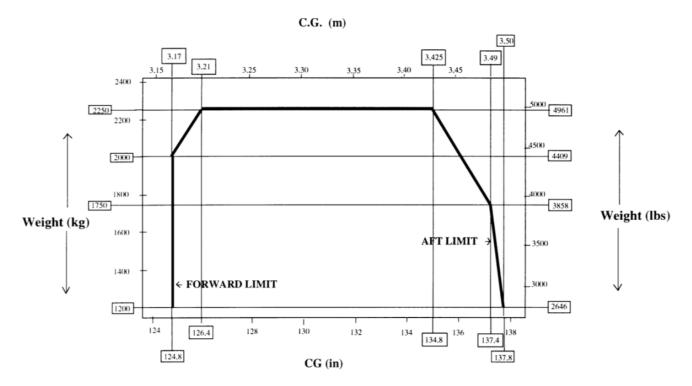
13.1 Longitudinal C.G. limits for AS 350 B3 Arriel 2B1 for aircraft incorporating modification OP-3369



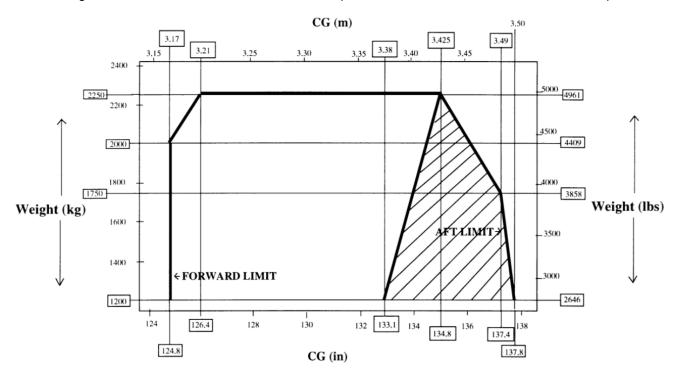
TCDS No.: UK.TC.R.00040 Date: 18 November 2022

Page 52 of 74

13.2 Longitudinal C.G. limits for AS 350 B3 Arriel 2B (before modifications AMS 072803 and 072808), and for AS 350 B3 Arriel 2B1:



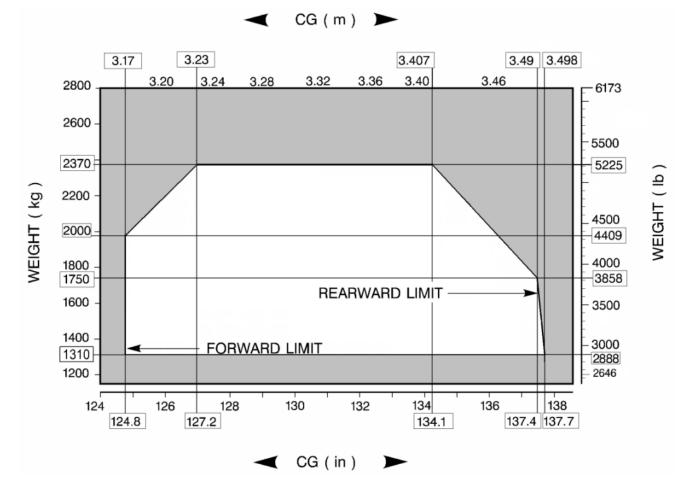
13.3 Longitudinal C.G. limits for AS 350 B3 Arriel 2B (after modifications AMS 072803 and 072808):



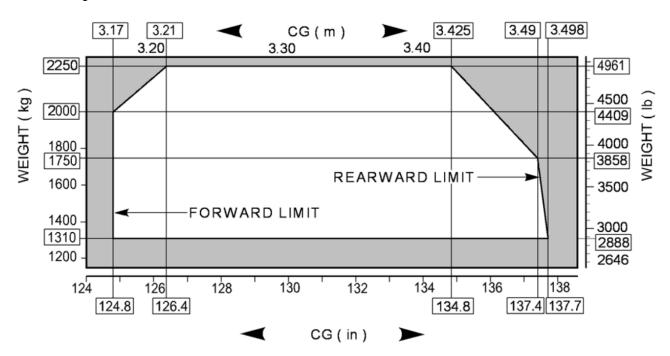
Issue: 2

Copies of this document are not controlled and printed copies only valid on date of print 23/04/2021.

13.4 ongitudinal C.G. limits for AS 350 B3 Arriel 2D a/c incorporating modification OP-3369:



13.5 Longitudinal C.G. limits for AS 350 B3 Arriel 2D:



13.6 Lateral C.G Limits:

L.H. limit: 180 mm up to 2 250 kg, and

80 mm from 2 250 up to 2 370 kg for aircraft incorporating modification OP3369

TCDS No.: UK.TC.R.00040

Date: 18 November 2022

AW-DAW-TP-004 Version 1 dated 12 March 2021

Issue: 2 Page 54 of 74 R.H. limit: 140 mm up to 2 250 kg and

80 mm from 2 250 up to 2 370 kg for aircraft incorporating modification

OP3369

14. Datum

Longitudinal: the datum plane (STA 0) is located at 3400 mm

forward of MRH centre line.

Lateral: aircraft symmetry plane

15. Levelling Means

Transmission deck

16. Minimum Flight Crew

1 pilot (right seat)

17. Maximum Passenger Seating Capacity

5

When the aircraft is fitted with the forward two-place seat optional equipment, the maximum number of passengers is increased to six (pilot not included). This option is to be used in accordance with the corresponding RFMS.

18. Passenger Emergency Exit

2 (two), one on each side of the passenger cabin

19. Maximum Baggage/Cargo Loads

Max. load in:

R.H. side hold: 100 kg L.H. side hold: 120 kg

Rear hold: 80 kg

Forward cabin floor: 150 kg Rear cabin floor: 310 kg

20. Rotor Blade Control Movement

For rigging information refer to Maintenance Manual

21. Auxiliary Power Unit (APU)

n/a

22. Life-limited Parts

The AS 350 Master Servicing Manual Chapter 4 "Airworthiness Limitations", originally approved by DGAC FR and subsequently by EASA (or DGCA-F), contains limitations which are mandatory.

IV. Operating and Service Instructions

1. Flight Manual

AS 350 B3 Arriel 2B Flight Manual, approved by DGAC FR on 24 December 1997 plus rapid revision RR 1A (after modifications AMS 072803 and 072808), or later approved revisions (reference: in English language).

TCDS No.: UK.TC.R.00040 Issue: 2
Date: 18 November 2022 Page 55 of 74

- AS 350 B3 Arriel 2B1 Flight Manual, approved by DGAC FR on 16 July 2004, or later approved revision (reference: in English language).
- AS 350 B3e Flight Manual, in English (for a/c incorporating mod. OP-4305 Arriel 2D engine installation and additional modifications to the tail rotor control system see point 2 in section V. Notes), EASA-approved 17 June 2011, or later approved revisions
- AS 350 B3e Flight Manual, in French (for a/c incorporating mod. OP-4305 Arriel 2D engine installation and additional modifications to the tail rotor control system -see point 2 in section V. Notes), EASA-approved 17 June 2011, or later approved revisions.

2. Maintenance Manual

- AS 350 B3 Master Servicing Manual
- AS 350 Maintenance Manual

Compatibility between optional items of equipment is described:

- from an installation aspect in the:
- "Master Servicing Recommendations",
- from an operational aspect in:
- "Supplements" chapter of the Flight Manual.

3. Structural Repair Manual

AS 350 Repair Manual

4. Weight and Balance Manual

Refer to approved RFM

5. Illustrated Parts Catalogue

AS 350 B3 Illustrated Parts Catalogue

6. Service Letters and Service Bulletins

As published by Aérospatiale, Eurocopter France, Eurocopter or Airbus Helicopters

7. Required Equipment

Refer to EASA-approved Rotorcraft Flight Manual and related supplements for other approved mandatory and optional equipment and Master Minimum Equipment List

V. Notes

1. Manufacturer's eligible serial numbers:

for AS 350 B3: s/n 2968, s/n 3063, and subsequent.

for AS 350 B3: s/n 4201, and subsequent for aircraft incorporating modification OP-3369 (2 370 kg weight extension).

for AS 350 B3: s/n 4767, and subsequent for aircraft incorporating modification OP-4305 (with or without modification OP-3369).

The aircraft, the s/n of which are listed in Airbus Helicopters document:

- L102-001 are manufactured under Helibras license;
- L 102-002 are manufactured under AE-MS license. For AS 350 BB: s/n 2945, and subsequent.

TCDS No.: UK.TC.R.00040 Issue: 2
Date: 18 November 2022 Page 56 of 74

2. The commercial designation is: Ecureuil.

The commercial designation related to particular modifications (MOD):

- OP-4305 (Arriel 2D engine installation), and additionally,
- 07-5601 (Tail rotor control mechanism modification),
- 07-5600 (Tail rotor blade reinforcement),
- 07-8551 (Tail Gear Box control lever modification)

is H125 (previously AS 350 B3e).

- 3. For helicopters fitted with:
 - Arriel 2B engine and Pre-MOD 072810; or,
 - Arriel 2B1 or Arriel 2D engine, and Post-Mod 073368 and Pre-MOD AL-4236;

en route altitude is 20 000 ft (6 096m).

4. Non-proprietary data contained in selected Special Conditions, Equivalent Safety Findings and Requirements elected to comply, that are part of the Certification Basis are published in the 'Explanatory Note No: TCDS EASA.R.008'. The document is not exhaustive.

TCDS No.: UK.TC.R.00040 Issue: 2
Date: 18 November 2022 Page 57 of 74

Section 8 EC 130 B4

- I. General
- 1. Type / Variant or Model

Type EC 130
Variant or Model EC 130 B4

2. Airworthiness Category

Small Rotorcraft

3. Manufacturer

Airbus Helicopters

Aéroport International Marseille Provence

13725 Marignane CEDEX, France

4. Type Certificate Application Date to JAA

23 March 1998

5. State of Design Authority

EASA

(pre EASA: DGAC, France)

6. Type Certificate Date by DGAC FR

14 December 2000

(JAA recommendation date: same)

7. Type Certificate Number

UK.TC.R.00040

(former DGAC FR: 157)

8. Type Certificate Data Sheet Number

UK.TC.R.00040

(former DGAC FR: 157)

(based on JAA data sheet No JAA/27/00/003, Issue 6, dated June

2004)

9. EASA Type Certification Date

28 September 2003,

in accordance with CR (EU) 1702/2003, Article 2, 3., (a),(i), 2nd

bullet, 1st indented bullet

II. Certification Basis

1. Reference Date for determining the applicable requirements

For details about II.3., II.4. and II.6., see Note V.3 For Airworthiness and Environmental Protection:

23 March 1998

for OSD elements:

17 February 2014

TCDS No.: UK.TC.R.00040 Date: 18 November 2022 Issue: 2

Page 58 of 74

2. Airworthiness Requirements

JAR 27, Issue 1, dated 6 September 1993, and Orange Paper Amdt. 27/98/1, effective 16 February 1998. Note: Administrative

requirements (e.g. ANR) may apply.

3. Special Conditions

High intensity radiated field (HIRF) (F-01)

4. Exemptions

- Rear seat bench with regard to JAR 27.562(*) and JAR 27.785(*)

(a),(b),(j) (C-01 and D-01)

- Fuel systems with regard to JAR 27.952 (a),(c),(d),(f),(g) (E-01)

(*): see Note 2

5. Deviations

None

6. Equivalent Safety Findings

- Main gearbox oil filter bypass (E-04)

- Powerplant instrument markings (F-03)

7. Environmental Protection Requirements

7.1 Noise Requirements

See TCDSN UK.TC.R.00040

7.2 Emission Requirements

n/a

8. Operational Suitability Data

See Section 10 below

8.1 Master Minimum Equipment List (MMEL)

JAR-MMEL Amdt.1, dated 1 August 2005

8.2 Flight Crew Data (FCD)

CS-FCD Initial Issue 31 January 2014

III. Technical Characteristic and Operating Limitations

1. Type Design Definition

Document 350A047053

2. Description

Main rotor: three (3) blades

Tail rotor: Fan-in-fan, ten (10) blades

Fuselage: composite and metal-sheet monocoque

Landing gear: skid type

Powerplant: one turbo-shaft engine

Designed as a derivative of model AS 350 B3

TCDS No.: UK.TC.R.00040 Date: 18 November 2022 Issue: 2

Page 59 of 74

3. Equipment

As per compliance with JAR 27 requirements and included in the original Type Design Standard or indicated on the Section 2 - Limitations of the RFM..

4. Dimensions

4.1 Fuselage

Length: 10.68m Width hull: 2.03m

Height: 3.61m

4.2 Main Rotor

Diameter: 10.69m, 3 blades

4.3 Tail Rotor

Diameter: 1.00m, 10 blades

5. Engine

5.1 Model

Safran Helicopter Engines (former: Turbomeca)

1 x Model Arriel 2B1

5.2 Type Certificate

TC/TCDS n°: EASA.E.001 (former DGAC FR n° M19)

5.3 Limitiations

5.3.1 Installed Engine Limitations and Transmission Torque Limits

	Limit TQ on shaft [Nm]	Gas generator NG * [%]	Min. guaranteed PWR [kW]	Temperature T4 **[°C]
Max. transient (5 sec)		102.3 (+1)		865 (10 sec)
Max. TOP (5 min)	reserved	101.1 (0)	reserved	915
MCP		97.1 (-4)	reserved	849

Notes: - * 100% = 52110 rpm

- ** Max. continuous during starting: 750°C

5.3.2 Transmission Torque Limits

Max. transient (5 sec): 104%Max. take-off: 100%Max. continuous: 92.7%

100% TQ corresponds to 536 kW at 6 000 rpm engine speed = 386 rpm MR speed.

6. Fluids

Refer to approved RFM

TCDS No.: UK.TC.R.00040 Issue: 2
Date: 18 November 2022 Page 60 of 74

7. Fluid Capacities

7.1 Fuel

Fuel tank capacity: 540 litres

Usable fuel: 538.7 litres, post AMS 07 0289

538 litres post AMS MC.8020 (retrofit installation

of a crash resistant fuel system)

Unusable fuel: 1.3 litre, post AMS 07 0289

2 litres post AMS MC.8020 (retrofit installation of

a crash resistant fuel system)

7.2 Oil

Engine: 5.2 litres

MGB: 6.5 litres (circuit included)

TGB: 0.33 litre

7.3 Coolant System Capacity

n/a

8. Air Speed Limitiations

V_{NE} power-on:

- 155 KIAS (287 km/h) for PA =0 less 3 kt/1000 ft

V_{NE} power-off:

- 125 KIAS (231 km/h) for PA=0 less 3 kt/1000 ft

9. Rotor Speed Limitations

Power on:

Maximum 405 rpm

Minimum 375 rpm

Power off:

Maximum 430 rpm

(audio warning above 410 rpm)

Minimum 320 rpm (audio warning at 360 rpm)

10. Maximum Operating Altitude and Temperature

10.1 Altitude

TKOF/LDG: Refer to approved RFM

En route: 23000ft PA (7010 m)

10.2 Temperature

Minimum: -20°C or -40°C after modification 076302

Maximum: ISA +35°C limited to +50°C

11. Operating Limitations

- Day VFR

- Night VFR, if modification 07-3664 is installed

TCDS No.: UK.TC.R.00040 Date: 18 November 2022 Issue: 2

Page 61 of 74

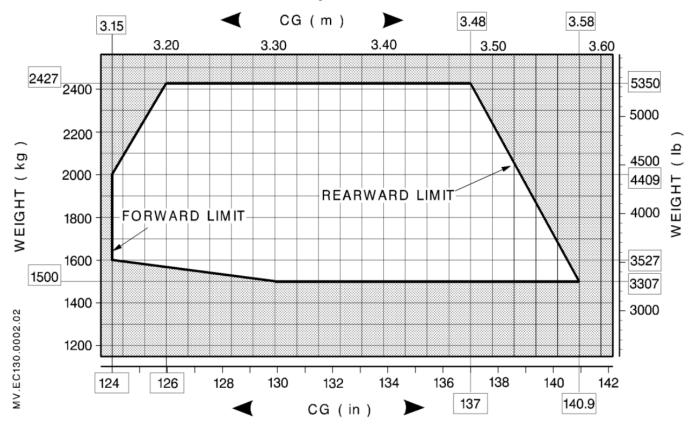
- Aerobatic manoeuvres are prohibited
- Flights under icing and in freezing rain are prohibited
- Flights in falling snow are prohibited except if sand filter is installed (see RFMS 9-14)

12. Maximum Mass

2427kg

13. Centre of Gravity Range

Longitudinal C.G. limits



Lateral C.G. Limits

L.H. limit: 100 mm R.H. limit: 100 mm

14. Datum

Longitudinal: the datum plane (STA 0) is located at 3400 mm

forward of MRH centre line.

Lateral: aircraft symmetry plane

15. Levelling Means

Mechanical floor

16. Minimum Flight Crew

1 pilot (left seat)

17. Maximum Passenger Seating Capacity

- 6 (2 in the front and 4 in the rear)
- 7 (3 in the front and 4 in the rear) after modification OP-3673.

TCDS No.: UK.TC.R.00040 Date: 18 November 2022 AW-DAW-TP-004 Version 1 dated 12 March 2021

Issue: 2

Page 62 of 74

18. Passenger Emergency Exit

2 (two), one on each side of the fuselage

19. Maximum Baggage/Cargo Loads

Loading 300 kg/m² except 145 kg/m² for rear cargo compartment.

Max. load in:

R.H. cargo compartment: 130 kg L.H. cargo compartment: 155 kg Rear cargo compartment: 80 kg Forward cabin floor: 405 kg Rear cabin floor: 495 kg

20. Rotor Blade Control Movement

For rigging information refer to Maintenance Manual

21. Auxiliary Power Unit (APU)

n/a

22. Life-limited Parts

The EC 130 Master Servicing Manual, Chapter 4 "Airworthiness Limitations", originally approved by DGAC FR and subsequently by EASA (or DGCA FR), contains limitations which are mandatory.

IV. Operating and Service Instructions

1. Flight Manual

- EC 130 B4 Flight Manual (in English), approved by DGAC FR on 29 November 2000, or later approved revision.
- EC 130 B4 Flight Manual (in French), approved by DGAC FR on 27 May 2002, or later approved revision.

2. Maintenance Manual

- EC 130 B4 Master Servicing Manual Chapter 04 (Airworthiness Limitations), approved by DGAC FR on 6 December 2000, or later approved revision/edition (in English)
- EC 130 Maintenance Manual

3. Structural Repair Manual

EC 130 B4, T2 Structural Repair Manual

4. Weight and Balance Manual

Refer to approved RFM

5. Illustrated Parts Catalogue

EC 130 B4 Illustrated Parts Catalogue

6. Service Letters and Service Bulletins

As published by Eurocopter or Airbus Helicopters

7. Required Equipment

Refer to EASA-approved

TCDS No.: UK.TC.R.00040 Issue: 2
Date: 18 November 2022 Page 63 of 74

Rotorcraft Flight Manual and related supplements for other approved mandatory and optional equipment and Master Minimum Equipment List

V. Notes

- 1. Manufacturer's eligible serial numbers:
 - For EC 130 B4: s/n 3358, and subsequent.
- 2. OP-3640 is compliant with JAR 27.785 and FAR 27.562, Amdt. 32 (CRD 350ABN0071 issue c), unless further modifications have been performed.
- 3. Non-proprietary data contained in selected Special Conditions, Exemptions and Equivalent Safety Findings that are part of the Certification Basis are published in the 'Explanatory Note No: TCDS EASA.R.008'. The document is not exhaustive.

TCDS No.: UK.TC.R.00040 Issue: 2
Date: 18 November 2022 Page 64 of 74

Section 9 EC 130 T2

- General
- Type / Variant or Model

EC 130 Type Variant or Model EC 130 T2

Airworthiness Category

Small Rotorcraft

Manufacturer

Airbus Helicopters

Aéroport International Marseille Provence

13725 Marignane CEDEX, France

4. Type Certificate Application Date

14 October 2010

5. State of Design Authority

EASA

6. EASA Type Certification Date

25 May 2012

- II. Certification Basis
- Reference Date for determining the applicable requirements

For details about II.3. and II.5., see Note V.3

For Airworthiness and Environmental Protection:

23 March 1998

for OSD elements:

17 February 2014

2. Airworthiness Requirements

2.1

JAR 27 1st issue, dated 6 September 1993, and Orange Paper Amdt. 27/98/1, effective 16 February 1998

2.2 For a/c incorporating MOD. 074581 (new tail boom: structure and flight controls)

As above (2.1) with the following requirements of CS 27 Amdt. 3 of 11 December 2012 as replacement of the same numbered paragraphs of JAR 27 1 st issue, dated 6 September 1993 and Orange Paper Amdt. 27/98/1, effective 16 February 1998:

- for the rear engine compartment: §305, §307, §351 (rear engine cowling), §471, §473-a, §501, §603, §609, §610, §613, §1529;
- for the tailboom: §305, §307, §471, §473 (a), §501,§571 (metallic cone junctions), §573 (composite spacer), §603, §609, §610, §613, §1529 with addition of §351, §1041, §1043, §1045, §1194 for the specific rear transmission fairing including thermal shield area;

TCDS No.: UK.TC.R.00040 Date: 18 November 2022 AW-DAW-TP-004 Version 1 dated 12 March 2021

- for the fenestron structure: §305, §307, §411, §471, §473 (a), §501, §571, §573 (Fenestron one-shot structure), §603, §609, §610, §613, §725 (a), §1529;
- for the cooling aspects of rear transmission: §1041, §1043, §1045.

3. Special Conditions

- High intensity radiated field (F-01 (X2))
- Rotor drive system endurance test for HIP rating (E-02 (X2))
- Rechargeable Lithium battery installations (F-24)
- Lightweight Data Recorder installation (F-25)

4. Deviations

None

5. Equivalent Safety Findings

- Main gearbox oil filter by pass (EC 130 B4 E-04)
- Powerplant instrument markings (G-01 (X2))

6. Environmental Protection Requirements

7.1 Noise Requirements

See TCDSN UK.TC.R.00040

7.2 Emission Requirements

n/a

7. Operational Suitability Data

See Section 10 below

8.1 Master Minimum Equipment List (MMEL)

JAR-MMEL Amdt.1, dated 1 August 2005

8.2 Flight Crew Data (FCD)

CS-FCD Initial Issue 31 January 2014

III. Technical Characteristic and Operating Limitations

1. Type Design Definition

Document 350A047422

2. Description

Main rotor: three (3) blades

Tail rotor: Fan-in-fan, ten (10) blades

Fuselage: composite and metal-sheet monocoque

Landing gear: skid type

Powerplant: one turbo-shaft engine

Designed as a derivative of model EC 130 B4

TCDS No.: UK.TC.R.00040 Date: 18 November 2022 Issue: 2 Page 66 of 74

3. Equipment

As per compliance with EC 130 T2 certification basis and included in the original Type Design Standard or indicated on the section 2 - Limitations of the RFM.

4. Dimensions

4.1 Fuselage

Length: 10.68m

Width hull: 2.03m

Height: 3.61m

4.2 Main Rotor

Diameter: 10.69m, 3 blades

4.3 Tail Rotor

Diameter: 1.00m, 10 blades

5. Engine

5.1 Model

Safran Helicopter Engines (former: Turbomeca)

1 x Model Arriel 2D

5.2 Type Certificate

TC/TCDS n°: EASA.E.001

5.3 Limitiations

5.3.1 Installed Engine Limitations and Transmission Torque Limits

	Limit TQ on shaft [Nm]	Gas generator *** NG ** (Δ Ng) [%]	Min. guaranteed PWR * [kW]	Temperature T45 [°C]
Max. transient (20 sec)		102.8 (+1)		
Max. TOP (5 min)****	054	404.7 (0)	507 F	040
Max. TOP (30 min)****	951	101.7 (0)	597.5	949
MCP	773	97.7 (-4)	485.7	905

Notes: - * ISA, ground level at 386 rpm MR speed.

- ** 100% = 52 110 rpm.

- *** As the actual Ng limitations depend on ambient conditions, the operational limitations are the Δ Ng values. Ng values correspond to the maximum Ng reached in the whole flight domain.
- **** Use of 'TOP (30 min)' power is limited to 30 min. continuous use. Cumulated use per flight of 'TOP (5 min)' and 'TOP (30 min)' powers is limited to 60 min.

5.3.2 Transmission Torque Limits

- Max. transient (5 sec): 104%- Max. take-off: 100%- Max. continuous: 81.3%

TCDS No.: UK.TC.R.00040
Date: 18 November 2022

100% TQ corresponds to 598 kW at 386 rpm MR speed.

6. Fluids

Refer to approved RFM

7. Fluid Capacities

7.1 Fuel

Fuel tank capacity: 540 litres
Usable fuel: 538 litres

7.2 Oil

Refer to approved RFM

7.3 Coolant System Capacity

n/a

8. Air Speed Limitiations

V_{NE} power-on:

- 155 KIAS at MSL less 3 kt/1000 ft

- 136 KIAS at MSL less 3 kt/2000 ft below 12 750 ft PA for

reduced V_{NE} area (refer to RFM)

V_{NE} power-off:

125 KIAS at MSL less 3 kt/1000 ft

9. Rotor Speed Limitations

Power on:

Maximum 405 rpm Minimum 375 rpm

Power off:

Maximum 430 rpm

(audio warning above 410 rpm)

Minimum 320 rpm (audio warning at 360 rpm)

10. Maximum Operating Altitude and Temperature

10.1 Altitude

TKOF/LDG: Refer to approved RFM

En route: 23000ft PA (7010 m)

10.2 Temperature

Minimum: -40°C

Maximum: ISA +35°C limited to +50°C

11. Operating Limitations

- Day VFR

- Night VFR, when additional equipment required by operational

regulations is installed and serviceable

TCDS No.: UK.TC.R.00040
Date: 18 November 2022

Page 68 of 74

- Aerobatic manoeuvres are prohibited
- Flights under icing conditions and in freezing rain are prohibited
- Flights in falling snow are prohibited except if sand filter is installed (see RFMS SUP.14)

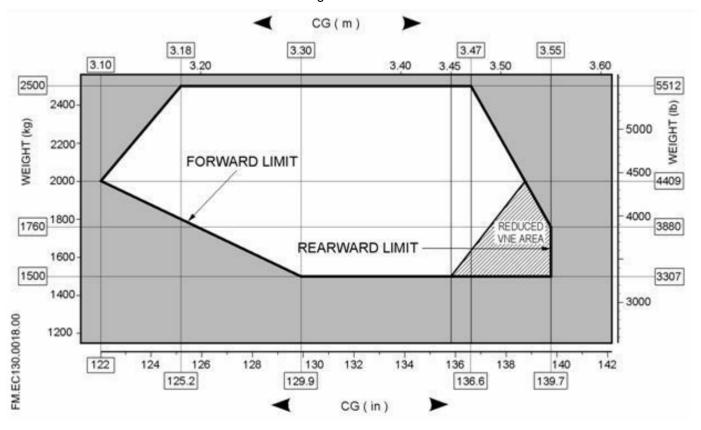
For more information refer to Flight Manual

12. Maximum Mass

2500kg

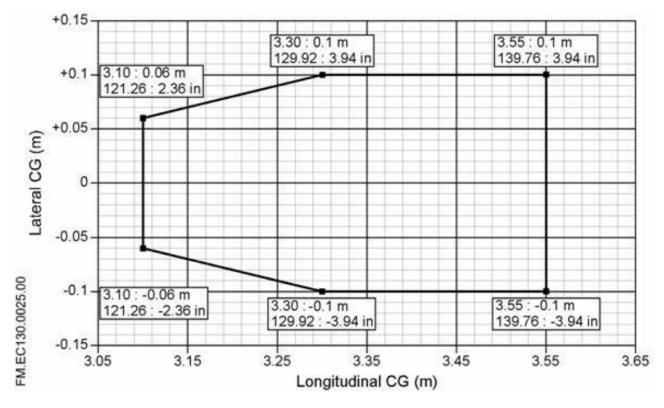
13. Centre of Gravity Range

Longitudinal C.G. limits



Lateral C.G. Limits

TCDS No.: UK.TC.R.00040 Date: 18 November 2022



14. Datum

Longitudinal: the datum plane (STA 0) is located at 3400 mm

forward of MRH centre line.

Lateral: aircraft symmetry plane

15. Levelling Means

Mechanical floor

16. Minimum Flight Crew

1 pilot (left seat)

17. Maximum Passenger Seating Capacity

- 6 (2 in the front and 4 in the rear)
- 7 (3 in the front and 4 in the rear) if modification OP3673 or OP-3888 is installed.

18. Passenger Emergency Exit

2 (two), one on each side of the fuselage

19. Maximum Baggage/Cargo Loads

Loading 300 kg/m² except 145 kg/m² for rear cargo compartment.

Max. load in:

R.H. cargo compartment: 130 kg L.H. cargo compartment: 155 kg Rear cargo compartment: 80 kg Forward cabin floor: 405 kg Rear cabin floor: 495 kg

TCDS No.: UK.TC.R.00040 Date: 18 November 2022

20. Rotor Blade Control Movement

For rigging information refer to Maintenance Manual

21. Auxiliary Power Unit (APU)

n/a

22. Life-limited Parts

The EC 130 Master Servicing Manual, Chapter 4 "Airworthiness Limitations", originally approved by DGAC FR and subsequently by EASA (or DGCA-F), contains limitations which are mandatory.

IV. Operating and Service Instructions

1. Flight Manual

EC 130 T2 Flight Manual (in English), EASA-approved on 25 May 2012, or later approved revision.

2. Maintenance Manual

- EC 130 Master Servicing Manual – Chapter 04 (Airworthiness Limitations Section), EASA-approved on 25 June 2012, or later approved revision/edition (in English).

- EC 130 Maintenance Manual

3. Structural Repair Manual

EC 130 B4, T2 Structural Repair Manual

4. Weight and Balance Manual

Refer to approved RFM

5. Illustrated Parts Catalogue

EC 130 T2 Illustrated Parts Catalogue

6. Service Letters and Service Bulletins

As published by Eurocopter or Airbus Helicopters

7. Required Equipment

Refer to EASA-approved Rotorcraft Flight Manual and related supplements for other approved mandatory and optional equipment and Master Minimum Equipment List

V. Notes

1. Manufacturer's eligible serial numbers:

For EC 130 T2: s/n 7355, and subsequent.

2. The commercial designation is: H130

 Non-proprietary data contained in selected Special Conditions and Equivalent Safety Findings that are part of the Certification Basis are published in the 'Explanatory Note No: TCDS EASA.R.008'. The document is not exhaustive.

TCDS No.: UK.TC.R.00040 Date: 18 November 2022 Issue: 2

Date: 18 November 2022

AW-DAW-TP-004 Version 1 dated 12 March 2021

Copies of this document are not controlled and printed copies only valid on date of print 23/04/2021.

Section 10 OPERATIONAL SUITABILITY DATA (OSD)

The OSD elements listed below are approved by the European Union Aviation Safety Agency as per Commission Regulation (EU) 748/2012, as amended by Commission Regulation (EU) No 69/2014.

OSD Elements

1. MMEL

For all models:

MMEL AS 350 and EC 130, Normal Revision 4, Issue 2, Date code 12-06, dated 27 September 2015, or later approved revisions

2. Flight Crew Data

For all models:

EASA Operational Suitability Data (OSD) Flight Crew Data (FCD) ECUREUIL/SINGLE ENGINE FAMILY AS350B/D/B1/B2/BA/BB/B3 and EC130B4/T2, NR2, data code 19-50, or later approved revisions.

TCDS No.: UK.TC.R.00040 Issue: 2
Date: 18 November 2022 Page 72 of 74

Section 11 Administration

I. Acronyms and Abbreviations

Acronym / Abbreviation	Definition
ALS	Airworthiness Limitations Section
Amdt.	Amendment
B.L.	Butt Line
C.G.	Centre of Gravity
CAA	Civil Aviation Authority
CR	(European) Commission Regulation
CS	Certification Specification
DGAC FR	Direction Générale de l'Aviation Civile (France)
EASA	European Union Aviation Safety Agency
HIRF	High Intensity Radiated Field
IAS	Indicated Air Speed
JAA	Joint Aviation Authorities
JAR	Joint Aviation Requirements
kg	Kilogram
L.H.	Left-hand
LDG	Landing
Max	Maximum
MCP	Maximum Continuous Power
min	Minute
Min.	Minimum
MMEL	Master Minimum Equipment List
MOD	Modification
MR	Main Rotor
MRH	Main Rotor Hub
MSL	Mean Sea Level
MSM	Maintenance Servicing Manual
MTOP	Maximum Take-off Power
MTP	Maximum Transient Power
NG	Gas Generator
OSD	Operational Suitability Data
PA	Pressure Altitude
PWR	Power
R.H.	Right-hand
RFM	Rotorcraft Flight Manual
RFMS	Rotorcraft Flight Manual Supplement
RPM	Revolutions per minute

Acronym / Abbreviation	Definition
s/n	Serial Number
sec	Seconds
STA	Station
TC	Type Certificate
TCDS	Type Certificate Data Sheet
TCDSN	Type Certificate Data Sheet for Noise
TCH	Type Certificate Holder
TKOF	Take-Off
TO	Take-Off
TOP	Take-Off Power
TQ	Torque
VFR	Visual Flight Rules
V _{NE}	Never Exceed Speed

TCDS No.: UK.TC.R.00040 Date: 18 November 2022

II. Type Certificate Holder Record

TCH Record	Period
Airbus Helicopters	Present. No changes.
Aéroport International Marseille Provence	
13725 Marignane CEDEX, France	

III. Amendment Record

TCDS Issue No.	TCDS Issue Date	Changes	TC Issue and Date
1	14 Jul 2022	This certificate supersedes EASA.R.008. All technical data taken from EASA.R.008 Issue 16.	Issue 1 14 Jul 2022
2	18 Nov 2022	Correction to Section 7 5.3.1 tables MCP/Limit TQ	
3	06 Apr 2023	Correction to Section 9, 2.2 and 3	